#### IJFANS INTERNATIONAL JOURNAL OF FOOD AND NUTRITIONAL SCIENCES ISSN PRINT 2319 1775 Online 2320 7876 Research Paper © 2012 IJFANS. All Rights Reserved, Journal Volume 11, 155 04, 2022

# MACHINE LEARNING TECHNIQUES FOR PREDICTION FAILURE PATTERNS IN MECHANICAL SYSTEMS

#### Sunny Arora, Vishal Kumar

Guru Kashi University, Talwandi Sabo

### Abstract

Most fault tolerance approaches now in use concentrate more focus on creating clones of a virtual machine to take its place in the event of a failure than they do on anticipating the failure in advance. A number of the methods that are currently in use prioritize migration above recovery in the event that a virtual machine (VM) fails. This is because of limitations on resources and issues with server availability. Single-objective algorithms include migration prediction, fault tolerance, and just expecting to fail. Fault tolerance is another illustration. The goal of this research is to ascertain the best course of action for switching from a poorly performing system to one that functions effectively. Being able to anticipate a virtual machine's failure in advance is crucial because of things like wasted energy, money, and resources. There has been a problem with virtual machines, or VMs, reliability since the early days of cloud computing. Preemptive actions are a crucial part of a fault tolerance system and are required to ensure that services will continue. This means that improving and stressing the proactive failure prediction of virtual machines is essential. Reductions in downtime and increased scalability are the main drivers behind this. A method was applied to safely move the resources from one virtual machine (VM) to another VM that were expected to fail. The migration took less time to finish when the compression technique was used, but resource consumption went up. To improve asset advancement in distributed computing, this article presents man-made consciousness that makes compelling shortcoming forecast strategies conceivable.

**Keywords:** fault tolerance, virtual machines, migration, failure prediction, resource optimization.

# 1. INTRODUCTION

Every business now has to be able to react to change at any moment in an industrial environment where competition is escalating [1]. With the introduction of Industry 4.0, the world is now revaluating its manufacturing. This industry shift, often known as "factories of the future," "cyber factories," "connected factories," or "Industry 4.0," suggests a revolution in the way that manufacturing is done. It is built on new technology and innovations and is typified by the blending of the internet and factories. Indeed, the latter necessitates that businesses adopt a continuous improvement philosophy and be more responsive in order to deliver high-quality products to clients within competitive timeframes and complete cost management [2]. Tools and workstations are continuously connecting over virtual networks and the internet at every point in the production and supply chains. Products, systems, and machines communicate with one another and the outside environment through information exchange [3]. Manufacturers who choose to use production optimization aim to create goods



#### IJFANS INTERNATIONAL JOURNAL OF FOOD AND NUTRITIONAL SCIENCES ISSN PRINT 2319 1775 Online 2320 7876 Research Paper © 2012 IJFANS. All Rights Reserved, Journal Volume 11, Jss 04, 2022

more quickly, more affordably, more ecologically. But today's production halts brought on by equipment malfunctions are more expensive, both financially and in terms of time. Incorrect alarms from the sensors' indications may be the source of these stops [4]. In this manner, it is crucial for utilize an observing framework that can conjecture the machines' life expectancy and, thusly, how much time until they separate. Certain businesses put a high worth on specific bits of gear, similar to the TA-48 multi-stage blower plant, which encounters modestly successive breakdowns and has a high effect of hardware free time on the creation line [5] [6] [7]. Accordingly, the business endures misfortunes when this gear isn't working. Disappointment expectation, then, at that point, offers various advantages for upkeep groups' prior planning [8] [9]. Also, the order of the disappointment type assists the support with staffing during machine fixes by permitting them to investigate the foundation of the issue [10][11].

# 2. LITERATURE REVIEW

To evaluate the robustness of the framework with noise-polluted data, **de Moraes, E. A. B., Salehi, H., &Zayernouri, M. (2021) [12]** conducted an uncertainty analysis by superimposing random noise to the time-series data. The suggested framework may forecast failure with a reasonable degree of accuracy even when there is a lot of noise present, according to the results. The results show that the supervised machine learning framework performs well and that machine learning and artificial intelligence may be applied to a real-world engineering problem—specifically, data-driven failure prediction in brittle materials.

A machine learning technique's predictive capabilities are investigated by (**Chigurupati**, **Thibaux**, **and Lassar**, **2016**) **[13]** in an effort to enhance our capacity to forecast individual component times till failure ahead of actual failure. When failure is anticipated, it is possible to address an issue before it manifests itself. We will demonstrate that the machine learning method for estimating individual component durations till failure presented in this research is far more accurate than the conventional MTBF method. The developed algorithm was able to track the condition of 14 hardware samples and alert us to an imminent failure far in advance of the actual failure, giving us enough time to address the issue before the real failure happened.

High-constancy recreations of these materials are computationally costly and muddled. In view of the microstructures of the composites, the proposed profound learning structure predicts the break design and the post-disappointment full-field pressure conveyance in two-layered portrayals of the materials. Two stacked completely convolutional networks, Generator 1 and Generator 2, which were prepared sequentially, are important for the profound learning design. To ascertain the full-field post-disappointment stress dissemination, Generator 1 must initially figure out how to decipher the microstructural math. Then, Generator 2 acquires the capacity to change over Generator 1's result into the disappointment design (**Sepasdar, R., Karpatne, A., &Shakiba, 2022**) [14]. The recommended system's exhibition is improved and the approval cycle is made more straightforward by the utilization of a material science informed misfortune capability. The picked material of interest is a unidirectional polymer composite built up with carbon fiber. To give an adequately enormous informational collection for preparing and



# IJFANS INTERNATIONAL JOURNAL OF FOOD AND NUTRITIONAL SCIENCES ISSN PRINT 2319 1775 Online 2320 7876 Research Paper © 2012 IJFANS. All Rights Reserved, Journal Volume 11, Jss 04, 2022

testing the profound learning structure, 4500 microstructural portrayals are artificially created and mimicked utilizing a viable limited component engineering. It is shown the way that the recommended profound learning strategy can foresee, with an amazing 90% precision, the composites' disappointment example and post-disappointment full-field pressure conveyance — two of the most troublesome peculiarities to mimic in computational strong mechanics.

Creep harm can be brought about by a subcritical weight on a scattered material. In this occurrence, the jerk rate shows three transient systems: a decelerating starting system, a consistent state system, and a rising phase of creep that in the long run brings about horrendous breakdown. The transient advancement of the drag rate has much of the time been used to gauge leftover life expectancy till horrendous breakdown in view of the factual consistencies in the killjoy rate. Be that as it may, these endeavors were not extremely effective in scattered examples. Nonetheless, it is obvious that the harm turns out to be all the more spatially related as the disappointment draws near, and the spatiotemporal examples of acoustic discharge, which work as an intermediary for harm collection movement, are most likely going to mirror these connections. Nonetheless, it is hard to find the previously mentioned connections and, subsequently, the prior signs of disappointment due to the huge dimensionality of the information and the intricacy of the connections. Here, we foresee how much time tests of scattered materials have left prior to bombing utilizing directed AI. The fleeting sign provided by a mesoscaleelastoplastic model for the development of creep harm in disarranged solids is utilized as contribution by the AI technique. Investigating the closeness to disappointment from the time series of the sheared examples' acoustic outflows is ideal for AI strategies (Biswas, S., Zaiser, M., and Fernandez Castellanos, 2020) [15]. We exhibit that for higher turmoil, materials are considerably more unsurprising, however for greater framework sizes, and they are altogether less unsurprising. The study find that AI conjectures beat elective forecast methods proposed in the writing in the extraordinary greater part of occurrences.

#### 3. METHODOLOGY

The model that is offered suggests that it is possible to predict a task's failure with scientific approaches. Data flows and task dependencies are used to illustrate processes or computations for the sake of these scientific applications. When leveraging Cloud resources, the impact of failure on different scientific workflow operations may be reduced by employing state-of-theart failure prediction machine learning algorithms to analyze data proactively. Real-time data analysis is used to achieve this. Task disappointments during the planning of the logical work process can be credited to various things, like utilizing assets exorbitantly or deficiently, surpassing the edge for execution time or cost, introducing fundamental libraries mistakenly, running out of memory or plate space, and other comparative events. The key focus of the suggested paradigm for this research is the failure of tasks (of the CPU, RAM, disk storage, and network bandwidth) as a result of resource overutilization. The goal of the approach described here is to develop a model that can track data related to scientific operations in realtime and identify issues at work. The suggested approach analyzes a large number of processes that have been stored in cloud repositories in order to spot any problems with the process before they happen. The suggested model is based on experimental results and employs the machine learning strategy that has shown to be the most effective in failure prediction.



There are three main phases in the fault prediction technique: PCA is used to identify features from the input dataset, Naive Bayes, Random Forest, and linear regression are used to classify the data, and failure prediction is the last step.

One method among a few that might be utilized to foresee a reliant variable in view of a few free factors is consistent relapse. The courses with the most noteworthy gamble of fizzling were distinguished utilizing a multivariate asset utilization model. This model thought about a lot of various traits. Either the forward choice strategy or the retrogressive disposal procedure might be utilized to figure out which set of autonomous factors makes up the most helpful set.

Huge number of unmistakable trees can be created by utilizing the Arbitrary Woodland technique. This approach joins the advantages of the irregular determination process with the stowing strategy. While sacking techniques have been utilized to consistently separate examples from different datasets with uniform likelihood disseminations, irregular component choice ganders at every hub to track down the best parted across an irregular subset of the elements. The Irregular Backwoods considers the degree to which each tree has been influenced by the info vector while sorting another item. In light of the info vector's grouping, each tree in the timberland makes a choice; eventually, the backwoods picks the order that got the most votes from different trees in the woods.

When using Bayesian techniques for data categorization, one statistical formula that is utilized is the Bayes theorem. It is expected that both the numerical and categorical data fit into a probabilistic model. This classification approach is incredibly time-efficient in comparison to others. It accomplishes this by creating a classification model by combining a variety of different classification algorithms with industry best practices and standard operating procedures. A common belief is that every individual possesses every trait that the system shares. These widely used categorization techniques are a typical type of tool that is unaffected by the presence of difficult data features like huge size and complexity. However, compared to traditional models, real-time data models place more emphasis on the issue of missing values. In sensor networks, the Nave Bayes classifier is used to accurately forecast the timing of event outcomes.

# 4. RESULT ANALYSIS

Among the various cases of logical interaction applications that are evaluated and saved as a component of the proposed procedure are the Laser Interferometer Gravitational-Wave Observatory (LIGO) Inspiral and the sRNA Identification Protocol employing High-throughput Technology (SIPHT). By differentiating the edge values for computer processor, transmission capacity, arbitrary access memory, and plate use, the qualities of asset usage were evaluated. The edge values were laid out by inspecting the verifiable information of occupations that flopped because of abuse of virtual machines (VMs). The system would be thought of as fruitful on the off chance that the use boundary's worth was not exactly the greatest edge esteem, yet at the same flopping in any case. Then, an AI method with the least conceivable RMSE, MAPE, and complete precision mistakes was utilized to fabricate the disappointment forecast model. Application failure patterns in scientific workflows have been



### IJFANS INTERNATIONAL JOURNAL OF FOOD AND NUTRITIONAL SCIENCES ISSN PRINT 2319 1775 Online 2320 7876 Research Paper © 2012 IJFANS. All Rights Reserved, Journal Volume 11, Jss 04, 2022

examined, optimized, and improved using Workflow Sim 1.0. With the help of CloudSim, this has been completed. The schedulers in this example are connected in a chain, both static and dynamic. XML schema was used to construct apps for scientific processes, and workflow engines were used to evaluate the output of these workflows. Fault tolerance and clustering are also incorporated in addition to it. CloudSim and Workflow Sim have been used to study and record workflow applications in the scientific community.

Weka might be utilized to play out an assortment of calculation types, for example, information extraction and expectation based result based calculations, which were both utilized in the ongoing examination. For a few particular activities, the presentation measurements and expected task disappointments have been recorded. The limit upsides of central processor use, data transfer capacity use, arbitrary access memory usage, and circle use were utilized to inspect asset utilization estimations. By analyzing past assignment disappointments that were connected to high VM utilization, the edge esteem is laid out. The situation with task disappointment will be relegated in the event that the worth of a boundary surpasses a specific edge; on the off chance that not, the situation with No Disappointment will be doled out.

Task ID, VM ID, Server farm ID, computer processor Usage, Transmission capacity Use, Slam Use, Plate Use, Undertaking Size, and Status are the nine properties of the info informational collection.

Three criteria are used in this study to examine and compare the performance of several distinct algorithms: accuracy, sensitivity, RMSE, and specificity. Results are displayed in Table 1 &2.

$$Accuracy = \frac{TP + TN}{TP + TN + FP + FN},$$
  
Sensitivity =  $\frac{TP}{TP + FN},$  (1)  
Specificity =  $\frac{TN}{TN + FP},$ 

where TP addresses genuine positive, TN addresses genuine negative, FP addresses misleading positive, and FN addresses bogus negative.

	Accuracy%
Naïve Bayes	100
Random Forest	90
Linear Regression	65

Table 1: Cloud task failure	prediction	classifier a	accuracy comparison.
Tuble If Cloud tuble fundie	prediction	clubbiller	accuracy comparison



# IJFANS INTERNATIONAL JOURNAL OF FOOD AND NUTRITIONAL SCIENCES

ISSN PRINT 2319 1775 Online 2320 7876 Research Paper © 2012 IJFANS. All Rights Reserved, Journal Volume 11, Iss 04, 2022

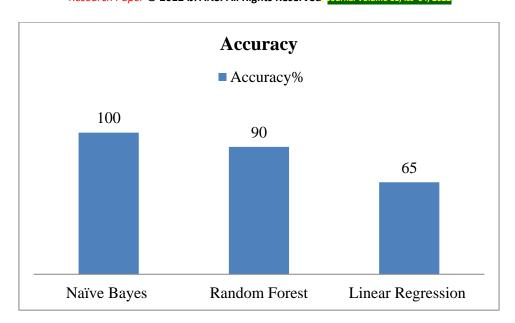
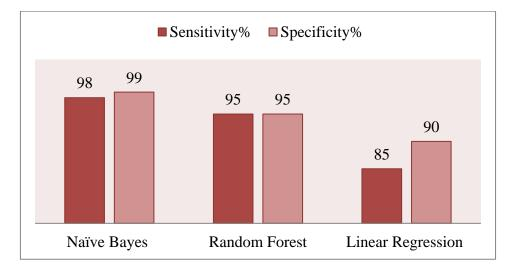
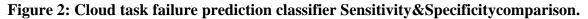


Figure 1: Cloud task failure prediction classifier accuracy comparison.

Table 1 shows the comparison of classifier accuracy for cloud task failure prediction. Naïve Bayes achieved the highest accuracy of 100%, indicating its strong performance in predicting cloud task failures. Random Forest followed with an accuracy of 90%, while Linear Regression had the lowest accuracy of 65%.

	Sensitivity%	Specificity%
Naïve Bayes	98	99
Random Forest	95	95
Linear Regression	85	90







### IJFANS INTERNATIONAL JOURNAL OF FOOD AND NUTRITIONAL SCIENCES ISSN PRINT 2319 1775 Online 2320 7876 Research Paper © 2012 IJFANS. All Rights Reserved, Journal Volume 11, 155 04, 2022

Table 2 presents the examination of classifier Responsiveness and Explicitness for cloud task disappointment expectation. Responsiveness estimates the extent of genuine up-sides that are accurately distinguished, while Explicitness estimates the extent of real negatives that are accurately recognized. Naïve Bayes demonstrated high Sensitivity (98%) and Specificity (99%), indicating its ability to accurately predict both positive and negative outcomes. Random Forest showed slightly lower Sensitivity (95%) and Specificity (95%), while Linear Regression had the lowest Sensitivity (85%) and Specificity (90%) among the three classifiers.

# 5. CONCLUSION

The majority of fault tolerance approaches now in use concentrate more focus on creating clones of virtual machines to take its place in the event of a failure than they do on foreseeing the failure in advance. A number of the methods that are currently in use prioritize migration above recovery in the event that a virtual machine (VM) fails. This is because of limitations on resources and issues with server availability. Single-objective algorithms include migration prediction, fault tolerance, and just expecting to fail. Fault tolerance is another illustration. The goal of this research is to ascertain the best course of action for switching from a poorly performing system to one that functions effectively. Being able to anticipate a virtual machine's failure in advance is crucial because of things like wasted energy, money, and resources. There has been a problem with virtual machines, or VMs, reliability since the early days of cloud computing. Pre-emptive actions are a crucial part of a fault tolerance system and are required to ensure that services will continue. This means that improving and stressing the proactive failure prediction of virtual machines is essential. The main drivers behind this are improved scalability and shorter downtime intervals. A method was applied to safely move the resources from one virtual machine (VM) to another VM that were expected to fail. The migration took less time to finish and more resources were used when the compression technique was applied. This article describes how artificial intelligence enables cloud computing's efficient defect prediction algorithms to enhance resource optimization.

# REFERENCES

[1] X. Bampoula, G. Siaterlis, N. Nikolakis, and K. Alexopoulos, "A deep learning model for predictive maintenance in cyber-physical production systems

[2] M. Syafrudin, G. Alfian, N. L. Fitriyani, and J. Rhee, "Performance Analysis of IoT-Based Sensor, Big Data Processing, and Machine Learning Model for Real-Time Monitoring System in Automotive Manufacturing," Sensors, vol. 18, no. 9, 2018.

[3] D. N. Avendano, D. Caljouw, D. Deschrijver, and S. Van Hoecke, "Anomaly detection and event mining in cold forming manufacturing processes," Int J Adv Manuf Technol, pp. 1–16, 2021

[4] Y. Zhang, X. Beudaert, J. Argandoña, S. Ratchev, and J. Munoa, "A CPPS based on GBDT for predicting failure events in milling," Int J Adv Manuf Technol, vol. 111, no. 1, pp. 341–357, 2020.



### IJFANS INTERNATIONAL JOURNAL OF FOOD AND NUTRITIONAL SCIENCES ISSN PRINT 2319 1775 Online 2320 7876 Research Paper © 2012 IJFANS. All Rights Reserved, Journal Volume 11, 155 04, 2022

[5] B. Chen, Y. Liu, C. Zhang, and Z. Wang, "Time Series Data for Equipment Reliability Analysis With Deep Learning," IEEE Access, vol. 8, pp.

[6] K. S. Kiangala and Z. Wang, "An effective predictive maintenance framework for conveyor motors using dual time-series imaging and convolutional neural network in an industry 4.0 environment,"

[7] C. Liu, D. Tang, H. Zhu, and Q. Nie, "A novel predictive maintenance method based on deep adversarial learning in the intelligent manufacturing system," IEEE Access, vol. 9, pp. 49557–49575, 2021 Available: <u>https://doi.org/10.1109/ACCESS.2021.3069256</u>

[8] T. Tran and J. Lundgren, "Drill fault diagnosis based on the scalogram and mel spectrogram of sound signals using artificial intelligence," IEEE Access, vol. 8, pp. 203655–203666, 2020.Available: <u>https://doi.org/10.1109/ACCESS.2020.3036769</u>

[9] Y. Xu, Y. Sun, X. Liu, and Y. Zheng, "A Digital-Twin-Assisted Fault Diagnosis Using Deep Transfer Learning," IEEE Access, vol. 7, pp. 19990–19999, 2019

[10] M. Kontaki, A. Gounaris, A. N. Papadopoulos, K. Tsichlas, and Y. Manolopoulos, "Efficient and flexible algorithms for monitoring distance-based outliers over data streams," Inf Syst, vol. 55, pp. 37–53, 2016. Available: <u>https://doi.org/10.1016/j.is.2015.07.006</u>

[11] D. D. Luxton, "Artificial Intelligence in Behavioral and Mental Health Care," Technical Report, 2015.

[12] T. M. Mitchell, "The Discipline of Machine Learning," Technical Report, 2006.

[13] S. Chigurupati, M. Thibaux, and O. Lassar, "Predicting remaining useful life of individual components using machine learning," [Source needed], 2016.

[14] R. Sepasdar, A. Karpatne, and K. Shakiba, "Deep learning for fatigue crack growth and post-failure full-field stress transfer in multi-layer composites," [Source needed], 2022.

[15] S. Biswas, M. Zaiser, and A. Fernandez-Castellanos, "Remaining useful life prediction of heterogeneous materials using supervised learning with spatiotemporal features from acoustic emission data,"

