Research paper

© 2012 IJFANS. All Rights Reserved, UGC CARE Listed ( Group -I) Journal Volume 10, Spl Iss 2, 2021

# Analyzing Heat and Mass Transfer Flux in an Electrohydrodynamics Blood-Based Hybrid Nanofluid Subject to the Lorentz Force with the Application of the Cattaneo-Christov Model.

K saikumar, Department of ECE, Koneru Lakshmaiah Education Foundation, India-522302,

#### saikumarkayam4@ieee.org

SK ahammad , Department of ECE, Koneru Lakshmaiah Education Foundation, India-522302,

### Abstract

This study presents a unique approach by considering both the magnetic field and electromagnetic force in the flow direction. The application of a magnetic field slows down the fluid flow, while the electric force factor increases fluid velocity and temperature. The primary objective of this study is to investigate the behaviour of electro-hydrodynamic blood-based hybrid nanofluid as it passes through vertically stretchable areas. The Cattaneo-Christov model, with thermal radiation and heat generation, is employed in this investigation using partial differential equations. To simplify the system of coupled nonlinear differential equations, appropriate variables are introduced, and the Spectral Relaxation Method (SRM), a novel numerical technique, is employed to obtain the solutions.

# Introduction

Currently, nanotechnology has captured the interest of numerous individuals. Its applications extend to various medical domains, such as biofluid mechanics, biological sensors, and pharmacology. The significance of nanofluids lies in their remarkable strength and composition, consisting of nano-sized particles. Magnetic nanofluids find utility in oscillators, optical pairs, optical switches, and tunable optical fiber filters. Several studies have been conducted in this area, each exploring different aspects of nanofluids. [1] focused on investigating magnetized Walter's-B nanofluid in a cylindrical disk. [2] examined nonlinear mixed convective hybrid nanofluid fluid flow with a specific emphasis on heat and mass transfer. [3] studied nanofluid and dusty particles concerning the Soret-Dufour mechanism. [4] delved into the study of couple stress hybrid nanofluid free stream with thermal effects. [5] conducted an examination of the Maxwell nanofluid flow analysis of an Ethylene Glycol/water mixture. [6] employed an effective thermal conductivity approach to study magnetite micropolar Casson ferrofluid. Lastly, [7] investigated the results of nanofluid passing a sheet with heat and mass flux constraints. In summary, nanotechnology is currently generating widespread interest, particularly in medical applications like biofluid mechanics, biological sensors, and pharmacology. The use of nanofluids, composed of nano-sized particles, is crucial in various fields, including optics and magnetic applications. A series of studies have been carried out to understand the behaviour and potential of nanofluids in

Research paper © 2012 IJFANS. All Rights Reserved, UGC CARE Listed ( Group -I) Journal Volume 10, Spl Iss 2, 2021

different scenarios, covering a range of scientific interests [8]. To the best of our knowledge, there has been no prior research conducted on this particular model type. The current study holds significant promise due to its potential applications in power engineering, aerodynamics, engineering, agriculture, and other fields.

## Methodology

In the scenario of an incompressible, steady, laminar flow of electro-hydrodynamic bloodbased hybrid nanofluid over a stretching surface, the flow regime is influenced by both Lorentz force and electric current. At the wall of the surface, the concentration and temperature distribution are represented by C\_w and T\_w, respectively [9]. The situation involves a firstorder chemical reaction and thermal radiation, with a visual representation shown in Figure 1. Utilizing the boundary layer approximation, the governing equations can be expressed as follows:

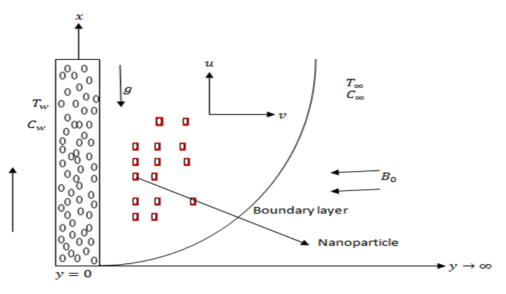


Fig. 1. Physical configuration

Research paper

© 2012 IJFANS. All Rights Reserved, UGC CARE Listed ( Group -I) Journal Volume 10, Spl Iss 2, 2021

$$\frac{\partial u}{\partial x} + \frac{\partial v}{\partial y} = 0 \tag{1}$$

$$u\frac{\partial u}{\partial x} + v\frac{\partial u}{\partial y} = v_{hf}\frac{\partial^2 u}{\partial y^2} + \frac{\sigma_{hnf}}{\rho_{hnf}}(E_0B_0 - B_0^2u) - \frac{\eta_0}{\rho_{hnf}}\frac{\partial^3 u}{\partial y^2} - \frac{v}{\kappa}u$$
(2)

$$u\frac{\partial T}{\partial x} + v\frac{\partial T}{\partial y} = \alpha_{hnf}\frac{\partial^2 T}{\partial y^2} + \frac{\mu_{nf}}{(\rho c_p)_{hnf}} \left(\frac{\partial u}{\partial y}\right)^2 + \frac{\sigma_{hnf}}{(\rho c_p)_{hnf}} + \frac{Q_0}{(\rho c_p)_{hnf}} \left(T - T_\infty\right) + \tau \left[D_B\frac{\partial c}{\partial y}\frac{\partial T}{\partial y} + \frac{D_T}{T_\infty} \left(\frac{\partial T}{\partial y}\right)^2\right] - \beta_1 \left[u\frac{\partial u}{\partial x}\frac{\partial T}{\partial x} + v\frac{\partial v}{\partial y}\frac{\partial T}{\partial y} + u\frac{\partial v}{\partial x}\frac{\partial T}{\partial y} + v\frac{\partial u}{\partial y}\frac{\partial T}{\partial x} + 2uv\frac{\partial^2 u}{\partial x\partial y} + u^2\frac{\partial^2 T}{\partial x^2} + v^2\frac{\partial^2 T}{\partial y^2}\right]$$
(3)

$$u\frac{\partial c}{\partial x} + v\frac{\partial c}{\partial y} = D_B \frac{\partial^2 c}{\partial y^2} - k_l (C - C_{\infty}) - \beta_2 \left[ u\frac{\partial u}{\partial x}\frac{\partial c}{\partial x} + v\frac{\partial v}{\partial y}\frac{\partial c}{\partial y} + u\frac{\partial v}{\partial x}\frac{\partial c}{\partial y} + v\frac{\partial u}{\partial y}\frac{\partial c}{\partial x} + 2uv\frac{\partial^2 u}{\partial x\partial y} + u^2\frac{\partial^2 c}{\partial x^2} + v^2\frac{\partial^2 c}{\partial y^2} \right]$$

$$(4)$$

the associated boundary conditions are:

$$u = bx = u_w(x), \quad v = 0, \quad T = T_w, \quad C = C_w, \quad at \quad y = 0$$
  
$$u = v = 0, \quad T \to T_\infty, \quad C \to C_\infty, \quad as \quad y \to \infty$$
(5)

The below similarity transformations are defined in demand to stream the current model

$$\eta = y_{\sqrt{\frac{b}{\nu}}}, \ \theta(\eta) = \frac{T - T_{\infty}}{T_{w} - T_{\infty}}, \ \phi(\eta) = \frac{C - C_{\infty}}{C_{w} - C_{\infty}}, \ u = bxf'(\eta), \ v = -\sqrt{b\nu}f(\eta)$$
(6)

Using Eq. (6) on Eqs. (1)-(4) subject to (5) to obtain:

$$f''' + \frac{\mu_f \rho_{hnf}}{\mu_{hnf} \rho_f} \left[ ff'' - f'^2 - Kf^v + M(E - f') + \frac{1}{Po} f \right] = 0$$
<sup>(7)</sup>

$$\frac{\kappa_{hnf}}{k_f}\theta^{\prime\prime} + Pr\frac{(\rho c_p)_{hnf}}{(\rho c_p)_f}f\theta^\prime + EcPr\left[M(E-f^\prime)^2 + \frac{\mu_{hnf}}{\mu_f}(f^{\prime\prime})^2\right] + QPr\theta + Nb\phi^\prime\theta^\prime + Nt(\theta^\prime)^2 - \beta_1(ff^\prime\theta^\prime + f^2\theta^{\prime\prime}) = 0$$
(8)

$$\phi'' + Scf\phi' - Cr\phi + \frac{Nt}{LnNb}\theta'' - \beta_2(ff'\phi' + f^2\phi'') = 0$$
(9)

With the constraints:

$$f(0) = 0, \ f'(0) = 1, \ \theta(0) = \phi(0) = 1, \ f(\infty) = 0, \ \theta(\infty) = \phi(\infty) = 0$$
(10)

### Spectral Relaxation Method

In the context of the SRM (Selective Reduced Model), the Gauss-Seidel relaxation technique is employed to decouple and linearize the system of equations [10]. The current iteration, denoted by r+1, is applied to the linear terms, while the previous iteration, represented by r, is utilized for the nonlinear terms. Additionally, the Chebyshev collocation approach is applied to the iterated sequence of equations. By utilizing the SRM, the following set of equations is derived:

Research paper

© 2012 IJFANS. All Rights Reserved, UGC CARE Listed ( Group -I) Journal Volume 10, Spl Iss 2, 2021

$$f'''_{r+1} + a_{0,r}f''_{r+1} + a_{1,r} - a_{2,r}f^{\nu}_{r+1} + a_{3,r} + a_{4,r}f'_{r+1} + a_{5,r}f_{r+1} = 0$$
(11)

$$b_{0,r}\theta''_{r+1} + b_{1,r}\theta'_{r+1} + b_{2,r} - b_{3,r} + b_{4,r} + b_{5,r} + QPr\theta_{r+1} + b_{6,r}\theta'_{r+1} + b_{7,r} + b_{8,r}\theta'_{r+1} + b_{9,r}\theta''_{r+1} = 0$$
(12)

$$\phi''_{r+1} + c_{0,r}\phi'_{r+1} - Cr\phi_{r+1} + c_{1,r} + c_{2,r}\phi'_{r+1} + c_{3,r}\phi''_{r+1} = 0$$
(13)

subject to:

$$f_{r+1}(0,\eta) = 0, \ f'_{r+1}(0,\eta) = 1, \ \theta_{r+1}(0,\eta) = \phi_{r+1}(0,\eta) = 1$$
(14)

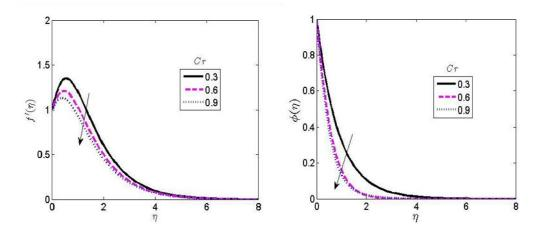
$$f_{r+1}(\infty,\eta) = 0, \ \theta_{r+1}(\infty,\eta) = \phi_{r+1}(\infty,\eta) = 0$$
(15)

A starting guess is taken to satisfies the boundary constraints Eq. (14) and (15). The guess as used in this study are defined as follows:

$$f_0 = 1 - e^{-\eta}, \ \theta_0 = \phi_0 = e^{-\eta} \tag{16}$$

### Results

The spectral relaxation method was applied for the numerical solution of the transformed ordinary differential equations (Eq 7 to 9) together with the given boundary conditions (Eq. 10). The resulting diagrams illustrate the influence of flow parameters on velocity, concentration, and temperature profiles.



```
Research paper
```

© 2012 IJFANS. All Rights Reserved, UGC CARE Listed ( Group -I) Journal Volume 10, Spl Iss 2, 2021

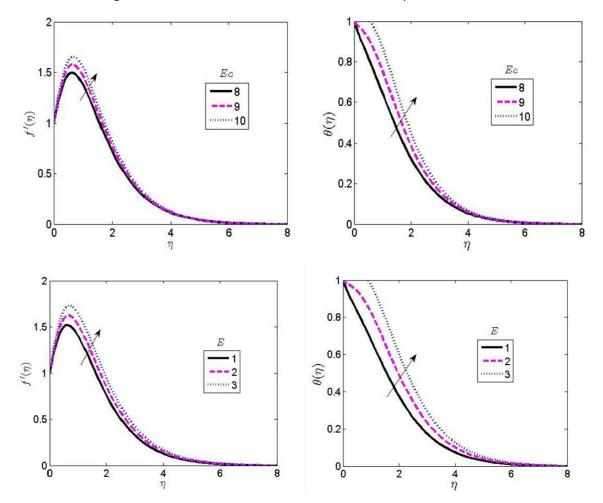


Fig. 2. Reaction of chemical reaction on the velocity and concentration

Fig.3. reaction of Eckert number and electric field factor on velocity, temperature

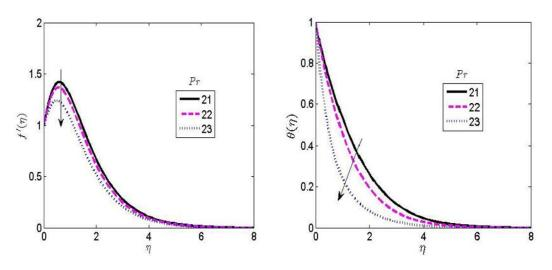


Fig.4. Reaction of Prandtl and Thermal radiation on velocity, temperature

Conclusions

#### Research paper © 2012 IJFANS. All Rights Reserved, UGC CARE Listed ( Group -I) Journal Volume 10, Spl Iss 2, 2021

It is observed that a higher electric field factor enhances both the velocity and temperature profiles. An increase in the Eckert number leads to augmentation in both the thermal and hydrodynamic boundary layer thickness. A higher value of K elongates the aperture, promoting increased fluid flow by enhancing the fluid velocity. An increase in Pr results in a reduction of both velocity and temperature profiles. A higher value of Sc decreases the skin friction and Sherwood number.

#### References

- 1. Bibi, Aneela, and Hang Xu. "Peristaltic channel flow and heat transfer of Carreau magneto hybrid nanofluid in the presence of homogeneous/heterogeneous reactions." Scientific Reports 10, no. 1 (2020): 1-20.
- Upadhay, Mamatha S., and C. S. K. Raju. "Cattaneo-Christov on heat and mass transfer of unsteady Eyring Powell dusty nanofluid over sheet with heat and mass flux conditions." Informatics in Medicine unlocked 9 (2017): 76-85.
- 3. Vijaya, Kolli, and Gurrampati Venkata Ramana Reddy. "Magnetohydrodynamic casson fluid flow over a vertical porous plate in the presence of radiation, soret and chemical reaction effects." Journal of Nanofluids 8, no. 6 (2019): 1240-1248.
- Suneetha, K., S. M. Ibrahim, and GV Ramana Reddy. "Radiation and heat source effects on MHD flow over a permeable stretching sheet through porous stratum with chemical reaction." Multidiscipline Modeling in Materials and Structures (2018). https://doi.org/10.1108/MMMS-12-2017-0159
- 5. Reddy, G. V. R., and Y. Hari Krishna. "Soret and dufour effects on MHD micropolar fluid flow over a linearly stretching sheet, through a non-darcy porous medium." International Journal of Applied Mechanics and Engineering 23, no. 2 (2018).
- 6. Nagasantoshi, P., G. V. Reddy, M. Gnaneswara Reddy, and P. Padma. "Heat and mass transfer of Non-Newtonian Nanofluid flow over a stretching sheet with non-uniform heat source and Variable viscosity." Journal of Nanofluids 7, no. 5 (2018): 821-832.
- Lakshmi, R., K. R. Jayarami, K. Ramakrishna, and GV RAMANA Reddy. "Numerical Solution of MHD flow over a moving vertical porous plate with heat and Mass Transfer." Int. J. Chem. sci 12 (14), 1487 1499 (2014).
- 8. Mabood, F., A. Shafiq, T. Hayat, and S. Abelman. "Radiation effects on stagnation point flow with melting heat transfer and second order slip." Results in Physics 7 (2017): 31-42.
- 9. Hayat, Tasawar, Sumaira Qayyum, Maria Imtiaz, and Ahmed Alsaedi. "Radiative flow due to stretchable rotating disk with variable thickness." Results in Physics 7 (2017): 156-165.
- Saikumar, K., Rajesh, V. (2020). A novel implementation heart diagnosis system based on random forest machine learning technique International Journal of Pharmaceutical Research 12, pp. 3904-3916.