© 2012 IJFANS. All Rights Reserved, UGC CARE Listed (Group -I) Journal Volume 11, Iss 7, 2022

# Enhancement of Heat Transfer in Solar Cooker by using PCM Material

Dr. M.D. Shende<sup>1</sup> and Kushal S. Choudhari<sup>2</sup>

<sup>1</sup>JSPM's Imperial College of Engineering and Research, Pune-412207, Maharashtra, India <sup>2</sup>Shree Yash College of Engineering and Technology, Aurangabad-431005 Maharashtra, India E-mail: <sup>1</sup>shendemd@gmail.com, 2kushal.choudhari@gmail.com

Abstract— The paper discusses the use of solar cooking technology with phase change materials (PCMs) to improve efficiency and make it a more viable option for cooking. Solar cooking technology needs significant improvements to become widely accepted as the primary source of cooking energy. The current solar cooking methods have limitations that hinder their adoption. Acetanilide is selected as the PCM material due to its specific properties, including the temperature requirements for cooking and its high latent heat of fusion (222 kJ/kg). These properties make it suitable for storing and releasing thermal energy effectively during the cooking process. The research involves the development of a specialized cooking utensil. This utensil is created by welding two aluminum cylindrical pots of different diameters concentrically, forming a hollow space between them. Acetanilide is filled into this space. This design allows for efficient thermal energy storage and transfer. The cooking pot is placed within a parabolic collector solar cooker. This type of solar cooker is known for concentrating sunlight onto a central point, increasing the cooking temperature and efficiency. A one-dimensional heat balance model is developed to study how the PCM behaves during the cooking process. The model's predictions are compared with experimental results, likely to validate the effectiveness of the PCM-based cooking system. Glazing to the solar cooker improves its performance. Glazing is a transparent cover that helps trap heat within the cooker. The result is an efficiency improvement of 7% to 9% over a non-glazed system. The results suggest that this technology has the potential to provide all-day cooking capabilities at a reasonable cost.

#### **1. INTRODUCTION**

Phase change materials (PCM) are Latent "heat storage materials. The thermal energy transfer occurs when a material changes from solid to liquid, or liquid to solid. This is called a change in state, or Phase Change. "Initially, these solid–liquid PCMs perform like conventional storage materials; their temperature rises as they absorb heat. Unlike conventional (sensible) storage materials, PCM absorbs and release heat at a nearly constant temperature. Phase change materials possess the ability to change their state with a certain temperature range. Solar cooking with all its benefits, starting from environment-friendliness to its cost effectiveness, is yet to be accepted as an option for cooking. The main reason for this can be traced out as;

- 1. Cooking occurs only in sunshine hours.
- 2. No ease of cooking as the user has to wait longer forsimple cooking processes like boiling.

#### Aim & objectives of present study

- 1. To review literature published on the PCM for selection of proper material for solar cooker.
- 2. To develop experimental facility in the lab for testing thesolar cooker with PCM .
- 3. Selection of proper insulation.
- Analysis of results and conclusions based on results.

#### 2. LITERATURE REVIEW

Overall review of recent work in solar cooker using PCM is asfollow.

No	Year	Author	РСМ	M.P	Latent	Type of	PCM
			Material	( <sup>0</sup> C)	heat of fusion	Collector	Temp. Achieved ( <sup>0</sup> C)
1	1997	Buddhi and Sahoo	Stearic acid	55	161	Box Collector	80
2	2000	S.D Sharma	Acetamide	82	263	Box Collector	105
3	2003	Buddhi and Sharma	Acetanilide	118. 9	222	Box Collector	130
4	2005	S.D Sharma	Erythritol	118	339.8	Evacuate d tube	140
5	2008		Magnesium nitrate hexahydrate	89	134	Flat plate collector	142
6	2012	A.Arunas alam	MgCl2.6H2 O	116. 7	168.6	Parabolic Collector	152
7	2013	A. lecuona	Paraffin	100	140	Parabolic Collector	164
8	2013	A.Chaudhar y	Acetanilide	118. 9	222	Parabolic Collector	186.3

Table 2.1: Review of recent work on solar cooker using PCM



### IJFANS INTERNATIONAL JOURNAL OF FOOD AND NUTRITIONAL SCIENCES ISSN PRINT 2319 1775 Online 2320 7876

Research paper

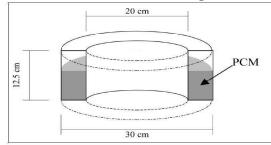


Fig. 2.1: Latent heat storage unit for evening cooking in a solar cooker <sup>[12]</sup>

## 3. EXPERIMENTAL SET-UP



Fig. 2.2: (a) Cooker A in operation. (b) Focused sun on utensil. (c) Inner pot view with water

#### 3.1 Experimental Set-up

This system consists of parabolic dish collector, solar cooker, and insulator box. Acetanilide is used as a phase change material and it is filled in between the hollow space of inner and outer wall of solar cooker. The experimental setup consists of following components:

#### A. Parabolic solar dish collector

The parabolic dish collector refers to a point focusing device which includes the concentrator and the absorber. In this system, segments of the reflecting material are joined to form the concentrator. A flat surface works as the absorber which absorbs the solar energy concentrated on a point.

#### **B.** Solar cooker

### C. Phase change material : Acetanilide

Required melting point of PCM - 105oC to 125oC, Melting point - 118oC, Appearance- White powder Latent heat L - 222kJ/kg , Specific heat capacity Cp – 2 kJ/kg oC

## D. Insulator box

© 2012 IJFANS. All Rights Reserved, UGC CARE Listed (Group -I) Journal Volume 11, Iss 7, 2022

### E. E Glazing

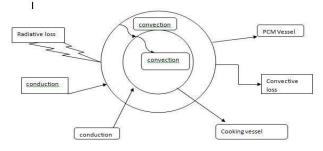
## 3.2 One dimensional energy balance model for solarcooker

This performance model uses an energy balance between the cooking medium and the atmosphere, and includes all equations and correlations necessary to predict the terms in the energy balance, which depend on the collector type, PCM properties, and ambient conditions.

#### **3.3 Selection of measuring Instruments**

Instruments were selected with good accuracy and precision. These instruments were calibrated following the standard procedures. Following instruments will used inexperimentation.

- Pyrometer
- Temperature sensor
- Temperature indicator



## Fig. 3.1: One dimensional energy balance modelshowing energy distribution

### 3.4 Summary

Experimental setup was developed keeping provision for further likely modifications in future. Acetanilide as a PCM selected considering various properties of PCM materials and our requirement. Required measuring instrument are selected. Quantity of PCM is calculated considering project requirement. 12 port temperature indicator is selected and calibrated for experimentation. The system was fitted with required measuring instruments with proper accuracy. PCM is checked by heating it up to its melting point and comparing with standard value. PCM is poured in vessel cooking in molten form before experimentation. One dimensional theoretical model is developed in order to compare experimental results.



*Research paper* 

IJFANS INTERNATIONAL JOURNAL OF FOOD AND NUTRITIONAL SCIENCES

## 4. EXPERIMENTAL RESULTS AND DISCUSSION

Following section gives the details of the results and discussions for each test. In the experimental setup, cooking experiments were conducted using a solar cooker based on parabolic dish collector with thermal storage unit. The readings were taken for without cooking load and with cooking load on May 14 to June 2, 2014. Four cases are considered and the various results are obtained:

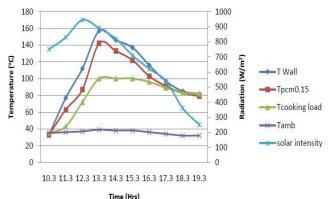
- Solar cooker with cooking load and with glazing (loadingat 10.30 am).
- Solar cooker with cooking load and without glazing(loading at 10.30 am).
- Solar cooker without cooking load and glazing (loading at 3.30 pm).
- Solar cooker without cooking load and without glazing(loading at 3.30 pm).

Experiments were conducted on four different cases mentioned above and compared with heat balance model.

#### 4.1 Experimental results

## 4.1.1. Solar cooker with cooking load and glazing (loadingat 10.30 am)

Fig. 4.1 shows variation of temperature and solar radiation intensity with time in case of solar cooker with cooking load and glazing (loading at 10.30 am)





time incooker with glazing (loading at 10.30 am)

Above results are also compare with theoretical model as shown in fig 4.2

## 4.1.2. Solar cooker with PCM and without glazing (loadingat 10.30 am)

Fig. 4.2 shows experimental variation of temperature and solar radiation intensity with time in case of

#### ordinary solar cooker with pcm;

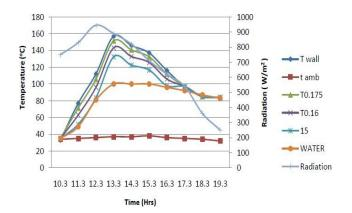


Fig. 4.2: Theoretical variation of temperature with time in cooker with glazing (loading at 10.30 am)

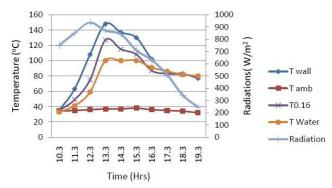


Fig. 4.3: Experimental variation of temp with time in case of solar cooker without glazing (loading at 10.30 am)

In this case maximum temp achieved by PCM is lower compare to cooker with glazing. This cooker is 7 to 9 % less efficient compare to cooker with glazing and this is due to lossof heat by air flowing around the cooker. These results are compared with theoretical model as shown in fig 4.4.

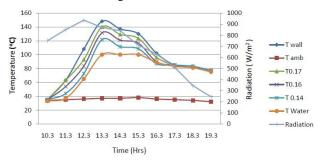


Fig. 4.4: Theoretical variation of temperature with time in cooker without glazing (loading at 10.30 am)

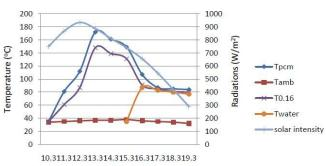
## 4.1.3. Solar cooker without cooking load and glazing(loading at 3.30 pm)

Experimental variation of temperature with time in this case shown in fig 4.5

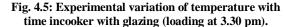


### IJFANS INTERNATIONAL JOURNAL OF FOOD AND NUTRITIONAL SCIENCES ISSN PRINT 2319 1775 Online 2320 7876 © 2012 IJFANS. All Rights Reserved, UGC CARE Listed ( Group -I) Journal Volume 11, Iss 7, 2022

#### Research paper



Time (Hrs)




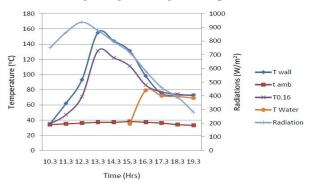
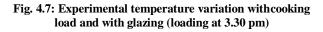



Fig.4.6: Theoretical variation of temperature with time in cooker with glazing (loading at 3.30 pm).

4.1.4. Solar cooker without cooking load and withoutglazing (loading at 3.30 pm)







#### Fig. 4.8: Theoretical temperature variation with cooking load and with glazing (loading at 3.30 pm) 4.2 System efficiency comparison

System efficiency is defined as the ratio of the amount

of energy stored by the thermal energy storage pot to the heat energy available from solar radiation. The system efficiencies were calculated and compare it with four different cases under study. Fig 4.7 shows efficiency comparison between four cases.

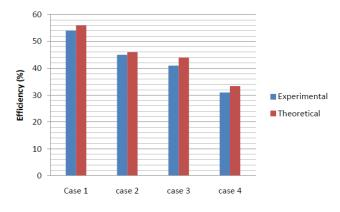


Fig. 4.9: Efficiency comparison between four cases under study

From above result we find out that case 1 i.e. system with cooking load and glazing has maximum efficiency compare to other cases also with glazing there is improvement of 6 to 8 % in efficiency. Efficiency of case 1 is more than all other cases due to glazing and presence of water all the time causing better heat transfer and more heat storage. Efficiency of case 3 is more than case 2 is due to glazing but less than case 1 due to absence of water from cooking vessel causing lower heat storage.

### 4.3 Energy stored by various systems

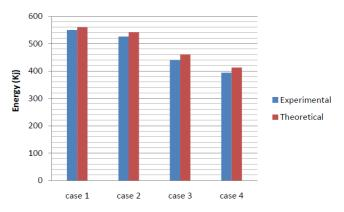


Fig. 4.10: Energy collected by solar cooker in four cases.

#### 4.4 Summary

In this project we find out feasibility of solar cooker with PCM storage and compare experimental result with theoretical model. From result t is shown that system with full day cooking load and with glazing is more efficient than other systems because it store more energy compare to other cases and PCM temp achieved



is also more compare to other cases. Efficiency improvement due to glazing is about 6 to 8% and efficiency of theoretical model is greater than actual one in all cases. End temperature achieved in four cases is 89°C, 81°C,78°C & 72°C respectively.

Water loss in solar cooker with full day loading with glazing ishigher compare to non-glazing cooker while there is no boiling loss of water in cooker with evening loading. Theabove results show the feasibility of solar cooker based on parabolic dish collector with thermal storage unit for late evening cooking in Indian climatic conditions.

#### 5. CONCLUSION

The study focuses on using Phase Change Materials (PCMs) in conjunction with solar cookers to enable evening and nighttime cooking in regions with intermittent sunlight. This approach addresses the limitations of traditional solar cookers, which rely on direct sunlight for cooking. If storage of solar energy can be provided in a solar cooker, then there is a possibility of cooking food during clouds or in the evening and the storage will increase the utility and reliability of the solar cookers. Hence, PCM is the best option to store the solar energy during sun shine hours and is utilized for cooking in late evening/night time. In a country like India these types of cookers are widely acceptable because of electricity and cost of cooking gases.

In this project parabolic dish collector is selected because it gives better solar energy with minimum loss. Acetanilide is selected as PCM material according to temperature required for cooking and its high latent heat of fusion which is about 222 kJ/kg.

To avoid heat loss to surrounding air we also find out the possible use of glazing and decide to use during our study to avoid loss of solar energy due to air flow and to improve its performance. From result it is proved that efficiency of cooker improved by 6 to 8% by possible use of glazing also in case of cooker with evening loading end temperature achieved is 780C which is more than sterilization temp of most of the food.

#### REFERENCES

- Shukla A., Buddhi D., Sawhney R.L., —Solar Water Heaters with Phase Change Material Thermal Energy Storage Medium: A Reviewl, Renewable and Sustainable Energy Reviews, 13 (2009) 2119–2125.
- [2] Sharma A., Tyagi V., Chen C., Buddhi D., —Review On Thermal Energy Storage With Phase Change Materials and Applications<sup>||</sup>, Applied Thermal Engineering, 13 (2009) 318–345.
- [3] Sharma S., Sagara K., —Latent Heat Storage Materials And Systems: A Reviewl, international Journal of Green Energy, 2 (2010) 156-174.
- [4] Sharma S.D., Takeshi I., Hiroaki K., Kazunobu S., —Thermal performance of a solar cooker based on evacuated tube solar collector with a PCM storage unitl. Solar Energy, 78 (2005) 416 – 426.
- [5] Buddhi D., Sawhney R L., —Proceedings on Thermal Energy Storage and Energy Conversion<sup>||</sup>, 1994.
- [6] Buddhi, D., Sahoo L.K., —Solar cooker with latent heat storage: Design and experimental testingl, Energy Conversionand Management, 38 (1997) 493–498.
- [7] Buddhi D., Sharma S.D., Sharma A., —Thermal performance evaluation of a latent heat storage unit for late evening cooking in a solar cooker having three reflectorsl, Energy Conversion and Management, 44 (2003) 809–817.
- [8] Sharma S.D., Buddhi D., Sawhney R.L. —Accelerated thermal cycle test of latent heat storage materialsl, Solar Energy, 66 (1999) 483–490.
- [9] Sharma S.D., Buddhi D., Sawhney R.L., Sharma A., —Design development and performance evaluation of a latent heat unit forevening cooking in a solar cookerl, Energy Conversion and Management, 41 (2000) 1497– 1508.
- [10] Senthill R., Dr. Cheralathan M., —Solar Integrated Collector Storage Using Fresnel lens for Domestic Hot Waterl, International Journal of Engineering Research and Development, 11(2012) 53-57.
- [11] Kaushik S., Vikram D., Nallusamy N., —An Improvement in Solar Water Heating Systems using Phase Change Materialsl, 2006.
- [12] Sharma A., Chen C., —Solar Water Heating Systems with PhaseChange Materials, 2009.
- [13] Nayak K. C., Saha S. K., Srinivasan K., Dutta P., —A NumericalModel for Heat Sink with PCM and Thermal Conductivity Enhancersl, 2006.

