# Preparation of 5-p-Bromophenyl-3-(2-thienyl)thiazolo[2,3-c]-s-triazole under microwave ir-radiations

# Hiteshi Gahlawat<sup>1</sup>, Dr. Ravinder Singh<sup>2</sup>

<sup>1</sup>B.Sc. Chem. Hons. 1<sup>st</sup> Year, 0411/2022, Miranda House, University of Delhi, Delhi E.mail: <u>gahlawat.hiteshi@gmail.com</u> <sup>2</sup>Associate Professor(Chemistry), Pt. N.R.S. Govt. College, Rohtak E.mail: <u>gahlawat.ravinder@gmail.com</u>

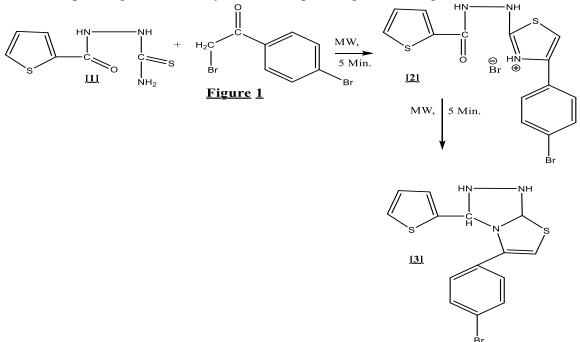
**Abstract:** The 5-p-Bromophenyl-3-(2-thienyl)thiazolo[2,3-c]-s-triazole having different biological activities are prepared in high yield using Mont.K-10, KSF under microwave conditions which causes no pollution, reduces the reaction time, provide uniform heating of reaction material and becomes a part of green chemistry by counteracting against the conventional heating methods in Brown chemistry.

Key Words: Triazole, Microwave, Heterocyclic, Biological activity.

#### **Introduction:**

The triazoles, exhibit potent antineoplastic agent<sup>1</sup>, bactericide and a fungicide<sup>2</sup>, insecticidal and acaricidal activities<sup>3</sup>. The triazoles are previously prepared by ordinary heating using Bunsen burner which causes pollution and takes very long time for reaction completion and also have hectic workup process.<sup>4-18</sup> The organic reaction supported by Microwave conditions causes no pollution, reduces the reaction time, causes uniform heating of reaction material.<sup>19-28</sup>

Our research work deals with the synthesis of 5-p-Bromophenyl-3-(2-thienyl)thiazolo[2,3-c]-s-triazole having different biological activities in high yield using microwave conditions which becomes a part of green chemistry due its non-polluting nature. (Figure 1).

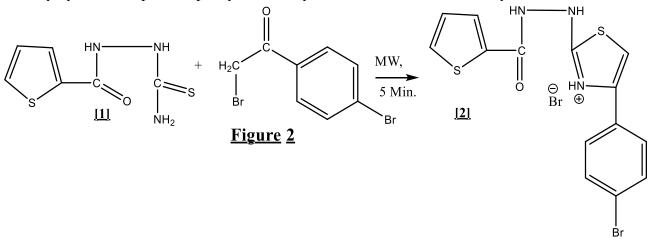


#### IJFANS INTERNATIONAL JOURNAL OF FOOD AND NUTRITIONAL SCIENCES

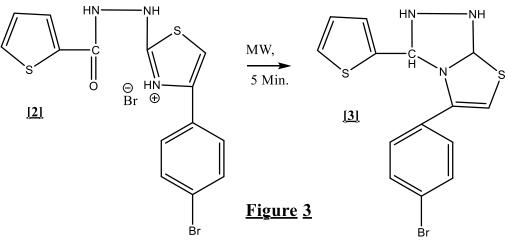
ISSN PRINT 2319 -1775 Online 2320-7876

**Research paper** © 2012 IJFANS. All Rights Reserved, UGC CARE Listed (Group -1) Journal Volume 11, Iss 11, Nov 2022 Our research study was started by Traditional Heating methods by refluxing 2-Thienoylthiosemicarbazide [1] with p-bromophenacyl bromide  $[C_6H_5(Br)COCH_2Br]$  in anhydrous ethanol on steam bath for 5 hours followed by cooling and crystallization with ethanol gives light brown crystals of 2-Thienoylhydrazino-4-p-bromophenylthiazole hydrobromide [2]. The compound [2] on heating with POCl<sub>3</sub> on oil bath for 3 hours followed by addition of water, neutralization with aq.  $K_2CO_3$  and crystallization with ethanol gives red colored crystals of 5-p-Bromophenyl-3-(2-thienyl)thiazolo[2,3-c]-s-triazole [3]. All compounds [2], [3], are characterized by their IR, NMR data & Elemental analysis.

Further, Traditional heating methods are found to be very tedious, time consuming, hectic, and produces product in low yield due to non-uniform heating of reaction mixture. Hence, we elaborated our work by synthesis of 5-p-Bromophenyl-3-(2-thienyl)thiazolo[2,3-c]-s-triazole [3] by green technique using Microwave irradiations. 2-Thienoylthiosemicarbazide [1] with p-bromophenacyl bromide  $[C_6H_5(Br)COCH_2Br]$  using Mont. K-10/KSF clay under MW irradiation to give 2-Thienoylhydrazino-4-p-bromophenylthiazole hydrobromide [2]. The formation of 2-Thienoylhydrazino-4-p-bromophenylthiazole hydrobromide [2] is identified by TLC.



2-Thienoylhydrazino-4-p-bromophenylthiazole hydrobromide [2] simultaneously undergo intramolecular condensation under MW irradiations to give red colored crystals of 5-p-Bromophenyl-3-(2-thienyl)thiazolo[2,3-c]-s-triazole [3]. The formation of All compounds [2], [3] were analyzed by TLC and they are further characterized by their IR, NMR data & Elemental analysis.



## IJFANS INTERNATIONAL JOURNAL OF FOOD AND NUTRITIONAL SCIENCES

### ISSN PRINT 2319 -1775 Online 2320-7876

#### **Research paper** © 2012 IJFANS. All Rights Reserved, UGC CARE Listed (Group -I) Journal Volume 11, Iss 11, Nov 2022 2-Thienoylhydrazino-4-p-bromophenylthiazole hydrobromide [2]

A mixture of 2-Thienoylthiosemicarbazide [1] (1.00g, 0.005 mol), with p-bromophenacyl bromide (1.39g, 0.005 mol), Mont. K-10 clay(0.5g) was irradiated under microwave conditions at optimum condition of 560W for 5-minutes. The resulting mixture was cooled and extracted using water and then crystallized using ethanol-DMF furnishing colorless shining flakes of 2-Thienoylhydrazino-4-p-bromophenylthiazole hydrobromide [2]. m.p. 240<sup>0</sup>C, yield 89%; IR: 680, 830, 840, 1220, 1360, 1400, 1520, 1550, 1600, 1620, 1695, 3040, 3120, 3440 cm<sup>-1</sup> [C<sub>14</sub>H<sub>11</sub>BrN<sub>3</sub>S<sub>2</sub>O Anal. Found N 12.37%, S 18.02%, Requires: N 12.03%, S 18.33%].

## 5-p-Bromophenyl-3-(2-thienyl)thiazolo[2,3-c]-s-triazole [3]

A mixture of 2-Thienoylhydrazino-4-p-bromophenylthiazole hydrobromide [2] (1.00g) was irradiated under microwave irradiation at 560W for 5-minutes. The resulting mixture was cooled and then crystallized using ethanol to give red colored crystal of 5-p-Bromophenyl-3-(2-thienyl)thiazolo[2,3-c]-s-triazole [3]. m.p. >250<sup>o</sup>C, yield 95%; IR: 700, 840, 1250, 1380, 1410, 1520, 1610, 1620, 3040, 3080 cm<sup>-1</sup> [C<sub>14</sub>H<sub>8</sub>BrN<sub>3</sub>S<sub>2</sub> Anal. Found N 11.46%, S 17.85%, Requires: N 11.60%, S 17.67%].

### **References:**

- 1. Kano, S; Noguchi T, Japan Pat., 1971, 836, 71 37; Chem. Abstr., 1972, 76, 25295g.
- 2. Hoffmann H; Hammann I, Ger. Offen., 1972, 32, 2, 173 (1972); Chem. Abstr., 1972, 76, 72525s.
- 3. Deshmukh A.A., Mody M.K., Ramalingam T. and Sattur P.B., Indian J. Chem, 1984, 23B, 793.
- 4. Rogness D. C, Larock, R.C. Tetrahedron Lett, 2009, 50, 4003.
- 5. Lin, Z; Larock, R.C., J. Org. Chem. , 2006, 71, 3198.
- 6. Peddibhotla, S., Curr. Bioact. Compd., 2009, 5, 20.
- 7. Saburo K., Zasshi Y, 1972, 92(8), 935; Chem. Abstr., 1972, 77, 126492V.
- 8. Potts K.T. and Husain S., J. Org. Chem., 1971, 36, 10.
- 9. Mohan J, Indian J. Chem., 1982, 21B, 243.
- 10. Mohan J and Anjaneyulu G.S.R., Polish J. Chem., 1987, 61, 547.
- 11. Hoggarth E., J. Chem. Soc., 1952, 4811.
- 12. George T., Thilramani R. and Dabholkar D.A., Indian J. Chem., 1969, 7, 959.
- 13. Reid J.R. and Heindel N.D., J. Heterocycl. Chem., 1976, 13, 925.
- 14. Hantzsch and Weber H.J., Berdt Chem. Ges., 1987, 20, 3118.
- 15. Dodson R.M., King L.C., J. Am. Chem. Soc., 1945, 87, 2242.
- 16. King L.C. and Hlavacek R.J., J. Am. Chem. Soc., 1950, 72, 3722.
- 17. Pattanayak B.K., Rout D.N. and Mahapatra G.N., Indian J. Chem., 1978, 16B, 1030.
- 18. Chadha V.K. and Pujari H.K., Can. J. Chem., 1979, 47, 2843.
- 19. Singh R, Chemical Science Review and Letters, 4, 15(2015), 835-837.
- 20. Singh R, Rajeev Kumar, Chemical Science Review and Letters, 4, 16(2015), 937-940.
- 21. Dewan S K, Singh R, Arkivoc, 2006, Vol (ii), 41-44.
- 22. Dewan S K; Singh R; Anil Kumar, Synthetic Communications; 2004, 34(11), 2025-2029.
- 23. Dewan S K, Singh R Synthetic Communications; 2003, 33(17), 3085-3088.
- 24. Dewan S K, Singh R, Synthetic Communications; 2003, 33(17), 3081-3084.

# IJFANS INTERNATIONAL JOURNAL OF FOOD AND NUTRITIONAL SCIENCES

ISSN PRINT 2319 -1775 Online 2320-7876 © 2012 IJFANS. All Rights Reserved, UGC CARE Listed ( Group -I) Journal Volume 11, Iss 11, Nov 2022 **Research paper** 25. Dewan S K, Singh R J. Indian council Chemists; 2003, 20(1), 1-3.

26. Dewan S K, Singh R, Indian J. Heterocyclic Chemistry; 2003, 12(1), 287-288.

27. Dewan S K, Singh R, Indian J. Heterocyclic Chemistry; 2002, 12(1), 173-174.

28. Dewan S K, Singh R, Kanwar M, oriental J. of chemistry, 2002, 18(3), 555-558.