ISSN PRINT 2319 1775 Online 2320 7876

Research Paper © 2012 IJFANS. All Rights Reserved, Journal Volume 11, Iss 09, 2022

MULTI-RESOLUTION DIMER MODELS IN HEAT BATHS WITH SHORT-RANGE AND LONG-RANGE INTERACTIONS

¹THOGARLA PARIMALA, ²RAJU BARADI, ³NARENDRA BANDARI, ⁴SRINIVAS BOGA

³Associate Professor, ¹²⁴Assistant Professor Department of Mathematics Kshatriya College of Engineering

ABSTRACT

This work investigates multi-resolution methodologies for simulating dimer models. The solvent particles which make up the heat bath interact with the monomers of the dimer either through direct collisions (shortrange) or through harmonic springs (long-range). Two types of multi-resolution methodologies are considered in detail: (a) describing parts of the solvent far away from the dimer by a coarser approach; (b) describing each monomer of the dimer by using a model with different level of resolution. These methodologies are then utilised to investigate the effect of a shared heat bath versus two uncoupled heat baths, one for each monomer. Furthermore the validity of the multi-resolution methods is discussed by comparison to dynamics of macroscopic Langevin equations.

INTRODUCTION

Molecular dynamics (MD) approaches, based on the rules of classical mechanics, have been used to study the behaviour of biomolecules complex in biological applications 1,2. They are written in terms of the positions and velocities of particles, representing either individual atoms or groups of atoms, describing parts of a biomolecule3-6. Inter-particle forces in MD models include combinations of short-range and long-range interactions 7,8. In all-atom MD models, a common example of shortrange forces are interactions described by the Lennard-Jones potential9,10, while Coulomb forces provide an example of longrange forces7. Considering coarse-grained or caricature MD models, short-range interaction models include systems when particles only interact through direct collisions11–14, while long-range interactions also include models, where particles interact through harmonic-

springs15,16. Once the inter-particle interactions are specified, MD describes the time evolution of the model as a system of ordinary or stochastic differential equations for the positions of particles, which can also subject algebraic constraints, to representing bonds between atoms or fixed internal structures of a biomolecule 2,17,18, Biologically relevant simulations have to be done in aqueous solutions. A number of water models have been developed in the literature to use in all-atom MD simulations, including commonly used three-site (SPC/E, TIP3P) models19,20. In coarse-grained MD models, water is often treated with the same level of coarse-graining as other molecules in the system. For example, four water molecules are combined into a single coarsegrained water bead in the Martini model3, while Wat Four water model6 uses four linked beads placed at the corners of a tetrahedron to collectively represent 11 water molecules. In this paper, we consider



ISSN PRINT 2319 1775 Online 2320 7876

Research Paper © 2012 IJFANS. All Rights Reserved, Journal Volume 11, Iss 09, 2022

two theoretical heat baths which enable more analytical progress than solvent models based on all-atom or coarse-grained water models. In both cases, the convergence to the Langevin description of the solute particle can be established in a certain limit11–16. Our solute particle will also be treated with the same level of simplicity and described as a simple dimer molecule consisting of two monomers (beads) connected by a spring.

Multi-resolution (hybrid) methods detailed and coarse-grained simulations in different parts of the simulation domain during the same dynamic simulation 21–24. Such methods have been developed in different application areas and at different spatial and temporal scales in the literature, including dual-resolution approaches AdResS and H-AdResS for all-atom MD simulations25-29, methods for coupling Brownian dynamics approaches with latticebased stochastic reaction-diffusion models30-32 or methods which make use of continuum mean-field equations for the macroscopic component of the simulation33–35.

In some multi-resolution MD approaches, the region of high resolution moves together with the large microscopic structure of interest so that the high resolution model is always used for the whole considered structure, which can range in size from a single biomolecule (a protein or a DNA in solution27,28) to virus-like particles36,37. The structure of interest is placed in the centre of the simulation domain and it is solvated using a detailed atomistic MD water in its immediate neighbourhood, which is coupled with a coarse-grained

water description in the rest of the computational domain.

Another type of multi-resolution modeling is used for modeling of macromolecules where a detailed model of an important part of a macromolecule is coupled with a coarser model of the rest of the macromolecule. For example, atomistic detail of the active part of an enzyme has been coupled with a coarser model of the rest of the protein38, different resolutions have been used in beadspring modelling of DNA39,40 or for modelling of polymer melts41,42.

In this paper, we study both multi-resolution approaches using a simple dimer model consisting of two monomers (beads) connected by a spring. Similar models, where a macromolecule is described as several beads, representing parts of the simulated biomolecule. connected bv springs, have been obtained in the literature using the method of ultra-coarse-graining43. Thus our dimer model can be considered as a caricature of an ultracoarse-grained model of a macromolecule. We study its behaviour theoretical heat baths. two investigation focuses on multi-resolution (multiscale) descriptions of the solvent which can be described at the microscopic level of individual solvent molecules or at the macroscopic (dimer) level with the introduction of extrinsic random thermal forces on the monomers. We present models of the same dimer with various multiresolution descriptions for the solvent and highlight the conditions and reasons, when and why, different model approximations of the solvent may be made in simulations.

Our paper is organized as follows. In Section II, we introduce the macroscopic



ISSN PRINT 2319 1775 Online 2320 7876

Research Paper © 2012 IJFANS. All Rights Reserved, Journal Volume 11, Iss 09, 2022

dimer model with a macroscopic description for solvent forces. This macroscopic model is fully described by Langevin equations. The Langevin macroscopic model is commonly used in simulation due to ease of implementation and analysis. We discuss in Section II the properties of this description with the intent to use these properties as benchmarks against which to compare microscopic and multi-resolution solvent models for the same dimer. Two theoretical microscopic approaches to model the solvent are introduced and studied through multi-resolution (simultaneous microscopic and macroscopic coupled) modelling in Sections III and IV. One of them is based on (very) shortrange interactions, as heat bath particles only interact with the dimer on contact. The other one is at the opposite extreme, as it is based on (very) long-range interactions, where the heat bath is modelled as a system of many harmonic oscillators.

II. THE DIMER MODEL

In this section we will talk exclusively about the construction of the model for the dimer which will be used throughout this manuscript. In doing so, we describe the solvent at the macroscopic level as an extrinsically added random force. The result will be a set of Langevin equations. Throughout the manuscript we will modify the treatment of the solvent forces at various scales and hybrid resolutions but the underlying dimer model will be the same. We consider a model of a dimer which is described by positions of its two monomers, denoted by X1 = [X1;1, X1;2, X1;3] and X2= [X2;1, X2;2, X2;3], respectively. Each monomer has the same mass, M. We denote by R the vector describing the separation

between the monomers, i.e. R = X2 - X1, and by R its magnitude R = |R|. The interaction between monomers is given in terms of the potential $\Phi \equiv \Phi(R) : [0,\infty) \to R$, which generates a force on each of the monomers with magnitude $\Phi'(R)$.

When the dimer is placed into a heat bath, there are additional forces on the two monomers caused by interactions with solvent molecules. The solvent forces can be modelled in a number of different ways and at various scales. In this manuscript, we consider two classes of models to describe the solvent-dimer interactions. The first, presented in Section III, models the solvent as a bath of point particles which collide with the monomers and elastic collisions (short-range interactions) contribute to the generation of the forces. In the second case, described in Section IV, solvent molecules are point particles which oscillate around and interact at a distance (through longrange interactions) with the monomers. The solvent-dimer interactions are the sum of harmonic oscillatory forces acting on each monomers. Importantly, the descriptions under suitable assumptions lead to a macroscopic description of the dimer given by the following set of Langevin equations.

$$d\mathbf{X}_1 = \mathbf{V}_1 dt, \tag{1}$$

$$d\mathbf{V}_1 = \frac{\Phi'(R)}{M} \frac{\mathbf{R}}{R} dt - \gamma \mathbf{V}_1 dt + \gamma \sqrt{2D} d\mathbf{W}_1, \qquad (2)$$

$$d\mathbf{X}_2 = \mathbf{V}_2 dt, \tag{3}$$

$$d\mathbf{V}_2 = -\frac{\Phi'(R)}{M} \frac{\mathbf{R}}{R} dt - \gamma \mathbf{V}_2 dt + \gamma \sqrt{2D} d\mathbf{W}_2, \qquad (4)$$

where V1 = [V1;1, V1;2, V1;3] and V2 = [V2;1, V2;2, V2;3] are velocities of the first and second monomer, respectively, W1 and W2 are three-dimensional vectors of independent Wiener processes, D is a diffusion coefficient and γ is a friction



Research Paper © 2012 IJFANS. All Rights Reserved, Journal Volume 11, iss 09, 2022

coefficient, with dimension $[\gamma] = [time]-1$. System (1)–(4) provides a macroscopic model of the dimer, which we compare with microscopic (or multiresolution) MD simulations which explicitly model the solvent. Its validity for different MD models can be tested by comparing values of different dimer's statistics at equilibrium, including its expected length Ld, dimer velocity autocorrelation function $Cd(\tau)$ and dimer diffusion constant Dd, defined by

$$L_{d} = \lim_{t \to \infty} \langle R \rangle,$$

$$C_{d}(\tau) = \lim_{t \to \infty} \frac{1}{3} \left\langle \overline{\mathbf{V}}(t+\tau) \cdot \overline{\mathbf{V}}(t) \right\rangle,$$

$$D_{d} = \lim_{t \to \infty} \frac{1}{6t} \left\langle \left(\overline{\mathbf{X}}(t) - \overline{\mathbf{X}}(0) \right)^{2} \right\rangle,$$
(5)

where X = (X1+X2)/2 is the centre of mass of the dimer and V = (V1+V2)/2 is its velocity. These quantities can be obtained analytically for our macroscopic model (1)–(4) as follows. Adding equation (2) and equation (4) an noting that the sum of two independent Wiener processes is another Wiener processes W with an infinitesimal variance which is the sum of the variances of the original two processes, we obtain an Ornstein-Uhlenbeck process for V in the following form

$$d\overline{\mathbf{V}} = -\gamma \overline{\mathbf{V}} dt + \gamma \sqrt{D} d\mathbf{W}.$$

Therefore, we have

$$C_d(\tau) = \frac{D\gamma}{2} \exp[-\gamma \tau].$$
 (6)

Integrating over τ , we deduce

$$D_d = \int_0^\infty C_d(\tau) \, \mathrm{d}\tau = \frac{D}{2}.\tag{7}$$

Taking the difference of equation (4) minus equation (2), implementing the over-damped assumption (where γ is large) and combining

the independent Weiner processes into a single Weiner processes W gives

$$d\mathbf{R} = -\frac{2\Phi'(R)}{M\gamma} \frac{\mathbf{R}}{R} dt + 2\sqrt{D} d\mathbf{W}.$$

The stationary distribution corresponding to this process is proportional to $\exp[-\Phi(R)/(MD \gamma)]$. Normalizing, we find the distribution of dimer lengths equal to

$$\varrho(R) = \frac{\exp\left[-\frac{\Phi(R)}{MD\gamma}\right]}{4\pi \int_0^\infty r^2 \exp\left[-\frac{\Phi(r)}{MD\gamma}\right] dr}.$$

In the simulations that follow in this manuscript, we shall be assuming the dimer potential acts like a linear spring with a rest length of $\ell 0$ and a spring constant of k between the two monomers. That is, we shall assume

$$\Phi(R) = \frac{k(R - \ell_0)^2}{2}.$$
 (8)

Each monomer within the dimer is representing a half of a molecule of interest and the value of the spring constant indicates the flexibility in which the molecule can change its shape. In this paper, we consider the parameter regime where the spring constant k is sufficiently large so that the dimer has a well-defined structure. In the limit of large k, we have $\varepsilon = MD \gamma/(k \ell 20)$ $\ll 1$. Then, Ld can be calculated as

$$L_d \approx \ell_0 \left(1 + \frac{2MD\gamma}{k\,\ell_0^2} \right),\tag{9}$$

which is valid up to the first order in ε . In particular, the presence of heat baths extends the dimer from its rest length on average. In the following two sections, we study two theoretical MD models, where we use equations (6), (7) and (9) to compare the macroscopic theory with the results obtained by MD simulations.



Research Paper © 2012 IJFANS. All Rights Reserved, Journal Volume 11, Iss 09, 2022

III. SHORT-RANGE INTERACTION HEAT BATH

We describe the two monomers as balls with radius r0 and mass M which interact with point solvent particles when they collide with them. In particular, this is a theoretical model of a (very) short-range interaction heat bath. Between collisions, monomers follow Newton's second law of motion in the form

$$M\frac{\mathrm{d}\mathbf{V}_{1}}{\mathrm{d}t} = \Phi'(R)\,\frac{\mathbf{R}}{R},\tag{10}$$

$$M\frac{\mathrm{d}\mathbf{V}_2}{\mathrm{d}t} = -\Phi'(R)\frac{\mathbf{R}}{R},\tag{11}$$

where, following our notation introduced in Section II, positions and velocities of the monomers are denoted by Xi and Vi, respectively, and R = X2 - X1.

Our short-range interaction heat bath is described in terms of positions x j i and velocities v j i, of heat bath particles, where i = 1, 2 is the monomer number and j = 1, 2,3, . . . , is the number of the heat bath particle. Notice that this formulation allows us to consider two important cases: (a) each monomer has its own heat bath; (b) a single heat bath is shared by both monomers. By comparing our simulation results in cases (a) and (b), we can explicitly investigate whether there significant are any hydrodynamic interactions between the monomers. In the case (b), we simplify our notation by describing particles of the single heat bath by

$$\mathbf{x}^j = \mathbf{x}_1^j = \mathbf{x}_2^j$$
, and $\mathbf{v}^j = \mathbf{v}_1^j = \mathbf{v}_2^j$. (12)

In both cases (a) and (b), we assume that all heat bath particles have the same mass, m, and define (dimensionless) parameter μ by

$$\mu = \frac{M}{m}.$$

We are interested in the parameter regime where $\mu \gg 1$. Our MD model is based on elastic collisions of heavy monomers (balls with mass M and radius r0) with point heat bath particles with masses m. We assume that the collisions are without friction, then conservation of momentum and energy yields the following formulae for post-collision velocities 12

$$\widetilde{\mathbf{V}}_{i} = \left[\mathbf{V}_{i}\right]^{\parallel} + \frac{\mu - 1}{\mu + 1} \left[\mathbf{V}_{i}\right]^{\perp} + \frac{2}{\mu + 1} \left[\mathbf{v}_{i}^{j}\right]^{\perp}, \quad (13)$$

$$\widetilde{\mathbf{v}}_{i}^{j} = \left[\mathbf{v}_{i}^{j}\right]^{\parallel} + \frac{1-\mu}{\mu+1} \left[\mathbf{v}_{i}^{j}\right]^{\perp} + \frac{2\mu}{\mu+1} \left[\mathbf{V}_{i}\right]^{\perp}, \quad (14)$$

where v j i is the velocity of the heat bath particle which collided with the i-th monomer, tildes denote postcollision velocities, superscripts \bot denote projections of velocities on the line through the centre of the monomer and the collision point on its surface, and superscripts k denote tangential components.

Heat bath models based on elastic collisisions (13)–(14) have been studied by a number of authors11–14. Consider a single monomer in infinite domain R 3, and let the heat bath consist of an infinite number of particles with positions distributed according to the spatial Poisson process with density

$$\lambda_{\mu} = \frac{3}{8r_0^2} \sqrt{\frac{(\mu+1)\gamma}{2\pi D}}.$$
 (15)

This means that the number of points in a subset Ω of R 3 has its probability mass function given by the Poisson distribution with mean $\lambda \mu |\Omega|$, where $|\Omega|$ is the volume of Ω . Let the velocities of the heat bath particles be distributed according to the Maxwell-Boltzmann distribution



Research Paper © 2012 IJFANS. All Rights Reserved, Journal Volume 11, Iss 09, 2022

$$f_{\mu}(\mathbf{v}) = \frac{1}{\sigma_{\mu}^{3}(2\pi)^{3/2}} \exp\left[-\frac{v_{1}^{2} + v_{2}^{2} + v_{3}^{2}}{2\sigma_{\mu}^{2}}\right],$$
 (16)

where $\mathbf{v} = [v_1, v_2, v_3]$ and

$$\sigma_{\mu} = \sqrt{(\mu + 1) D \gamma}. \tag{17}$$

Then the monomer's behaviour is known to converge to the Langevin dynamics12,14. In particular, if we consider that each monomer has its own heat bath, we can show that the position and velocity of the monomers, Xi and Vi , converge (in the sense of distributions) to the solution of (1)–(4) in the limit $\mu \to \infty$.

In reality all beads representing macromolecule exist within a single heat bath. Thus, we ask whether the correlations introduced by a bath of solvent which interacts with both monomers has a nonnegligible affect on the equilibrium statistics of the dimer. Introducing such coupled heat baths for both short-range (in this section) and long-range (in Section IV) interactions we study whether there is a significant difference between the one-bath and twobath models as we vary $\ell 0$, the separation distance, introduced in equation (8). In order to study this problem, we make use of multiresolution modelling.

A. Multi-resolution model using a comoving frame

The solvent in the short-range heat bath interacts with the monomers of the dimer through direct contact. In order to simulate the model for long times, i.e. where the dimer has undergone a large excursion, the simulated domain must be vast as will be the number of solvent particles that must be modelled. We present a multiresolution approach where we only model the solvent that is within the close vicinity of the dimer. We consider a co-moving cubic frame of

length L that is centered at Xf(t), which we here identify with the centre of mass of the dimer at time t, i.e.

$$\mathbf{X}_{\mathrm{f}}(t) = \overline{\mathbf{X}}(t) = \frac{\mathbf{X}_{1}(t) + \mathbf{X}_{2}(t)}{2}.$$
 (18)

Within this frame we explicitly model the heat bath with solvent particles, i.e. they are simulated in the cubic box

$$\mathbf{X}_{\mathrm{f}}(t) + \left[-\frac{L}{2}, \frac{L}{2} \right] \times \left[-\frac{L}{2}, \frac{L}{2} \right] \times \left[-\frac{L}{2}, \frac{L}{2} \right].$$
 (19)

Externally we model the heat bath as a continuum, where the particles distributed according to the spatial Poisson process with density λu given in (15) and the velocities are distributed according to $f\mu(v)$ given in (16), see Figure 1(a) for a diagrammatic representation of the multiresolution framework (drawn for clarity in two spatial dimensions, while all our simulations are three-dimensional). As the dimer moves around in R 3 the frame will move with it. In order for the multiresolution model to capture the full model where solvent particles are distributed in the entire domain, R 3, we need to introduce new solvent particles at the boundary of the frame.

Consider that time is discretized using small time step Δt , i.e. if the current time is t, we want to calculate the state of the system at time $t + \Delta t$. In our simulations of the multiresolution model we need the probability of introducing a particle at a boundary of frame (19) in a timestep of length Δt and subsequently the distribution of the position xnew and velocity vnew of the new solvent particle. For simplicity we transform into the coordinate system of the co-moving frame which over an interval of length Δt has velocity



Research Paper © 2012 IJFANS. All Rights Reserved, Journal Volume 11, Iss 09, 2022

$$\mathbf{V}_{\mathrm{f}} = \frac{\mathbf{X}_{\mathrm{f}}(t + \Delta t) - \mathbf{X}_{\mathrm{f}}(t)}{\Delta t}.$$
 (20)

The frame is always translated to occupy the region [0, L] 3. Thus, the velocities for the solvent particles in the new reference frame are given by $w_i = v_i - Vf$. We first calculate the density of particles that enter the frame via a particular boundary within a timestep of length Δt . Take, as an illustrative example, the boundary face corresponding to $\{x1 = 0\}$. Consider particles which are in half-space $(-\infty, 0) \times R$ 2 at time t. These particles have not yet been explicitly included in the simulation. Some of them will be in half-space $(0,\infty) \times \mathbb{R}$ 2 at time t + Δt . Their density, h(x1), only depends on their first coordinate $x1 \in (0,\infty)$. We can calculate h(x1) by integrating density (15)-(16) over solvent particles which are at x ' 1 $\in (-\infty, 0)$ at time t and have the appropriate velocity to reach $x1 \in (0,\infty)$ at time $t + \Delta t$, namely as 14

$$h(x_1) = \int_{-\infty}^{0} \int_{\mathbb{R}^2} \lambda_{\mu} f_{\mu} \left(\frac{x_1 - x_1'}{\Delta t} + V_{f;1}, v_2, v_3 \right) dv_2 dv_3 dx_1'$$

$$= \frac{\lambda_{\mu}}{2} \operatorname{erfc} \left(\frac{x_1 + V_{f;1} \Delta t}{\sigma_{\mu} \Delta t \sqrt{2}} \right), \tag{21}$$

where Vf;1 is the first component of the frame velocity and $\operatorname{erfc}(z)=2/\sqrt{\pi}\ R \propto z$ $\exp(-s\ 2)$ ds is the complementary error function. Integrating (21) over the domain $(0,\infty)\times[0,L]\times[0,L]$ gives us the average number of particles that have entered the frame from the $\{x1=0\}$ boundary in a time interval of length Δt as

$$p_{\rm in} = \int_0^\infty \int_0^L \int_0^L h(x_1) \, dx_3 \, dx_2 \, dx_1$$

$$= \lambda_\mu L^2 \Delta t \left(\frac{\sigma_\mu}{\sqrt{2\pi}} \exp\left[-\frac{V_{\rm f;1}^2}{2\sigma_\mu^2} \right] - \frac{V_{\rm f;1}}{2} \operatorname{erfc}\left[\frac{V_{\rm f;1}}{\sigma_\mu \sqrt{2}} \right] \right).$$
(22)







FIG. 1. A diagrammatic representation of multi-resolution approaches for a dimer in a heat bath with short-range interactions. (a) Simulation of the whole dimer in a comoving frame. The green box depicts the comoving frame that is centred about the dimer. The blue dots correspond to solvent molecules that are explicitly modelled. Solvent molecules are not explicitly modeled in the external gray regions. (b) Simulation of one monomer in a co-moving frame. (c) Simulation with a fixed region of space where an MD model is explicitly used. A dimer molecule can move to the gray region where it is simulated using the Langevin description.

In our simulations we choose a timestep small enough that pin $\ll 1$, we can therefore use pin as the probability of introducing a new solvent particle. Let z = [z1; z2; z3] be the position of the new solvent particle in the coordinate system of the co-moving frame. Then coordinates z2 and z3 are uniformly distributed in (0, L) and the first coordinate can be sampled from the error function distribution

$$C_1 \operatorname{erfc}\left[\frac{z_1 + V_{f;1}\Delta t}{\sigma_{\mu}\Delta t\sqrt{2}}\right], \quad \text{for } z_1 \in (0, \infty), \quad (23)$$

where C1 is a normalizing constant. Then the position of the new solvent particle in the original coordinates is xnew = $z + Xf(t + \Delta t) - [L/2, L/2, L/2]$. The velocity, w, of the new particle in the co-moving frame must have a first coordinate exceeding $z1/\Delta t$ in order to reach z1 in a time interval of length Δt . Noting that w = vnew - Vf we write



Research Paper © 2012 IJFANS. All Rights Reserved, Journal Volume 11, Iss 09, 2022

down the distribution of the velocity as the following truncated Gaussian distribution

$$C_2 H(v_1 \Delta t - (z_1 + V_{f:1} \Delta t)) f_{\mu}(\mathbf{v}),$$
 (24)

where C2 is a normalizing constant and $H(\cdot)$ is the Heaviside step function, satisfying H(y) = 1 for $y \in [0,\infty)$ and H(y) = 0 otherwise. The position and velocity of solvent particles introduced at the other five faces can be done by symmetric modifications of the above distributions.

Random numbers from distributions (23) and (24) can be efficiently sampled using acceptance-rejection algorithms. We use an acceptance-rejection method truncated normal distribution (24) presented in the literature 44, while we sample random numbers from the distribution (23) using the acceptance-rejection algorithm presented in Table I. This is a generalization of the acceptance-rejection algorithm for sampling random numbers according distribution $\sqrt{\pi}$ erfc(z) previously used in simulations in the stationary frame 14. In the case of the distribution (23), we need to sample random numbers according to the probability distribution.

$$p(z;\beta) = C_3(\beta) \operatorname{erfc}(z+\beta),$$
 (25)

- Generate two random numbers η_1 and η_2 uniformly distributed in interval (0,1).
- Calculate $a_1(\beta)$ and $a_2(\beta)$ according to (27) and (28).
- Compute an exponentially distributed random number η_3 by $\eta_3 = -a_1(\beta) \log(\eta_1)$.
- If η₁ η₂ < a₂(β) erfc(η₃ + β), then choose η₃ as a sample from the probability distribution (25).
 Otherwise, repeat the algorithm.

TABLE I. Acceptance-rejection algorithm for sampling random numbers according to the probability distribution $p(z; \beta)$ given by (25).

where $\beta \in R$ is a constant and C3(β) is the normalizing constant given by

$$C_3(\beta) = \frac{\sqrt{\pi}}{\exp[-\beta^2] - \sqrt{\pi} \beta \operatorname{erfc}(\beta)}.$$
 (26)

B. Monomers with different resolution

As the length of a polymer (i.e. numbers of monomers) increases, a model incorporating solvent particles around each of the becomes monomers increasingly computationally expensive. However, a fully coarse-grained Langevin model of a polymer such as the Rouse model39 can lack the required level of detail. Thus, some multi-resolution approaches for simulating macromolecules only model an important (small) part of a macromolecule using a detailed modelling approach38-42. In our case, we can mimic such methodologies by modelling the first monomer with explicit solvent with a heat bath of physical molecules, while the second monomer is modelled using the Langevin equations (3) and (4). Such a multi-resolution approach is schematically shown in Figure 1(b). To simulate this model we use a co-moving frame, given by equation (19), which is centered around the first monomer, i.e. Xf(t) =X1(t).

One iteration of the algorithm is presented as Algorithm [M1]–[M5] in Table III. To begin, we initialize the particle positions and velocities in the similar way as in the case of Algorithm [S1]–[S7], with the only difference that the cubic frame (19) is now centered around the first monomer. Steps [M1] and [M2] are directly equivalent to steps [S1] and [S2]. In Step [M3], we update the position and velocity of the second monomer by

$$\mathbf{V}_{2}(t + \Delta t) = \mathbf{V}_{2}(t) - \left(\frac{\Phi'(R)}{M} \frac{\mathbf{R}}{R} + \gamma \mathbf{V}_{2}(t)\right) \Delta t + \gamma \sqrt{2D\Delta t} \,\xi, \tag{34}$$



ISSN PRINT 2319 1775 Online 2320 7876

Research Paper © 2012 IJFANS. All Rights Reserved, Journal Volume 11, lss 09, 2022

where ξ is sampled from the normal distribution with zero mean and unit variance. That is, we have replaced the heat bath of the second monomer by solving the corresponding Langevin equation (1)–(4) using the standard Euler-Maruyama integrator. There have been other schemes developed in the literature for discretizing the Langevin equation such Gunsteren and Berendsen45 and the Langevin Impulse integrators, which capture the Langevin dynamics more accurately especially in the presence of forces, such as the spring force between the monomers46. Another option would be to consider the BBK integrator47, which we use in Section IV A, where we present a multi-resolution algorithm for the long-range interaction heat bath model and discretize the Langevin equation using a combination of the velocity Verlet and Euler-Maruyama integrators, see equations (45)-(49). An additional approach is the Verlet scheme 48 that approximates the velocity using a central difference discretization rather than the forward difference approach used in the Euler-Maruyama method, Runge-Kutta or methods49, which could further reduce the error of the multi-resolution simulations.

- [M1] Update the positions of the solvent and the monomers by their "free-flight" positions (30)–(31).
- [M2] If the "free-flight" position (31) of a solvent particle lies within the radius of the first monomer, reverse the trajectories of the solvent and the monomer by time $\tau < \Delta t$ such that they are just touching. Calculate post-collision velocities by equations (13)–(14) for i=1 and update their new positions by moving forward by time τ . Otherwise, each "free-flight" position is accepted as the particle's position at time $t+\Delta t$.
- [M3] Update the velocity of the first monomer by (32) and the velocity of the second monomer by (34).
- [M4] Calculate the new centre of the co-moving frame as $\mathbf{X}_{\mathbf{f}}(t+\Delta t)=\mathbf{X}_{\mathbf{1}}(t)$. Update N(t) by removing solvent particles which now lie outside of the frame (19) from the simulation. Use steps [S5]–[S6] from the algorithm in Table II to introduce new solvent particles into the co-moving frame (19).
- [M5] Continue with step [M1] using time $t = t + \Delta t$.

TABLE III. One iteration of the multi-resolution simulation algorithm of the dimer in the heat bath with short-range interactions, where the second monomer is simulated by the Langevin dynamics.

In order to compare simulations of the multi-resolution model with simulations of the Langevin model (1)–(4) we use the velocity autocorrelation function of the dimer, $Cd(\tau)$, given by equation (5). It has been analytically calculated for the Langevin description in equation (6). In Figure 4, we present numerical estimates of the velocity autocorrelation function of the multi-resolution model from long time simulation data, using definition (5).

Our results compare well with the theoretical result for the Langevin model, though it seems like there is a slightly raised value for Cd(0). Using (7), we can estimate the diffusion constant of the dimer Dd by numerically integrating the velocity autocorrelation function in interval [0, 1]. We obtain Dd \approx 0.529, while its theoretical value for the dimer model is given in equation (7) as D/2 = 0.5. Another approach is to fit the exponential function, in the form equation (6), to the computational result



Research Paper © 2012 IJFANS. All Rights Reserved, Journal Volume 11, Iss 09, 2022

presented in Figure 4. In this way, the values of both D and γ can be estimated simultaneously. We found that D \approx 1.0714, which is higher than our parameter value D = 1, and $\gamma \approx 9.6064$, which is lower than γ = 10 used in our simulations. This could suggest that the value of $\lambda\mu$ is too low or that of $\sigma\mu$ is too high in our simulations. However, when these quantities are measured during the simulations we do not observe any deviation.

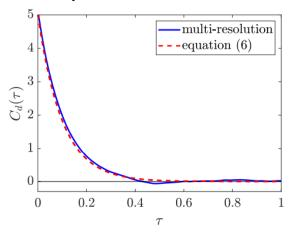


FIG. 4. The velocity autocorrelation function for the multiresolution model (blue solid line) for short-range interactions. The function is estimated from long time simulation over dimensionless time of 500 time units. It is compared with the result for the Langevin description of the whole dimer, given by equation (6) (red dashed line). The parameters are r0 = 0.08, $\gamma = 10$, D = 1, $\mu = 103$, k = 106, $\ell 0 = 4r0$, $\Delta t = 10-6$ and L = 0.32.

This suggests that, rather than our sampling methods, there are small errors introduced by our implementation of the moving frame, or more profound boundary effects introduced by the small size of the frame. A potential problem in the implementation of the co-moving frame, is that solvent particles that leave the frame never return. For a stationary frame this is valid as the monomer cannot interact with a particle that

leaves. However, for a co-moving small frame centred about the monomer, a solvent particle could leave the frame and return at a later time in the simulation. This is not taken into account in the presented algorithms.

IV. LONG-RANGE INTERACTION HEAT BATH

Coarse-grained models of molecular systems can be written in terms of beads interacting through coarse-grained force fields. Each bead represents a collection of atoms and a coarse-grained potential energy can be constructed from detailed all-atom MD. Such an approach can usually provide a good description of equilibrium properties of molecular systems, but it does not necessarily lead to correct dynamics if the time evolution of the system is solely based on the Hamiltonian dynamics corresponding the coarse-grained potential energy surface50. Dynamical behaviour can be corrected by introducing additional degrees for freedom (fictitious particles) interacting coarse-grained bead50-52. with each Fictitious particles can then be subject to suitable friction and noise terms to correct the dynamics.

Considering our dimer molecule model as an example of a coarse-grained molecule, written in terms of two coarse-grained beads (monomers) interacting through coarse-grained potential energy (8), then each monomer could be coupled with one or several fictitious particles interacting with the monomer through a suitable harmonic spring term50,51. Our long-range interaction heat bath is based on this approach, by assuming that the i-th monomer, i = 1, 2, is coupled with Ni harmonic oscillators, in a manner similar to well known theoretical



Research Paper © 2012 IJFANS. All Rights Reserved, Journal Volume 11, Iss 09, 2022

heat bath models15,16. Then equations (10)–(11), expressing Newton's second law of motion, include additional terms as follows15

$$M\frac{\mathrm{d}\mathbf{V}_1}{\mathrm{d}t} = \Phi'(R)\,\frac{\mathbf{R}}{R} + \sum_{j=1}^{N_1} k_{1,j}\,\alpha_{1,j}\Big(\mathbf{x}_1^j - \alpha_{1,j}\mathbf{X}_1\Big),\quad(35)$$

$$M\frac{\mathrm{d}\mathbf{V}_{2}}{\mathrm{d}t} = -\Phi'(R)\frac{\mathbf{R}}{R} + \sum_{j=1}^{N_{2}} k_{2,j} \,\alpha_{2,j} \Big(\mathbf{x}_{2}^{j} - \alpha_{2,j}\mathbf{X}_{2}\Big), (36)$$

where x j i is the position of the j-th solvent particle which interacts with the i-th monomer through a harmonic spring with spring constant ki,j and interaction constants $\alpha i, j$, $j = 1, 2, \ldots$, Ni, i = 1, 2. Equations (35)–(36) are coupled with the evolution equations for solvent particles. We assume that v j i is the velocity of the j-th solvent particle interacting with the i-th monomer. Moreover, we assume that all oscillators have the same mass, m. Using Newton's second law of motion, we get the following evolution equations for the heat bath oscillators

$$\frac{\mathrm{d}\mathbf{x}_i^j}{\mathrm{d}t} = \mathbf{v}_i^j,\tag{37}$$

$$m\frac{\mathrm{d}\mathbf{v}_{i}^{j}}{\mathrm{d}t} = -k_{i,j}\left(\mathbf{x}_{i}^{j} - \alpha_{i,j}\mathbf{X}_{i}\right),\tag{38}$$

for $j=1,\,2,\,\ldots$, Ni and $i=1,\,2$. Unlike in some fictitious particle models 50–52, we do not include friction and random forces into equation (38) for solvent, because we assume that we explicitly model all solvent particles, i.e. N1 and N2 are considered to satisfy N1 \gg 1 and N2 \gg 1. We are therefore working 'close' to the limit N1 \rightarrow ∞ and N2 \rightarrow ∞ , in which we can get the convergence of our long-range interaction heat bath to the Langevin dynamics as discussed below. In practice, it is impossible to include all solvent molecules in simulations and friction and noise terms are

still included to control temperature of the simulated system2,53. We can solve the solvent equations of motion (37)–(38) to give2,54

$$\mathbf{x}_{i}^{j} = \mathbf{x}_{i}^{j}(0)\cos(\omega_{i,j}t) + \frac{\mathbf{v}_{i}^{j}(0)}{\omega_{i,j}}\sin(\omega_{i,j}t) + \alpha_{i,j}\,\omega_{i,j}\int_{0}^{t}\sin(\omega_{i,j}(t-\tau))\,\mathbf{X}_{i}(\tau)\,\mathrm{d}\tau$$

where x j i (0) is the initial position of the jth heat bath particle corresponding to the ith monomer, v j i (0) is its initial velocity and $\omega i, j = (ki, j/m) 1/2$ is its frequency

Substituting for x j 1 and x j 2 in dimer's equations of motion (35)–(36), we obtain the following coupled system of generalized Langevin equations

$$M\frac{\mathrm{d}\mathbf{V}_{1}}{\mathrm{d}t} = \Phi'(R)\frac{\mathbf{R}}{R} - \int_{0}^{t} \kappa_{1}(\tau) \mathbf{V}_{1}(t-\tau) \,\mathrm{d}\tau + \boldsymbol{\xi}_{1}, \quad (39)$$

$$M\frac{\mathrm{d}\mathbf{V}_2}{\mathrm{d}t} = -\Phi'(R)\frac{\mathbf{R}}{R} - \int_0^t \kappa_2(\tau)\mathbf{V}_2(t-\tau)\,\mathrm{d}\tau + \boldsymbol{\xi}_2, \quad (40)$$

where the friction kernel $\kappa i(\tau)$ and noise term $\xi i \equiv \xi i$ (t) = [ξi ;1, ξi ;2, ξi ;3] are given by

$$\kappa_i(\tau) = m \sum_{j=1}^{N_i} \alpha_{i,j}^2 \omega_{i,j}^2 \cos(\omega_{i,j}\tau),$$

$$\boldsymbol{\xi}_i(t) = m \sum_{j=1}^{N_i} \mathbf{x}_i^j(0) \alpha_{i,j} \omega_{i,j}^2 \cos(\omega_{i,j}t)$$

$$+ \mathbf{v}_i^j(0) \alpha_{i,j} \omega_{i,j} \sin(\omega_{i,j}t),$$

for i=1, 2. We assume that initial positions and velocities of solvent oscillators, x j i (0) and v j i (0), are both independently sampled according to their equilibrium distributions. Then noise autocorrelation function is given by the generalized fluctuation-dissipation theorem

$$\lim_{t \to \infty} \langle \xi_{i;j}(t) \, \xi_{i;n}(t-\tau) \rangle = 2k_B T \, \delta_{j,n} \, \kappa_i(\tau),$$

where kB is the Boltzmann constant and T is the absolute temperature. Next, we assume that the frequencies $\omega_{i,j}$ are sampled from a



Research Paper © 2012 IJFANS. All Rights Reserved, Journal Volume 11, Iss 09, 2022

(continuous) exponential distribution with mean $\boldsymbol{\omega}$ and we set our interaction constants equal to

$$\alpha_{i,j} = \frac{1}{\omega_{i,j}} \sqrt{\frac{2 \gamma \overline{\omega}}{N_i m \pi}},\tag{41}$$

where $\gamma > 0$ is the friction constant used in equations (2) and (4). Then friction kernel (41) becomes

$$\kappa_i(\tau) = \frac{2\gamma \,\overline{\omega}}{\pi} \frac{1}{N_i} \sum_{j=1}^{N_i} \cos\left(\omega_{i,j}\tau\right).$$

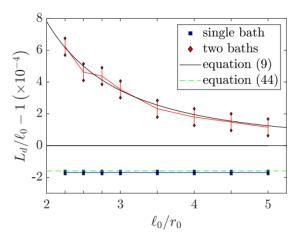


FIG. 5. The extension of the average length of a dimer from its separation distance $\ell 0$ for longrange interaction heat bath models. The values of parameters are the same as in Figure 3, together with $\omega = 100$, N1 = N2 = N = 104, M = 1 and m = 10-3, which give the same value of $\mu = M/m$ as used in Figure 3. The simulations for the single heat bath case use parameter choice (43) with α 2 $j = \gamma$ $\omega/(N \pi kj)$, kj = m ω 2 j/2, and ω j sampled according to the exponential distribution with mean ω , confirming result given in equation (44) (green dashed line). The results for the two heat bath case are compared with the result obtained for the Langevin model in equation (9) (black solid line).

- [L1] Update velocities of the dimer and solvent particles for a half time step using (45).
- [L2] Update positions of the dimer and solvent particles using (46).
- [L3] Recalculate accelerations of each monomer and solvent oscillators by (48), (49) and (50).
- [L4] Update velocities of the dimer and solvent particles for a half time step using (47).
- [L5] Continue with step [L1] using time $t = t + \Delta t$.

TABLE IV. One iteration of the multi-resolution simulation algorithm of the dimer in the heat bath with long-range interactions, where the second monomer is simulated by the Langevin dynamics.

This result is plotted in Figure 5 together with results obtained by illustrative simulations. We use a long-time simulation of length 200 dimensionless time units, with monomers initially placed at separation $\ell 0$ and averaging over the second half of the simulation (of length 100 dimensionless time units) to obtain the presented values of dimer's expected length Ld.

A. Multi-resolution modelling of dimer

In Figure 1(b), we use our dimer example to illustrate a multi-resolution approach which models a part of a molecule using a detailed approach, while using a coarser description of the rest of the molecule. Here, in the same manner as carried out for our short-range model in Section III B, we illustrate such a multi-resolution approach using our long-range interaction MD model. We use the Langevin model (1)–(4) to coarse-grain one of the monomers, while the other monomer is modelled in detail using the MD model with its heat bath described by harmonic oscillators (37)–(38). As in Figure 4, we again calculate numerical estimates for the velocity autocorrelation function, $Cd(\tau)$ in equation (5), from long time simulations of the dimer equilibrium has been reached. The pseudo-



Research Paper © 2012 IJFANS. All Rights Reserved, Journal Volume 11, Iss 09, 2022

code of one iteration our multi-resolution algorithm is presented as Algorithm [L1]–[L5] in Table IV. Algorithm [L1]–[L5] is based on the velocity Verlet integrator, where both monomers are updated by

$$\mathbf{V}_{i}\left(t + \frac{1}{2}\Delta t\right) = \mathbf{V}_{i}(t) + \frac{1}{2}\mathbf{A}_{i}(t)\Delta t, \tag{45}$$

$$\mathbf{X}_{i}(t+\Delta t) = \mathbf{X}_{i}(t) + \mathbf{V}_{i}(t+\frac{1}{2}\Delta t)\,\Delta t,\tag{46}$$

$$\mathbf{V}_{i}(t+\Delta t) = \mathbf{V}_{i}\left(t+\frac{1}{2}\Delta t\right) + \frac{1}{2}\mathbf{A}_{i}(t+\Delta t)\Delta t, \quad (47)$$

where Ai , for $i=1,\,2$, is the acceleration of the corresponding monomer. For the first monomer, its acceleration A1 is defined as the right hand side of equation (35) divided by M, i.e.

$$\mathbf{A}_{1} = \frac{\Phi'(R)}{M} \frac{\mathbf{R}}{R} + \frac{1}{M} \sum_{j=1}^{N_{1}} k_{1,j} \, \alpha_{1,j} \Big(\mathbf{x}_{1}^{j} - \alpha_{1,j} \mathbf{X}_{1} \Big). \tag{48}$$

For the second monomer, we use the BBK integrator 47, i.e. we define its acceleration as

$$\mathbf{A}_{2} = -\frac{\Phi'(R)}{M} \frac{\mathbf{R}}{R} - \gamma \mathbf{V}_{2} + \gamma \sqrt{\frac{2D}{\Delta t}} \xi, \qquad (49)$$

where ξ is sampled from the normal distribution with zero mean and unit variance. The corresponding solvent oscillator integrator is identical to the scheme (45)–(47), with X1, V1 and A1 replaced by x j , v j and a j , respectively, where acceleration a j is defined as the right hand side of equation (38) divided by m, i.e

$$\mathbf{a}^{j} = -\frac{k_{i,j}}{m} \left(\mathbf{x}_{i}^{j} - \alpha_{i,j} \mathbf{X}_{i} \right). \tag{50}$$

The results obtained by Algorithm [L1]– [L5] are compared with analytic results given by equation (6) for the Langevin model in Figure 6. We see that there is a good correspondence between these, suggesting that the value $\omega^- = 100$ is large enough to create an accurate Dirac delta approximation from the kernel function (42), along with having a large enough number of

oscillators, N1=105, in our heat bath for our other approximations to hold. If these conditions did not hold, we would see that our kernel function has a different form (for example, decaying at a slower rate), and in this case we would have to use a generalized Langevin model as our coarse-graining approach in order to capture the dynamics of the dimer with sufficient accuracy.

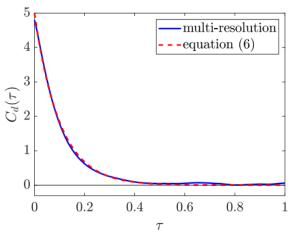


FIG. 6. The velocity autocorrelation function for the multiresolution model (blue solid line) for long-range interactions, estimated from long time simulation over dimensionless time of 103 dimensionless time units. It is compared with the result for the Langevin description of the whole dimer, given by equation (6) (red dashed line). The parameters are the same as in Figure 4, namely $\gamma = 10$, D = 1, k = 106, M = 1, m = 10-3, $\ell 0 = 0.32$, together with $\omega = 100$ and N1

= 105. **V. DISCUSSION AND CONCLUSIONS**

In this paper, we have used two theoretical heat baths. Although these heat baths are based on qualitatively different descriptions of solvent-dimer interactions, they both lead to the Langevin description, given in equations (1)–(4), in a certain limit. In particular, we can use this limiting process to coarse-grain a part of the simulated dimer molecule, while use a detailed MD model to



ISSN PRINT 2319 1775 Online 2320 7876

Research Paper © 2012 IJFANS. All Rights Reserved, Journal Volume 11, iss 09, 2022

describe the rest of the molecule. Such a multi-resolution approach has potential to significantly speed up computer simulations of dynamics of macromolecules 38-42, provided that it is combined with additional and multi-resolution multiscale methodologies, discussed below. Our longrange interaction model leads to the system of generalized Langevin equations, given by equations (39)–(40). Although we have worked in the parameter regime where the generalized Langevin equations can be well approximated by the system of Langevin equations given by (1)–(4), this will not be the case in other parameter regimes and for realistic solvent descriptions, more especially when the memory kernel is estimated from MD simulations58,59. One possible strategy in this case is to couple a detailed MD model with a stochastic coarsegrained model which is written with the help of additional variables 50-52. To improve the efficiency of simulations further, one can coarse-grain such a generalized Langevin description using a Brownian dvnamics approach14,60. Brownian dynamics modelling can be further coupled with stochastic reaction-diffusion modelling based on lattice-based (compartment-based) methods22. Lattice-based models are very attractive for simulations of intracellular processes, because they enable modelling of spatio-temporal processes in the whole cell or its significant part61. Coupling Brownian with dynamics compartment-based approaches has been used in a number of applications, including multi-resolution modelling of dvnamics actin filopodia62,63 or for modeling intracellular calcium dynamics64.

In this paper, we have investigated multiresolution approaches. schematically described in Figure 1(a) and 1(b). Another class of multi-resolution approaches in the literature considers a fixed subdomain of the computational domain where a detailed modelling approach is used, which is coupled with a coarser model in the rest of the simulation domain21,22. Such an approach is useful, for example, when modelling intracellular ion dynamics. Ions pass through an ion channel in single file and an MD model has to be used to accurately compute the discrete, stochastic, current in the channel 65,66, while the details of the behaviour of individual ions are less important away from the channel where copy numbers may be very large. Thus, we can improve efficiency of our simulations if we allow ions to pass between regions with an explicitly modelled heat bath and a region where their trajectories are described by coarser stochastic models51.

A similar multi-resolution approach can also be designed for our illustrative dimer model. It is schematically shown in Figure 1(c), where we identify the region with explicitly simulated heat bath as $\{x \mid b\} = (b, \infty) \times R$ 2, where b is the fixed position of the boundary. We are again interested in the behaviour of the dimer in the MD model which would be considered in the full space, R3. However, we now want to replace solvent particles which are in $\{x1 < b\}$ $(-\infty, b) \times R2$ by a coarser Langevin description (1)–(4). To do that, we have to carefully consider how we handle the transfer of monomers between $\{x1 > b\}$ and $\{x1 < b\}$. In Figure 1(c), we present a twodimensional illustration of a monomer when



ISSN PRINT 2319 1775 Online 2320 7876

Research Paper © 2012 IJFANS. All Rights Reserved, Journal Volume 11, Iss 09, 2022

it intersects the interface, $\{x1 = b\}$. Such a monomer is subject to the collisions with heat bath particles on the part of its surface which lies in $\{x1 > b\}$.

This has to be compensated by using a suitable random force from {x1 < b}, so that the overall model is equivalent to (1)–(4) in the Langevin limit. Such correction terms can be derived analytically for the case of a spherical monomer in our short-range interaction heat bath and are presented in References14,54. They can be used to couple the MD model with its corresponding Langevin description, which can be further coupled with Brownian dynamics, simulated using a much larger time step14.

Mathematical analysis of multi-resolution methodologies can make use of the analysis of the model behavior close to the boundaries of the computational domain. For example, derivations of reactive (Robin) boundary conditions of macroscopic models from their corresponding microscopic descriptions67–69 can be generalized to the analysis of behaviour of molecules close to interfaces multi-resolution hvbrid in schemes21,30,31. **Analysis** of open boundaries of MD schemes (i.e. boundaries which can transfer mass, momentum and energy) can lead to further understanding of multi-resolution schemes such as AdResS and hybrid continuum-particle dynamics 70, efficient which enable simulation of biomolecules at realistic physiological conditions71.

Equations for coupled detailed/coarsegrained models can be systematically derived using Zwanzig's projection method, which has been used to address co-existence of atoms and beads (larger coarse-grained

units) the same dvnamic simulations 72.73. The equations of motion take the form of dissipative particle dynamics, which have been coupled with atomistic water simulations to design multiresolution schemes in the literature 74. Other multi-resolution methods couple atomistic water with specially designed coarse-grained water models75 or with a continuum approach35. Coupling discrete continuum approaches can also be done for different molecular species present in the system and our choice of a modelling approach for each species can be based on its relative abundance 76–78.

One of several important points which have been left out from our discussion is the discretization of time. Although illustrative simulations use the same time step for both the MD model and the Langevin description, this is not the most efficient or desirable strategy, because the MD model requires much smaller time step than the corresponding Langevin equation. There is potential to design more efficient schemes by updating the coarser description only at certain multiples of the time step which is used in the most detailed model39. This is also the case when a modeller further coarse-grains the Langevin description into a Brownian dynamics model which uses even large timesteps14.

REFERENCES

- 1. D. Rapaport, The Art of Molecular Dynamics Simulation (Cambridge University Press, 2004).
- 2. B. Leimkuhler and C. Matthews, Molecular Dynamics, Interdisciplinary Applied Mathematics, Vol. 39 (Springer, 2015).



ISSN PRINT 2319 1775 Online 2320 7876

Research Paper © 2012 IJFANS. All Rights Reserved, Journal Volume 11, Iss 09, 2022

- 3. S. Marrink, H. Risselada, S. Yefimov, D. Tieleman, and A. de Vries, Journal of Physical Chemistry B 111, 7812 (2007).
- 4. S. Yesylevskyy, L. Sch¨afer, D. Sengupta, and S. Marrink, PLoS Computational Biology 6, e1000810 (2010).
- 5. S. Riniker and W. van Gunsteren, Journal of Chemical Physics 134, 084110 (2011).
- 6. L. Darr'e, M. Machado, P. Dans, F. Herrera, and S. Pantano, Journal of Chemical Theory and Computation 6, 3793 (2010).
- 7. J. Israelachvili, Intermolecular and Surface Forces, 3rd ed. (Academic Press, Elsevier, 2011).
- 8. J. Rowlinson, Cohesion: A Scientific History of Intermolecular Forces (Cambridge University Press, 2002).
- 9. J. Lennard-Jones, Proceedings of the Royal Society of London Series A 106, 463 (1924).
- 10. J. Lennard-Jones, Proceedings of the Physical Society 43, 461 (1931).
- 11. R. Holley, Zeitschrift f'ur Wahrscheinlichkeitstheorie und verwandte Gebiete 17, 181 (1971).
- 12. D. D'urr, S. Goldstein, and J. Lebowitz, Communications in Mathematical Physics 78, 507 (1981).
- 13. J. Dunkel and P. H^{*}anggi, Physical Review E 74, 051106 (2006).
- 14. R. Erban, Proceedings of the Royal Society A 470, 20140036 (2014).
- 15. G. Ford, M. Kac, and P. Mazur, Journal of Mathematical Physics 6, 504 (1965).
- 16. R. Zwanzig, Journal of Statistical Physics 9, 215 (1973).

- 17. G. Bussi and M. Parrinello, Physical Review E 75, 056707 (2007).
- 18. D. Frenkel and B. Smit, Understanding Molecular Simulation, From Algorithms to Applications, 2nd ed. (Academic Press, Elsevier, 2002).
- 19. D. Huggins, Journal of Chemical Physicas 136, 064518 (2012).
- 20. P. Mark and L. Nilsson, Journal of Physical Chemistry A 105, 9954 (2001).

