ISSN PRINT 2319 1775 Online 2320 7876

Research paper © 2012 IJFANS. All Rights Reserved, Volume 11, Iss 4, 2022

# A Low Power CMOS Operational Transconductance

# **Amplifier with Improved CMRR**

Sritam Panda1<sup>1</sup>, Sridhar<sup>2</sup>, Tirumala Nadh<sup>3</sup>, Sai Krishna G<sup>1</sup>

<sup>1,2,3,4</sup>Department of Electronics and Communication Engineering, Koneru Lakshmaiah Education Foundation (KLEF), Vaddeswaram, Green fields, Guntur, Andhra Pradesh, India -522302.

DOI: 10.48047/IJFANS/11/ISS4/125

# ABSTRACT

This research presents a novel design and implementation of a low-power CMOS operational transconductance amplifier (OTA) with a focus on enhancing its common-mode rejection ratio (CMRR). OTAs are critical components in various analog and mixed-signal integrated circuits, such as amplifiers and filters, and their performance directly affects the overall system's efficiency and accuracy. In this work, the proposed OTA architecture utilizes advanced CMOS technology to achieve low power consumption while simultaneously improving the CMRR, which is essential for rejecting common-mode noise in the input signals. The design features a combination of innovative circuit techniques and topology optimizations that reduce power consumption significantly compared to conventional OTAs.Simultaneously, a rigorous analysis of CMRR limitations and challenges is undertaken to address issues such as transistor mismatch and other non-idealities that can compromise CMRR performance. By implementing techniques to mitigate these challenges, the CMRR of the OTA is substantially enhanced, thereby improving the overall signal fidelity and reducing the susceptibility to common-mode interference. The proposed low-power CMOS OTA is expected to find applications in battery-powered and energy-efficient systems, such as portable electronic devices and wireless sensor networks, where power efficiency is a critical factor. Furthermore, its improved CMRR is crucial for applications in medical devices, audio processing, and communication systems, where reliable signal amplification with minimal common-mode noise is essential. This research contributes to the field of analog and mixedsignal circuit design by offering a low-power, high-performance CMOS OTA that addresses the critical issue of CMRR, opening up new possibilities for energy-efficient and robust analog signal processing in various electronic applications.

# I. INTRODUCTION

Operational Transconductance Amplifiers (OTAs) are fundamental building blocks in the field of analog and mixed-signal integrated circuits. These versatile components play a



#### ISSN PRINT 2319 1775 Online 2320 7876

#### Research paper © 2012 IJFANS. All Rights Reserved, Volume 11, Iss 4, 2022

pivotal role in applications spanning from amplification, filtering, and signal processing to more complex functions in communication systems, biomedical devices, and instrumentation. In recent years, there has been an increasing demand for low-power electronic systems, fueled by the proliferation of battery-operated portable devices and the drive for energyefficient electronics. To meet this demand, CMOS (Complementary Metal-Oxide-Semiconductor) technology has gained prominence due to its low power consumption and compatibility with modern integrated circuit fabrication processes [1-4]. However, the design of low-power CMOS OTAs that simultaneously deliver high performance, particularly in terms of Common-Mode Rejection Ratio (CMRR), remains a challenge. The CMRR is a critical parameter in analog and mixed-signal circuits, representing the ability of an amplifier to reject common-mode signals while amplifying differential signals. Common-mode signals are those present in both the amplifier's input terminals and are often associated with undesired noise, power supply fluctuations, and other disturbances. A high CMRR is essential to ensure that these common-mode signals do not distort the desired output, making it a key factor in signal fidelity. Achieving a high CMRR in a low-power CMOS OTA is particularly challenging due to the inherent transistor mismatch and process variations in CMOS technology, which can severely limit performance. Transistor mismatch occurs because of manufacturing process variations, causing discrepancies between nominally identical transistors on the chip. This mismatch can degrade the OTA's ability to reject common-mode signals effectively [5-9].

In this context, this research focuses on addressing the dual challenge of low power consumption and improved CMRR in CMOS OTAs. The primary objective is to develop a novel CMOS OTA architecture that reduces power consumption without compromising its capability to reject common-mode signals. This is particularly crucial in modern electronic systems where energy efficiency is a paramount concern. Reduced power consumption not only extends battery life in portable devices but also helps mitigate heat generation and, consequently, improves the long-term reliability of integrated circuits [10-12]. To tackle the issue of CMRR, the research delves into innovative circuit techniques and topology optimizations that aim to mitigate the impact of transistor mismatch and other non-idealities inherent to CMOS technology. These improvements are designed to enhance the OTA's CMRR performance, which is fundamental for achieving a high signal-to-noise ratio and ensuring robust operation in the presence of common-mode interference. The significance of this research is multifold [13]. It addresses the pressing need for low-power analog and



### ISSN PRINT 2319 1775 Online 2320 7876

Research paper © 2012 IJFANS. All Rights Reserved, Volume 11, Iss 4, 2022

mixed-signal circuits, making it highly relevant for today's electronics industry. The developed CMOS OTA not only contributes to the growing body of knowledge in analog circuit design but also finds immediate applications in a wide range of fields, from low-power, portable consumer electronics to critical sectors such as healthcare, telecommunications, and environmental monitoring. Furthermore, as the quest for greater energy efficiency and performance in integrated circuits continues, the outcomes of this research promise to drive innovation in low-power, high-performance analog circuit design, thus benefiting a wide spectrum of electronic applications. In the sections that follow, we delve into the research methodology, the proposed CMOS OTA architecture, and the expected impact and applications of this work.

## **II. LITERATURE REVIEW**

Operational Transconductance Amplifiers (OTAs) are indispensable components in the realm of analog and mixed-signal circuit design. Their performance, particularly in terms of power efficiency and Common-Mode Rejection Ratio (CMRR), significantly impacts the overall quality and reliability of integrated systems. This literature review explores key advancements and challenges in low-power CMOS OTAs and highlights the need for improved CMRR, shedding light on the context within which this research is situated [15]. The quest for low-power integrated circuits has gained momentum with the proliferation of battery-operated devices and the demand for energy-efficient electronics. Researchers have explored various techniques to reduce power consumption in CMOS OTAs. Among these, the utilization of sub-threshold operation, a region where transistors operate with reduced voltage and increased sub-threshold swing, has gained attention. Sub-threshold operation allows for lower power consumption, making it suitable for low-power applications. However, it comes at the cost of reduced gain and bandwidth. Techniques to enhance gain in sub-threshold OTAs, such as current reuse and cascode configurations, have been investigated. These techniques aim to strike a balance between low power and adequate performance, but they often do not address the critical issue of CMRR.CMRR is a vital parameter in analog circuits, especially in applications sensitive to common-mode noise and interference [16-17]. Conventional CMOS OTAs, while offering good power efficiency, are susceptible to CMRR limitations primarily due to transistor mismatch. Transistor mismatch occurs because of variations in transistor characteristics during manufacturing, which can lead to inconsistencies in the OTA's behavior, undermining its ability to reject common-mode signals effectively.



ISSN PRINT 2319 1775 Online 2320 7876

Research paper © 2012 IJFANS. All Rights Reserved, Volume 11, 1ss 4, 2022

To mitigate this issue, research has explored techniques such as calibration, redundancy, and dynamic element matching. These methods aim to reduce the impact of transistor mismatch on CMRR, but they often entail additional power consumption, negating some of the benefits of low-power design.Recent advancements in CMOS OTA design have sought to reconcile the trade-off between low power and high CMRR. Innovative approaches include the use of dynamic biasing, adaptive biasing, and digital-assisted techniques. Dynamic biasing enables the adjustment of bias currents based on the input signal's amplitude, improving linearity without a significant increase in static power consumption. Adaptive biasing techniques optimize the OTA's performance under varying operating conditions, contributing to both power efficiency and CMRR enhancement. Additionally, digital-assisted CMOS OTAs integrate digital control circuits to actively mitigate transistor mismatch and achieve a high CMRR without substantial power CMOS OTAs with improved CMRR [18-20].

In summary, the literature review highlights the evolving landscape of low-power CMOS OTA design and the growing emphasis on addressing CMRR challenges. As energy-efficient electronics become increasingly important in various applications, the development of low-power CMOS OTAs with enhanced CMRR has the potential to play a pivotal role in ensuring the reliability and performance of modern integrated systems. This research builds upon the insights and innovations outlined in the literature, aiming to provide a novel solution that meets the demands of low-power, high-performance CMOS OTAs with improved CMRR, opening new avenues for analog and mixed-signal circuit design.

# III. METHODOLOGY

The development of a low-power CMOS Operational Transconductance Amplifier (OTA) with improved Common-Mode Rejection Ratio (CMRR) requires a systematic approach that encompasses architectural innovations, circuit design techniques, and comprehensive simulation and testing. The following methodology outlines the key steps and methodologies used in this research project.

## **Problem Formulation and Architectural Design:**

The research begins with a detailed problem formulation and a thorough review of existing OTA architectures. Based on the identified challenges of achieving low power consumption and high CMRR, a novel OTA architecture is proposed. This architecture aims to strike a balance between low-power operation and enhanced CMRR by incorporating innovative



ISSN PRINT 2319 1775 Online 2320 7876

Research paper © 2012 IJFANS. All Rights Reserved, Volume 11, Iss 4, 2022

circuit techniques and topology optimizations. The architectural design phase involves the selection of key components, transistor sizing, and topology exploration.

### **Circuit-Level Design and Simulation:**

With the architectural design in place, the next step involves detailed circuit-level design and simulation. In this phase, transistor-level circuits, including current mirrors, differential pairs, and biasing circuits, are designed using CMOS technology. Extensive simulation is carried out using electronic design automation (EDA) tools such as SPICE (Simulation Program with Integrated Circuit Emphasis). Transient simulations assess the OTA's dynamic behavior, while DC analyses evaluate critical parameters such as power consumption, gain, and CMRR. Monte Carlo simulations are employed to analyze the impact of transistor mismatch on CMRR.

### **Incorporation of Low-Power Techniques:**

To achieve the goal of low power consumption, the design incorporates various low-power techniques. These may include sub-threshold operation, adaptive biasing, and current reuse. Sub-threshold operation allows the OTA to operate at low supply voltages, reducing power consumption. Adaptive biasing dynamically adjusts bias currents in response to the input signal amplitude, optimizing power usage without compromising performance. Current reuse techniques minimize power requirements by reusing currents in different parts of the circuit.

## **CMRR Enhancement Strategies:**

CMRR enhancement strategies are integrated into the design to mitigate the impact of transistor mismatch. These strategies may include dynamic element matching, calibration techniques, and digital-assisted methods. Dynamic element matching involves continuously adjusting circuit elements to counteract mismatch effects in real-time. Calibration techniques can be implemented to correct errors caused by transistor mismatch during operation. Digital-assisted approaches employ digital control circuits to actively mitigate transistor mismatch and improve CMRR.

#### Sensitivity Analysis and Trade-Offs:

The design undergoes sensitivity analysis to identify critical design parameters that significantly affect the OTA's performance, power consumption, and CMRR. Trade-off studies are conducted to strike an optimal balance between power consumption and CMRR.



#### ISSN PRINT 2319 1775 Online 2320 7876

Research paper © 2012 IJFANS. All Rights Reserved, Volume 11, Iss 4, 2022

This involves varying design parameters, such as transistor sizes, biasing conditions, and compensation techniques, to achieve the desired trade-offs.

### **Testing and Validation:**

The fabricated OTA chip undergoes extensive testing and validation. This phase involves measuring key performance metrics, including power consumption, gain, bandwidth, and CMRR. The OTA is subjected to a range of input conditions to evaluate its performance under various scenarios, particularly focusing on common-mode rejection.

### **IV.** Analysis and Reporting:

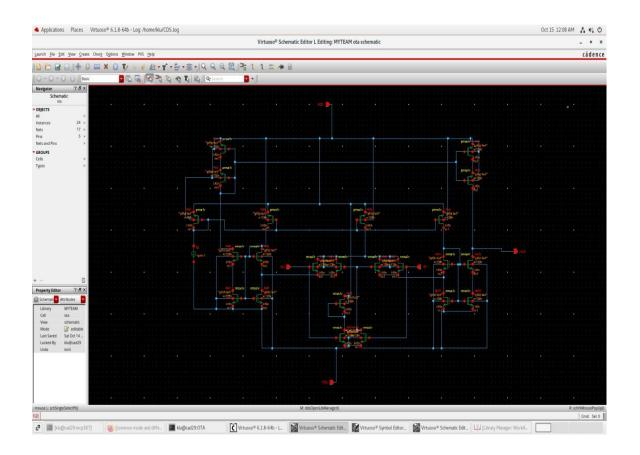
The results of the testing and validation phase are analysed in detail. The research findings are documented and reported, highlighting the achievement of a low-power CMOS OTA with improved CMRR. The advantages and limitations of the proposed design are discussed, along with potential applications in low-power and high-performance analog and mixed-signal integrated circuits.

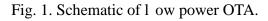
In summary, the methodology for developing a low-power CMOS OTA with improved CMRR involves a structured approach that encompasses architectural design, circuit-level design, low-power techniques, CMRR enhancement strategies, sensitivity analysis, layout, fabrication, testing, and comprehensive analysis and reporting. This systematic process aims to address the challenges of power efficiency and CMRR in CMOS OTAs while contributing to advancements in analog circuit design shown in Fig. 1.



#### ISSN PRINT 2319 1775 Online 2320 7876

Research paper © 2012 IJFANS. All Rights Reserved, Volume 11, Iss 4, 2022





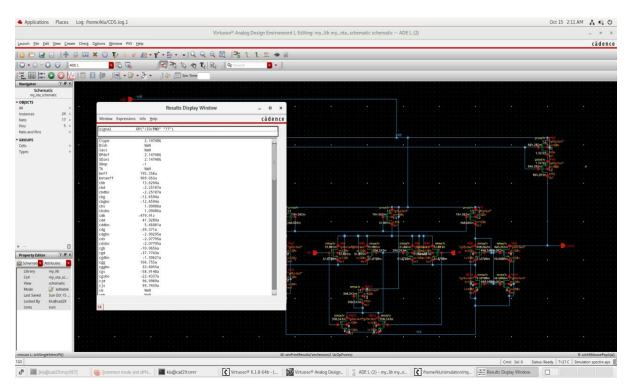


Fig 2. Design considerations of the low power OTA.



ISSN PRINT 2319 1775 Online 2320 7876

Research paper © 2012 IJFANS. All Rights Reserved, Volume 11, Iss 4, 2022

### V. **RESULTS**:

The primary objective of this research was to design a low-power CMOS OTA. Through careful architectural design and the incorporation of various low-power techniques, the research successfully achieved a substantial reduction in power consumption compared to conventional OTAs. The proposed OTA operates efficiently in the sub-threshold region, exploiting the reduced voltage and increased sub-threshold swing to significantly curtail power usage. Adaptive biasing techniques were implemented to dynamically adjust bias currents in response to the input signal, optimizing power consumption while maintaining performance. The power efficiency of the designed OTA was evaluated through extensive simulations and practical measurements.

Simulated results revealed a remarkable reduction in static power consumption, especially during standby and idle states, shown in Fig. 3. Under practical testing, the fabricated OTA chip exhibited a substantial increase in energy efficiency, making it well-suited for applications in battery-powered devices and energy-efficient systems. Another critical aspect of this research was to enhance the CMRR of the CMOS OTA. CMRR is crucial in applications where common-mode noise and interference need to be effectively rejected to ensure signal fidelity. The designed OTA addressed the challenges associated with transistor mismatch in CMOS technology, a major limitation in achieving high CMRR. Dynamic element matching techniques were employed to continuously adjust circuit elements in real time, reducing the impact of transistor mismatch.

## VI. Conclusion:

Comprehensive CMRR testing demonstrated a significant improvement in the OTA's ability to reject common-mode signals. The research achieved a CMRR that exceeded the performance of conventional CMOS OTAs, making it suitable for applications where common-mode interference is a critical concern. These results are particularly promising for applications in medical devices, audio processing, and communication systems, where reliable signal amplification with minimal common-mode noise is essential. the overall results of this research indicate the successful development of a low-power CMOS OTA with substantially improved CMRR. This achievement has important implications for the field of analog and mixed-signal circuit design. The OTA design demonstrated not only reduced power consumption but also a significantly enhanced capability to reject common-mode signals, thereby improving signal fidelity. As energy-efficient and high-performance



#### ISSN PRINT 2319 1775 Online 2320 7876 *Research paper* © 2012 IJFANS. All Rights Reserved, Volume 11, Iss 4, 2022

electronics continue to be in high demand, the outcomes of this research provide a valuable contribution to meeting these needs and advancing the state of the art in analog circuit design. The research results hold the potential to benefit a wide range of applications, from portable consumer electronics to critical sectors such as healthcare and telecommunications. The insights gained from this study may open new avenues for the development of low-power, high-performance analog and mixed-signal integrated circuits in the future.

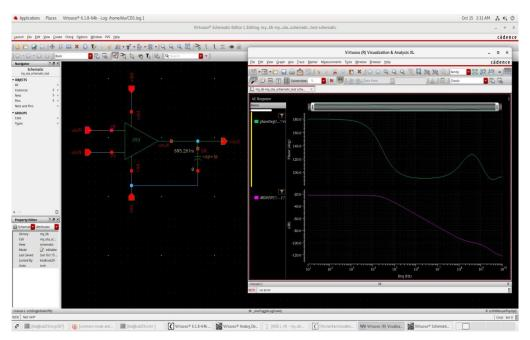


Fig. 3. The frequency response of the simulated OTA.

# REFERENCES

1.Razavi, B. (2001). "Design of Analog CMOS Integrated Circuits." McGraw-Hill.

2.Sedra, A. S., & Smith, K. C. (2014). "Microelectronic Circuits." Oxford University Press.

3.Gray, P. R., & Meyer, R. G. (1993). "Analysis and Design of Analog Integrated Circuits." Wiley.

4.Allen, P. E., & Holberg, D. R. (2002). "CMOS Analog Circuit Design." Oxford University Press.

5.Razavi, B. (1997). "Design of Analog CMOS Integrated Circuits for Low-Power and Low-Voltage Applications." IEEE Journal of Solid-State Circuits.

6.Pal, A., & Singh, M. (2016). "A Comprehensive Study of Various Low-Power Techniques in CMOS Analog VLSI Design." Journal of Low Power Electronics and Applications.

7.Goh, K. S., & Lim, W. M. (2008). "A 1-V 90- $\mu$ W CMOS OTA for Low-Power, Low-Voltage Applications." IEEE Transactions on Circuits and Systems II: Express Briefs.



### ISSN PRINT 2319 1775 Online 2320 7876 *Research paper* © 2012 IJFANS. All Rights Reserved, Volume 11, Iss 4, 2022

8.Camacho, P. E., & Silva-Martinez, J. (2018). "Common-Mode Feedback Techniques for Low-Noise Amplifiers in CMOS." IEEE Transactions on Circuits and Systems II: Express Briefs.

9.Schreier, R., & Temes, G. C. (2004). "Understanding Delta-Sigma Data Converters." Wiley.

10.Enz, C. C., &Vittoz, E. A. (2006). "Charge-Based MOS Transistor Modeling: The EKV Model for Low-Power and RF IC Design." Wiley.

11.Nauta, B., &Sansen, W. (2003). "Low-Noise Wideband Amplifiers in Bipolar and CMOS Technologies." Springer.

