Research paper

© 2012 IJFANS. All Rights Reserved, UGC CARE Listed (Group -I) Journal Volume 10, Iss 3, 2021

# Solar box cooker analysis with Fourier series and fuzzfication with economic studies

N.Abiram

Research Centre for Solar Energy, Department of Physics, Koneru Lakshmaiah Education Foundation, Green Fields, Guntur District, Vaddeswaram, Andhra Pradesh 522502, India

### Abstract

In order to support the fuzzy inference, a cooking process was also done. According to the study, it is possible to simulate the suggested system using fuzzy logic modeling & Fourier series analysis in a variety of climates that are similar to the climate in Chennai. Strong relationship exists between Pt levels and CO2 emission mitigation. The overall efficiency was found to be 38.99% while the oil was at temperature and 52.6% when the water was boiling.

### Introduction

Thamizharasu et al [1] experimentally investigate the stepped solar cooker with adaptive control method. Researchers used the nanolayer of SiO<sub>2</sub>/TiO<sub>2</sub> with different volume fractions. They attained the 37.69% (10%) and 49.21% (15%) of coating materials. Palanikuamr et al.[2] compare the act of different type solar box cookers (waste cooking oil and C<sub>4</sub>H<sub>4</sub>O<sub>3</sub>, MgAl<sub>2</sub>O<sub>4</sub>/Ni/Fe<sub>2</sub>O<sub>3</sub>-PCM, without NPCM). The thermal image processing and mathematical method explains, the bar plate attained the high temperature of 164.12 °C by using the effect of nanocomposite PCM. Palanikumar et al. [3] have been studied cooker perfomance by means of fuzzy and fourier theorems with differnt types (low, middle, High) [4]. The food stuffiness is examined by the themal image process, [5] it explains the cooker achieves productivity up to 7.6%

Research paper

© 2012 IJFANS. All Rights Reserved, UGC CARE Listed (Group -I) Journal Volume 10, Iss 3, 2021



Fig-1 Experiment of cooker.

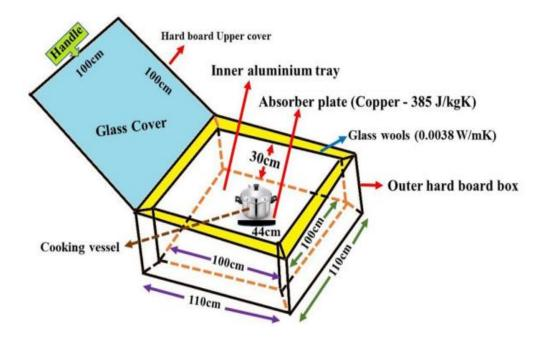
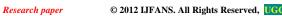
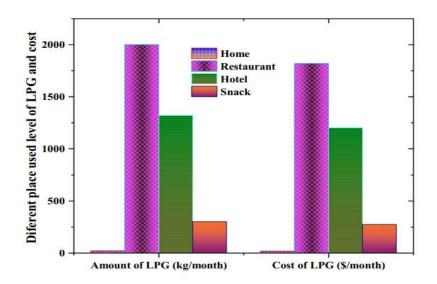


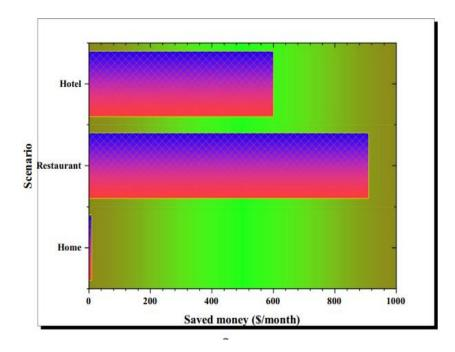
Fig - 2 Schematic diagram



© 2012 LJFANS. All Rights Reserved, UGC CARE Listed (Group -I) Journal Volume 10, Iss 3, 2021



# Fig 3 Amount LPG analysis



## Fig 4 cost analysis (\$)



© 2012 IJFANS. All Rights Reserved, UGC CARE Listed (Group -I) Journal Volume 10, Iss 3, 2021

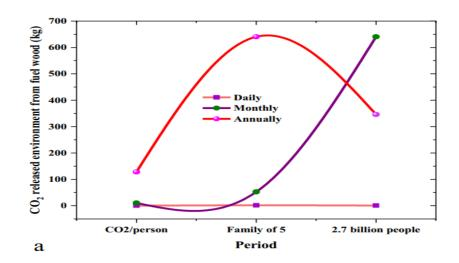


Fig 5 CO<sub>2</sub> release rate

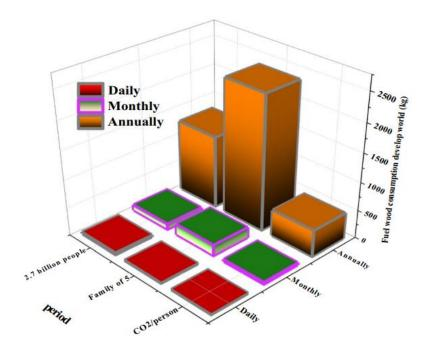


Fig - 6 Fuel wood utilization



© 2012 IJFANS. All Rights Reserved, UGC CARE Listed (Group -I) Journal Volume 10, Iss 3, 2021

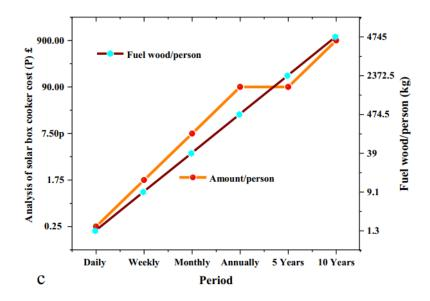


Fig 7. Cost analysis

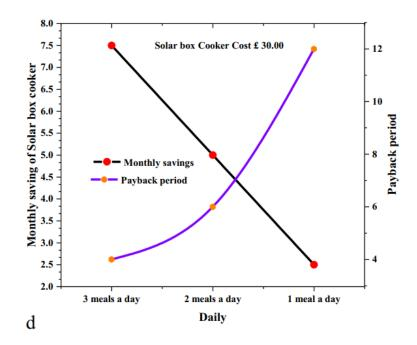


Fig. 8 Payback period

Research paper

© 2012 IJFANS. All Rights Reserved, UGC CARE Listed ( Group -I) Journal Volume 10, Iss 3, 2021

### Conclusion

• The vital factors that affect the heat of cooking flame are solar radiation; base cooking containers; and lid cooking vessels.

• Total efficiency is 52.6% while using water as the cooking medium. When cooking with oil, or frying, the overall efficiency is 38.99%.

### Reference

- [1] G Palanikumar, S Shanmugan, V Chithambaram. Solar cooking thermal image processing applied to time series analysis of fuzzy stage and inconsiderable Fourier transform method. Materials today proceedings Volume 34, Part 2, 2021, Pages 460-468 https://doi.org/10.1016/j.matpr.2020.02.664
- [2] Saba, S. S., Sreelakshmi, D., Kumar, P. S., Kumar, K. S., & Saba, S. R. (2020). Logistic regression machine learning algorithm on MRI brain image for fast and accurate diagnosis. International Journal of Scientific and Technology Research, 9(3), 7076-7081.
- [3] Saikumar, K. (2020). RajeshV. Coronary blockage of artery for Heart diagnosis with DT Artificial Intelligence Algorithm. Int J Res Pharma Sci, 11(1), 471-479.
- [4] Saikumar, K., Rajesh, V. (2020). A novel implementation heart diagnosis system based on random forest machine learning technique International Journal of Pharmaceutical Research 12, pp. 3904-3916.
- [5] Raju, K., Pilli, S. K., Kumar, G. S. S., Saikumar, K., & Jagan, B. O. L. (2019). Implementation of natural random forest machine learning methods on multi spectral image compression. Journal of Critical Reviews, 6(5), 265-273.