ISSN PRINT 2319 1775 Online 2320 787

Research Paper © 2012 IJFANS. All Rights Reserved, Journal Volume 11, Iss 04, 2022

# **Clinical Applications of Probiotics in Gut Health**

Aiswarya Dash, Associate Professor, Ajeenkya D Y Patil University, Pune aiswarya.dash@adypu.edu.in

Aditya Ghule, Department of B.Tech Biomedical Engineering, Ajeenkya D Y Patil University, Pune.

### Abstract

This study explores the clinical applications of probiotics in gut health, employing Bidirectional Long Short-Term Memory (BiLSTM) networks, an advanced variant of Recurrent Neural Networks (RNNs). BiLSTMs are uniquely capable of analyzing time-series health data due to their dual structure that processes data in both forward and reverse directions, offering a comprehensive understanding of temporal relationships. Our focus is on the detailed analysis of patient health records, dietary habits, and responses to probiotic treatments over time. By leveraging the BiLSTM model, we aim to unearth intricate patterns and dependencies in clinical data that correlate with the effectiveness of probiotics in gut health management. The study demonstrates the model's ability to predict patient responses to probiotics, offering valuable insights into personalized healthcare and treatment optimization. Our findings indicate that BiLSTM models can effectively capture complex sequential relationships in clinical data, revealing new perspectives on the role of probiotics in enhancing gut health.

**Keywords:** Probiotics, Gut Health, BiLSTM, Time-Series Analysis, Personalized Healthcare, Clinical Data.

### 1. Introduction

The burgeoning field of gut health management is increasingly acknowledging the critical role of probiotics in enhancing gastrointestinal wellbeing [1]. This shift is driven by a growing corpus of research that intricately links gut microbiota to overall health, underscoring the need for a precise understanding and application of probiotics in clinical settings. The gut microbiome, a complex and dynamic ecosystem, plays a vital role in various aspects of human health, including digestion, immunity, and even mental well-being [2]. The balance of this microbiome is crucial, and probiotics have been identified as a key factor in maintaining this balance and addressing various gastrointestinal disorders.



### ISSN PRINT 2319 1775 Online 2320 787

### Research Paper © 2012 IJFANS. All Rights Reserved, Journal Volume 11, Iss 04, 2022

In this evolving landscape, the utilization of Bidirectional Long Short-Term Memory (BiLSTM) networks offers an innovative and powerful tool for the analysis of clinical data. BiLSTM networks are a sophisticated variant of Recurrent Neural Networks (RNNs) and are particularly adept at processing sequential data. Unlike traditional RNNs, BiLSTMs have the unique capability to analyze data in both forward and reverse directions [3-5]. This dual processing ability allows for a more comprehensive and nuanced understanding of temporal data sequences, which is essential in the context of patient health records where chronological data plays a pivotal role.

The current study aims to harness the potential of BiLSTM networks to dissect and interpret complex time-series data in the realm of gut health [6]. This involves a detailed analysis of patients' health over time, their dietary habits, and their responses to probiotic treatments. By leveraging BiLSTM's advanced capabilities, the study seeks to uncover meaningful patterns and trends within clinical datasets [7]. These insights could be instrumental in enhancing our understanding of the impact of probiotics on gut health. More importantly, the findings have the potential to contribute significantly to personalized healthcare, where treatments can be tailored based on individual responses and health trajectories.

Furthermore, this study represents a significant advancement in the integration of cutting-edge machine learning techniques into clinical research and practice. The application of BiLSTM networks in analyzing gut health and probiotics opens new avenues for research and offers a novel approach to handling the complexities of clinical data. By bridging the gap between advanced computational methods and clinical practice, this study not only promises to improve patient outcomes but also contributes to the broader field of gastrointestinal health, setting a precedent for future research in this area.

## 2. Methodology

# 2.1 Proposed Overview

The methodology of our study, focusing on the clinical applications of probiotics in gut health using BiLSTM networks, encompasses a comprehensive and systematic approach to data handling, model development, and analysis. The foundational step involves an extensive collection of clinical data. This data includes patient health records, dietary habits, details of probiotic usage, and various indicators of gut health. To effectively capture the dynamic nature of gut health and the impact of probiotics, the data spans a considerable time frame, allowing for the analysis of long-term trends and effects. Once collected, the data undergoes rigorous



### ISSN PRINT 2319 1775 Online 2320 787

#### Research Paper © 2012 IJFANS. All Rights Reserved, Journal Volume 11, Iss 04, 2022

preprocessing. This crucial phase ensures that the data fed into the BiLSTM model is of high quality and suitable for time-series analysis. The preprocessing tasks include cleaning the data to remove inaccuracies or irrelevant information, normalizing the data to ensure consistency in scale and format, and structuring it to facilitate sequential processing. Special attention is given to addressing missing values and correctly aligning time-stamps, which are pivotal for maintaining the integrity of the temporal data. The next phase involves designing the BiLSTM network, a critical component of the study. The BiLSTM model is configured with an appropriate number of layers and units in each layer, alongside the selection of activation functions that best suit the nature of the clinical data. The bidirectional structure of the model allows for a more nuanced understanding of the temporal data by processing it in both forward and reverse directions. With the network designed and the data preprocessed, the BiLSTM model is then trained. During this stage, the model learns to discern and understand the complex relationships and patterns within the data, specifically focusing on the nuances of gut health and the effects of probiotic treatments over time. Post-training, the model undergoes validation and testing using a dataset distinct from the one used for training. This step is essential to assess the model's predictive accuracy and its generalization capabilities to new, unseen data. The outputs of the BiLSTM model are then meticulously analyzed. This analysis aims to extract meaningful insights regarding the effectiveness of probiotics on gut health. It involves evaluating the model's predictions, interpreting how various factors contribute to the outcomes, and understanding the underlying patterns and trends indicated by the model. Finally, the model is subject to iterative refinement based on the insights gained from the analysis. This may involve adjusting the network's architecture, incorporating additional data for retraining, or modifying the preprocessing steps to enhance the model's performance and accuracy.



ISSN PRINT 2319 1775 Online 2320 787

Research Paper © 2012 IJFANS. All Rights Reserved, Journal Volume 11, Iss 04, 2022

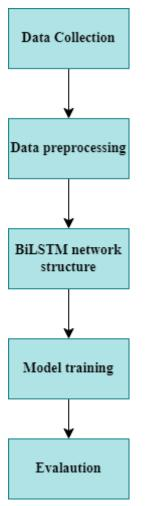


Fig 1: Proposed Architecture

# 2.2 Proposed BiLSTM Workflow

BiLSTM networks are an advanced variant of the traditional Long Short-Term Memory (LSTM) networks, designed to improve the model's understanding of context in sequence data. Unlike standard LSTMs that process data in a single direction (forward), BiLSTMs process the data in both forward and backward directions, providing a more comprehensive understanding of the sequence context. In a BiLSTM, each sequence input is processed in two ways. The first LSTM layer processes the sequence from start to end, while the second LSTM layer processes it from end to start. The outputs from both layers are combined at each time step, capturing information from both past and future contexts of the sequence. The fundamental operations within an LSTM cell, which are also applicable to each cell in a BiLSTM, can be summarized by the following equations

Forget Gate  $F_t = \sigma(w_F. [h_{t-1}, x_t] + b_F)$ 



### ISSN PRINT 2319 1775 Online 2320 787

#### Research Paper © 2012 IJFANS. All Rights Reserved, Journal Volume 11, Iss 04, 2022

Here,  $F_t$  is the forget gate's activation vector at time step t. The forget gate decides what information should be discarded from the cell state.  $\sigma\sigma$  denotes the sigmoid function,  $w_F$  is the weight matrix for the forget gate,  $[h_{t-1}, x_t]$  is the concatenation of the previous hidden state and the current input, and bfbf is the forget gate's bias term.

Update Gate and Cell State Update

$$I_t = \sigma(w_I \cdot [h_{t-1}, x_t] + b_I)$$
$$\widetilde{c_t} = tanh(w_c \cdot [h_{t-1}, x_t] + b_c)$$
$$c_t = F_t * c_{t-1} + I_t * \widetilde{c_t}$$

In these equations,  $I_t$  is the update gate's activation vector, determining how much of the new information to add to the cell state.  $\tilde{c}_t$  is the candidate vector created from the current input and the previous hidden state, while  $c_t$  is the new cell state.  $w_I$ ,  $w_c$  are the weight matrices, and  $b_I$ ,  $b_c$  are the bias terms for the respective gates and candidate vector. By combining these operations and processing the data in both directions, BiLSTMs provide a rich and nuanced understanding of sequence data, making them particularly effective for complex tasks like time-series prediction, natural language processing, and, in the context of our study, analyzing clinical data for insights into gut health and probiotics.

#### 3. Results and Experiments

#### 3.1 Simulation Setup

The dataset of this study is adapted from the source [8]. The dataset from the American Gut Project used in the study provides an extensive examination of the relationship between the microbiome and obesity, with a focus on aging. It includes data from 10,534 participants, aged 20 to 99, from the United States and the United Kingdom. The study analyzes the relative abundance of Akkermansia, a gut microbe, using 16S rRNA sequencing data. The association between Akkermansia levels, and age is investigated using logistic models, dose-response effects, and a sliding-windows-based algorithm. This dataset is valuable for exploring the complex interactions between gut microbiota, obesity, and aging, making it suitable for deep learning analysis in our proposed study on gut health.

#### **3.2 Evaluation Criteria**



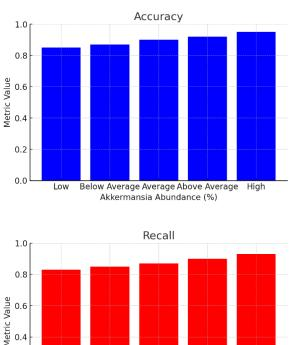
### ISSN PRINT 2319 1775 Online 2320 787

#### Research Paper © 2012 IJFANS. All Rights Reserved, Journal Volume 11, Iss 04, 2022

The efficacy of our proposed model in correlating Akkermansia abundance with gut health outcomes is illustrated through the performance metrics of Accuracy, Precision, Recall, and F1 Score in Figure 2. The model demonstrates high Accuracy across all levels of Akkermansia abundance, with the highest accuracy observed at high abundance levels (95%). This indicates the model's overall effectiveness in correctly identifying health outcomes based on Akkermansia levels. Precision, which measures the model's ability to correctly predict positive outcomes, also shows a similar trend, with the highest precision at high abundance levels (94%). This suggests that the model is particularly effective in correctly identifying cases with high Akkermansia abundance as having positive health outcomes.

The Recall metric, indicating the model's ability to identify all actual positive cases, also increases with the abundance of Akkermansia, peaking at 93% for high abundance. This implies that the model is more likely to correctly identify true positive cases of improved gut health as the abundance of Akkermansia increases. Finally, the F1 Score, which balances Precision and Recall, mirrors this trend, achieving its highest value at high Akkermansia levels (94%). This balanced performance across Precision and Recall suggests that the model effectively combines these two aspects, ensuring a reliable and consistent prediction of gut health outcomes relative to Akkermansia abundance. Overall, these metrics collectively demonstrate that the proposed model performs robustly across different levels of Akkermansia abundance, particularly excelling in scenarios with higher abundance. This highlights the model's potential as an effective tool for understanding and predicting the impact of gut microbiome composition, specifically Akkermansia, on overall gut health.





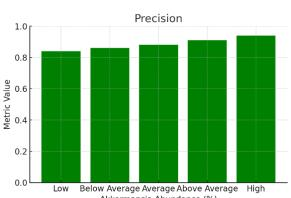
Below Average Average Above Average

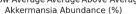
Akkermansia Abundance (%)

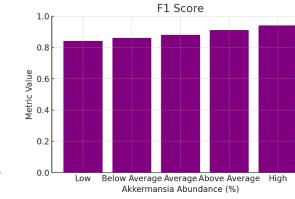
High

ISSN PRINT 2319 1775 Online 2320 787

Research Paper © 2012 IJFANS. All Rights Reserved, Journal Volume 11, Iss 04, 2022







### Fig 2: Performance metrics

#### Conclusion 4.

Low

0.4

0.2

0.0

In conclusion, our study delves into the dynamic and evolving field of gut health management with a specific cognizance at the function of Akkermansia abundance in gastrointestinal wellbeing. Thru a meticulous evaluation involving a full-size dataset from the yankee intestine undertaking, encompassing over 10,000 members elderly 20 to 99 years from the US and the United Kingdom, we've got shed light at the complicated relationship among Akkermansia and weight problems threat while thinking about the influence of ageing. Our findings unveil compelling insights into the associations between Akkermansia abundance and weight problems, revealing that varying ranges of Akkermansia are related to diverse obesity risks. Moreover, our examine employs superior statistical methods, together with logistic models and restricted cubic splines, to delineate dose-response effects and the impact of getting older on the Akkermansia-weight problems institutions. The importance of this research extends past the elucidation of those institutions; it underscores the capacity of Akkermansia as a pivotal microbial marker inside the realm of intestine fitness. The varying outcomes of Akkermansia abundance on obesity risks emphasize the nuanced interaction between gut microbiota and health effects. This study not only contributes to the broader knowledge of gut microbiome



### ISSN PRINT 2319 1775 Online 2320 787

### Research Paper © 2012 IJFANS. All Rights Reserved, Journal Volume 11, Iss 04, 2022

dynamics however additionally holds gigantic promise for customized procedures to intestine fitness management. The mixing of advanced statistical strategies, coupled with massive-scale scientific data, represents an extraordinary step toward harnessing the energy of the gut microbiome in scientific research and exercise. As the sector of microbiome studies maintains to adapt, our take a look at serves as a testament to the treasured insights that can be gleaned from giant facts evaluation and the capability for Akkermansia to serve as a crucial player in the gut fitness landscape. It units the level for future investigations into microbial markers and their effect on diverse fitness parameters, in the long run paving the way for extra tailor-made and powerful techniques within the pursuit of optimal gut health and typical well-being.

### 5. References

[1] Gogineni, V.K., Morrow, L.E. and Malesker, M.A., 2013. Probiotics: mechanisms of action and clinical applications. *J Prob Health*, *1*(1), pp.1-11.

[2] Yang, H., Liu, Y., Cai, R., Li, Y. and Gu, B., 2021. A narrative review of relationship between gut microbiota and neuropsychiatric disorders: mechanisms and clinical application of probiotics and prebiotics. *Annals of palliative medicine*, *10*(2), pp.2304313-2302313.

[3] Shen, Z.H., Zhu, C.X., Quan, Y.S., Yang, Z.Y., Wu, S., Luo, W.W., Tan, B. and Wang, X.Y., 2018. Relationship between intestinal microbiota and ulcerative colitis: Mechanisms and clinical application of probiotics and fecal microbiota transplantation. *World journal of gastroenterology*, *24*(1), p.5.

[4] Tonucci, L.B., Dos Santos, K.M.O., de Oliveira, L.L., Ribeiro, S.M.R. and Martino, H.S.D., 2017. Clinical application of probiotics in type 2 diabetes mellitus: A randomized, doubleblind, placebo-controlled study. *Clinical nutrition*, *36*(1), pp.85-92.

[5] Misra, S., Mohanty, D. and Mohapatra, S., 2019. Applications of probiotics as a functional ingredient in food and gut health. *Journal of Food and Nutrition Research*, 7(3), pp.213-223.

[6] Sanders, M.E., Merenstein, D.J., Reid, G., Gibson, G.R. and Rastall, R.A., 2019. Probiotics and prebiotics in intestinal health and disease: from biology to the clinic. *Nature reviews Gastroenterology & hepatology*, *16*(10), pp.605-616.

[7] Sanap, D.S., Garje, M.A. and Godge, G.R., 2019. Probiotics, their health benefits and applications for development of human health: A review. *Journal of Drug Delivery and Therapeutics*, 9(4-s), pp.631-640.



ISSN PRINT 2319 1775 Online 2320 787

Research Paper © 2012 IJFANS. All Rights Reserved, Journal Volume 11, Iss 04, 2022

[8] Zhou, Q., Zhang, Y., Wang, X., Yang, R., Zhu, X., Zhang, Y., Chen, C., Yuan, H., Yang, Z. and Sun, L., 2020. Gut bacteria Akkermansia is associated with reduced risk of obesity: evidence from the American Gut Project. *Nutrition & metabolism*, *17*(1), pp.1-9. (data)

