Research paper © 2012 IJFANS. All Rights Reserved, UGC CARE Listed (Group -I) Journal Volume 8, Issue 3, 2019

IMPRESSION OF UNORGANIZED RETAILERS TOWARDS B2B WHOLESALERS - METRO AND BEST PRICE

Ankita Tiwari,

Department of Engineering Mathematics, College of Engineering, Koneru Lakshmaiah Education Foundation, Vaddeswaram, AP, India.

ABSTRACT

Retailing stands as a pivotal industry in India, serving as a major employment source and witnessing rapid growth. Global giants such as Wal-Mart and Metro, alongside domestic players like Reliance and Aditya Birla Group, contribute to the evolving retail landscape. Organized retailing gains prominence, offering future enhancements. The presence of megaretailers like "Best Price" (e.g., Wal-Mart) holds potential benefits for local communities, including job opportunities, cost-effective supplies, and increased GDP. The entry of major players like Wal-Mart has positively impacted B2B business trends, evident in the expansion of Best Price and Metro in various Indian cities. This article focuses on the perceptions, buyer-seller relationships, and repurchase intentions within wholesale malls, emphasizing the positive retailer awareness of Best Price and Metro. Retailers prioritize these establishments due to factors such as cost-effectiveness, product availability in bulk, and familiarity with the brands...

INTRODUCTION.

The Indian retail area is seeing huge development with the changing socioeconomics and an expansion in the personal satisfaction of urban individuals. Retail Sector is the most blasting area in the Indian economy. Compelling valuing strategies are the best aggressive conduct for little dealers in threatening situations. Fulfilling particular markets gave off an impression of being the best focused conduct. With the passage of large players like Wal-Mart and Metro, the B2B section has indicated positive patterns in the ongoing occasions. Our advanced world is unpredictable, as is the business world. There are numerous things that impact the conduct of the purchaser. These impacts can be religion, ethnic gathering, social class, age, sex, values, and so forth. Be that as it may, what is much more significant than the various upgrades itself is the way shoppers see, process, decipher and store the boosts. This work will portray what

Research paper © 2012 IJFANS. All Rights Reserved, UGC CARE Listed (Group -I) Journal Volume 8, Issue 3, 2019 observation is, the manner by which purchasers see and how this plan can be utilized by advertisers.

"In the event that you don't gauge it, at that point you can't oversee it!"

Toward the start of the 21st century it is generally acknowledged that current Customer Relationship Management (CRM) arrangements have a lot of opportunity to get better. Buyer is the person who purchases an item or administration and utilizations its total advantages by utilization. Resealing of items or administrations isn't the obligation of a buyer. Showing conduct by buyer while knowing, assessing and acquiring an item all in all we call it as customer conduct. The central point that influence the buyer conduct are land, demographical, mental and social. B2B model otherwise called Business to Business model is the one whose shoppers and venders are specialty units.

Universal and Indian retail part is seeing one of the most frenzied Marketing exercises everything being equal. The organizations are battling to win the hearts of buyer who is God said by the business moguls. There is constantly a 'first mover advantage' in an up and coming division. In India, that preferred position goes to "Wal-Mart and Metro". It has realized numerous adjustments in the purchasing propensities for individuals. It has made configurations, which give all things under one rooftop at low rates, or so it claims. In this venture, we will examine the impression of purchasers with respect to the achievement of Wal-Mart and Metro.

Significance of discount in retail part

Distributer might be characterized as the go between who work between the makers (from whom they buy products) and the retailers (to whom they sell merchandise). Distributer alludes to any individual or business firm offering products in moderately enormous amounts to purchasers (retailers) other than a definitive buyer.

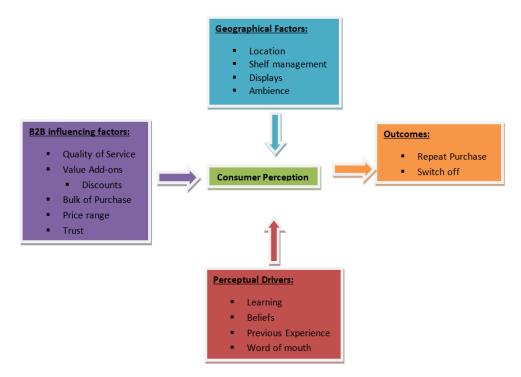
B2B (Business to Business):

The trading of administrations, data or potentially items from one business to other, rather than that is between a business and a shopper. The examination by James M. Barry and Russell Abratt (2007) states that there is an impact of trust building practices (social cooperation, open correspondences, client direction) and administration results (specialized, useful and financial quality) on trust arrangement. In another study,the creators ("kusuml.ailawadi, jie zhang, Aradhana Krishna, and Michal.w. kruger") direct a deliberate assessment of officeholder retailers' responses to a Wal-Mart section in their neighborhood markets. In one of the article

Research paper © 2012 IJFANS. All Rights Reserved, UGC CARE Listed (Group -1) Journal Volume 8, Issue 3, 2019 the writers (deepika jhamb, ravi kiran) said that the retail has been learn that portion of composed retail is expanding in India as purchasers are tolerating the new patterns of retailing. According to retailers' perspective, foundation, monetary development and changing The authors(katrijn gielens, linda m.van de gucht, jan-benedict e.m.steenkamp, marnik g.dekimpe) analyzed the impact of Wal-Mart's entrance into the United Kingdom on the presentation of European retailers. Drawing on the showcasing, technique, and money writing streams, they created theories with respect to why a few retailers are relied upon to be influenced uniquely in contrast to other people.

Return on resources.

Conceptual Framework of Wholesale Market



B2B impacting factors:

The components that are affected by the purchaser discernment are, long haul relations, Quality of administration, Value additional items, Discounts, Advertisements, Bulk of procurement, Price or Economic, Availability of items, Trust.

Each buyer will have their own observations on the retail parts.

1. Nature of Service: To separate themselves from contenders, retailers need to give a superior help, yet in addition measure whether purchasers have a positive assessment of their administration. "The mystery of fruitful retailing is to give your clients what they need

Research paper © 2012 IJFANS. All Rights Reserved, UGC CARE Listed (Group -I) Journal Volume 8, Issue 3, 2019

2. Worth additional items: The improvement an organization gives its item or administration before offering the item to clients. Worth added is utilized to portray occurrences where a firm takes an item that might be viewed as a homogeneous item, with barely any distinctions (assuming any) from that of a contender, and furnishes potential clients with an element or extra that gives it a more prominent feeling of significant worth.

3. Limits: Discounts are a particular sort of showcasing advancement in which you welcome customers to get a good deal on explicit items or item gatherings. Limits are a huge piece of your web based promoting technique. You can utilize limits to present new items, hold existing clients, or drive income development.

4. Main part of procurement: Bulk obtaining is a methods for item acquisition that includes enormous requests of a similar thing. Mass acquiring is well known for organizations and among corporate players, however can likewise be productive for people.

5. Commercials: Advertising is broad communications content proposed to convince crowds of peruses, watchers or audience members to make a move on items, administrations and thoughts.

6. Cost: when all is said in done terms cost is a segment of a trade or exchange that happens between two gatherings and alludes to what must be surrendered by one gathering (i.e., purchaser) so as to acquire something offered by another gathering (i.e., merchant).

7. Accessibility of Products: Availability is turning into an undeniably significant issue for shoppers looking for advantageous basic food item arrangements.

8. Trust: Guarantees are an extraordinary method to expand the degrees of trust among you and your clients, and give yourself an upper hand**Geological elements:**

Results: Shopper observation will bring about two kinds dependent on his positive and negative. The two results are rehash buy and switch off.

1. Rehash buy: Observation is the primary concern that impact on buy. In the event that shopper feels positive, at that point buy will be tedious. Shopper will consistently make the buys.

2. Switch off: For a poor discernment, buyer of a business movements to another business. This will occur in any sort of organizations and the principle reason is poor correspondence so dodge this sort of miss understandings.

3. Targets of the Study:

1 To examination the buyer discernment in B2B condition.

Research paper © 2012 IJFANS. All Rights Reserved, UGC CARE Listed (Group -I) Journal Volume 8, Issue 3, 2019

- 2. To examination the purchaser merchant relationship for fulfilment.
- 3. To investigation purchasers repurchase expectations.

4. Extent of Study: The Inferences from the investigation depend on the reactions given by the shoppers in a particular territory. This investigation will be useful in getting a knowledge into the impression of Consumers on Advertisements.

5. Research Methodology

5.1 Research structure ;The examination depends on both essential information and auxiliary information. The essential information was gathered different Best Price and Metro outlets in our state through organized survey for which tests of 110 respondents were chosen for this investigation. The gathered examples utilizing advantageous examining technique was approved and took it for additional investigation. Optional information is likewise been gathered from database destinations and articles. The gathered information were dissected with the reasonable instruments like Chi – Square apparatuses with the accompanying suspicions were made on the beginning of the undertaking.

5.2 Area of the investigation ;The respondents are haphazardly chosen for this examination.

5.3 Research approach ;Client Survey and polls technique

Overview technique is utilized for gathering information from customers of different products at B2B outlets. We mentioned all respondents to fill in the poll, without anyone else's input in the wake of clarifying the different angles referenced in it. It contained both open and shut finished inquiries in an organized configuration extremely straightforward on the main look.

5.4 Sampling Technique :A helpful example (non – likelihood inspecting technique) for 110 purchasers was shared up for the present investigation where respondent of the examination was solicitation to finish the survey on intentional premise.

5.5 Sample Size : The Size of the example taken in this investigation is 110.

5.6 Data Usage: For investigation and understanding, just essential information is utilized. Anyway for end and suggestions both essential and the auxiliary information alongside the verbal information and data despite the fact that acquired from respondents, however they are outside the parameters of survey were likewise included.

5.7 Research Instrument: The information is gathered by very much created, organized five point Likert Scale. The entirety of the polls were appropriated among the respondents in the characterized zones. The information is gathered in a time of 25 days and the reactions were

Research paper © 2012 IJFANS. All Rights Reserved, UGC CARE Listed (Group -I) Journal Volume 8, Issue 3, 2019 dissected utilizing the Statistical Package for Social Science (SPSS) rendition 16.0 for examination and assessment.

5.8 Tools: Frequencies and cross organization have been determined for the reactions of the respondents. Chi – Square test investigation was led on the information got utilizing the poll.

6. Analysis and Interpretation

	Male	Female			
SEX	72	28			
105	<25	26-40	41-60	>60	
AGE	26	44	19	11	
5DUOLTION	SCHOOL	DIPLOMA	GRADUATION	PG	
EDUCATION	43	25	15	18	
1100015	<10,000	10,000-20,000	20,000-30,000	>30000	
INCOME	38	29	15	18	
	Below 1500	1501-5000	>5000		
AVG MONTHLY PURCHASE	43	34	24		
FACTOR INFLUENCING SELECTION OF B2B	DISTANCE	PRICING	PRODUCT QUALITY	CHECKOUTTIME	WORD OF MOUTH
STORE	20	23	26	2	29
	BUYING	PLEASURE	ENQUIRY	ACCOMPANY	OTHER
PURPOSE OF VISIT	67	з	25	1	5

Table 6.1 General Profile of the Respondents

Interpretation:

From Table 6.1, we infer that 72% of the total respondents are male and 28% are female. On further classification according to age group, we find that of all the respondents 26% are less than years old, 44% are of the age group 26-40, 19% of the age group 41-60,11% are above 60 years. From the responses collected DISTANCE(20%),PRICING(23%),PRODUCT QUALITY(26%),WORD OF MOUTH(29%) are the major factors influencing the selection of B2B store. Most of the respondents told that the purpose of visiting the B2B store is BUYING (67%) and also ENQUIRY (25%).Majority of the Wholesalers (57%) end with an average monthly purchase of more than 1500 Rupees.

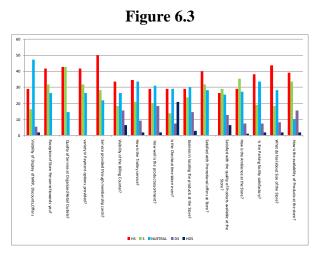
PARAMETER	HS	S	NUETRAL	DS	HDS
Visibility of Display of MRP, Discounts, Offers	29	16	47	5	2
Reception of Store Personnel towards you?	42	32	26	0	0
Quality of Service at Organized Retail Outlets?	43	43	15	0	0
variety in Payment options provided?	42	32	26	0	0
Service provided through membership cards?	50	28	22	0	0
Visibility of the Billing Counter?	34	18	26	15	6
How is the Trolley service?	35	21	34	9	2
How well is the product assortment?	29	20	31	18	2
Is the Checkout time taken even?	29	14	29	7	21
Easiness in locating the products at the Store?	29	24	30	15	3
Satisfied with Promotional offers at Store?	40	32	28	0	0
Satisfied with the quality of Products available at the Store?	26	29	25	13	6
How is the Ambience at the Store?	29	35	27	7	1
Is the Parking facility satisfactory?	38	19	34	7	2
What do feel about Size of the Store?	44	18	28	8	2
How is the availability of Products at the store?	39	34	10	15	2

Table 6.2 Res	nondents	views	about	R2R	Wholesalers
I abic 0.4 Kcs	ponucitio	VIC W 3	avout	$D_{4}D$	vv noresarer s

Research paper © 2012 IJFANS. All Rights Reserved, UGC CARE Listed (Group -I) Journal Volume 8, Issue 3, 2019

Interpretation:

Majority of the Wholesalers (74%) are satisfied with the Reception of Store Personnel towards Customers. Also most of them (86%) are having a good impression about the Quality of Service at Organized B2B Retail Outlets. They are satisfied with the variety in Payment options provided (74%), Service provided through membership cards (78%), product assortment (49%), Promotional offers at Store (72%), quality of Products available at the Store (55%). Some of the Wholesalers (28%) are not satisfied with the Billing Checkout time (28%), Product Assortment (20%), Visibility of the Billing Counter (21%), availability of Products at the store7%) etc.



6.4 Chi-Square Test

6.4.1. Is There a Relation between INCOME and MONTHLY PURCHASE OF THE RESPONDENT?

Case Processing Summary									
	Cases								
	Va	lid	Missing		Total				
	N	Percent	N	Percent	N	Percent			
INCOME * AVGMONTHLYPURCHASE	110	100.00%	0	0.00%	110	100.00%			

	INCOME * AV	G MONTHLY	PURCHASE	Crosstabulatio	on		
Count							
		AVGN	AVGMONTHLYPURCHASE				
		1	2	3	Total		
INCOME		1 19	17	6	42		
		2 16	8	8	32		
		3 5	6	5	16		
		4 7	5	8	20		
Total		47	36	27	110		

Research paper

© 2012 IJFANS. All Rights Reserved, UGC CARE Listed (Group -I) Journal Volume 8, Issue 3, 2019

CHI-SQUARE:

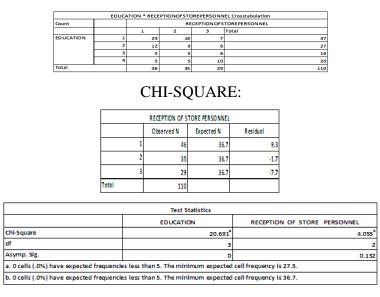
AVG MONTHLY PURCHASE										
		Observed N	Expected N	Residual						
	1	47	36.7	10.3						
	2	36	36.7	-0.7						
	3	27	36.7	-9.7						
Total		110								

Test Statistics								
	INCOME	AVG MONTHLY PURCHASE						
Chi-Square	15.236		5.473 ^b					
df	3		2					
Asymp. Sig.	0.002		0.065					
a. 0 cells (.0%) have expected frequencies	a. 0 cells (.0%) have expected frequencies less than 5. The minimum expected cell frequency is 27.5.							
b. 0 cells (.0%) have expected frequencies	b. 0 cells (.0%) have expected frequencies less than 5. The minimum expected cell frequency is 36.7.							

From the above SPSS calculation we infer that there is a significant relation between

INCOME and MONTHLY PURCHASE OF THE RESPONDENT.

6.4.2. Is There a Relation between EDUCATION OF THE RESPONDENT and RECEPTION OF THE STORE PERSONNEL?



From the above SPSS calculation we infer that there is a significant relation between EDUCATION OF THE RESPONDENT and RECEPTION OF THE STORE PERSONNEL.

Research paper

© 2012 IJFANS. All Rights Reserved, UGC CARE Listed (Group -I) Journal Volume 8, Issue 3, 2019

6.4.3. Is There a Relation between LOYAL MEMBERSHIP CARD HOLDERS and SATISFACTION TOWARDS PROMOTIONAL OFFERS?

MEM	BERSHIP CARDS * PR	OMOTIONAL C	OFFERS Crosst	abulation		
Count						
		PRON	PROMOTIONAL OFFERS			
		1	2	з	Total	
MEMBERSHIP CARDS	1	27	18	10	5	
	2	12	12	7	3	
	3	5	5	14	2	
Total		44	35	31	11	

PRO]						
	Observed N	Expected N	Residual	MEMBERSHIP CARDS Observed N Expected N Re			Residual
1	44	36.7	7.3	1	55	36.7	18.3
2	35	36.7	-1.7	2	31	36.7	-5.7
3	31	36.7	-5.7	3	24	36.7	-12.7
Total	110			Total	110		

CHI-SQUARE:

Test Statistics							
	MEMBERSHIP CARDS	PROMOTIONAL OFFERS					
Chi-Square	14.418°		2.418°				
df	2		2				
Asymp. Sig.	0.001		0.298				
a. 0 cells (.0%) have expected frequencies less than 5. The minimum expected cell frequency is 36.7.							

From the above SPSS calculation we infer that there is a significant relation between

LOYAL MEMBERSHIP CARD HOLDERS and SATISFACTION TOWARDS PROMOTIONAL OFFERS.

6.4.4. Is There a Relation between AVERAGE MONTHLY PURCHASE AMOUNT and VARIETY IN PAYMENT OPTIONS PROVIDED?

MONTHLY PURCHASE * PAYMENT OPTIONS Crosstabulation										
Count										
		PAY	PAYMENT OPTIONS							
		1	2	з	Total					
MONTHLY PURCHASE	1	19	18	10	47					
	2	22	9	5	36					
	ы	5	8	14	27					
Total		46	35	29	110					

CHI-SQUARE:

	MONTHLY PL	JRCHASE		PAYMENT OPTIONS			
	Observed N	Expected N	Residual		Observed N	Expected N	Residual
1	47	36.7	10.3	1	46	36.7	9.3
2	36	36.7	-0.7	2	35	36.7	-1.7
3	27	36.7	-9.7	3	29	36.7	-7.7
Total	110			Total	110		

Research paper

er © 2012 IJFANS. All Rights Reserved, UGC CARE Listed (Group -I) Journal Volume 8, Issue 3, 2019

Test Statistics		
	MONTHLY PURCHASE	PAYMENT OPTIONS
Chi-Square	5.473 [°]	4.055°
df	2	2
Asymp. Sig.	0.065	0.132
a. 0 cells (.0%) have expected frequencies less than 5. The minimum expected cell frequency is 36.7.		

From the above SPSS calculation we infer that there is a significant relation between AVERAGE MONTHLY PURCHASE AMOUNT and VARIETY IN PAYMENT OPTIONS PROVIDED.

7.Discoveries

Numerous little stationary retailers are pulled in to B2B wholesalers on account of the cost and accessibility of different items and are happy with the limited time offers at the stores. Out of 110 respondents most extreme individuals are concur about the nature of items that the B2B stores are giving. The vast majority of respondents are happy with the valuing and concurred with Display of items and brands in the shopping center. Respondents can't state about the Warranty of items and brands given by the stores. Clients are demonstrating their enthusiasm because of the WORD OF MOUTH about the retail location. Clients have in general fulfillment about the discernment towards the discount shopping centers.

shop is far away from the city.

8. Conclusion

Retailing in India is a crucial industry with substantial employment opportunities and rapid growth. The sector sees contributions from global giants like Wal-Mart and Metro, as well as domestic players such as Reliance and Aditya Birla Group. Organized retailing is gaining prominence, promising future improvements. Mega-retailers like "Best Price" (e.g., Wal-Mart) bring potential benefits to local communities, offering job opportunities, cost-effective supplies, and contributing to increased GDP. Major players like Wal-Mart positively influence B2B business trends, exemplified by the expansion of Best Price and Metro in various Indian cities. This article delves into perceptions, buyer-seller relationships, and repurchase intentions in wholesale malls, highlighting retailers' positive awareness of Best Price and Metro. Retailers prefer these establishments due to factors like cost-effectiveness, bulk product availability, and brand familiarity

© 2012 IJFANS. All Rights Reserved, UGC CARE Listed (Group -I) Journal Volume 8, Issue 3, 2019

References:

Research paper

- Barry Berman Joel & R Evans, Retailing Management-A Strategic Approach, Pearson Education, 2009.
- 2. Sinha, P.K and Uniyal D.P, Managing Retail, 2/e, Oxford University Press, 2007
- 3. Sunil Chopra and Peter Meindl: Supply chain Management: Strategy, Planning and Operation, Third release, Pearson Education, New Delhi 2009.
- Narayan Rangaraj, G Raghuram and Srinivasan, Supply Chain Management for Competitive Advantage Concepts and cases, TMH, 2009
- Anderson, J.C. (1995), "Connections in business markets: trade scenes, esteem creation, and their observational evaluation", Journal of Academy of Marketing Science, Vol. 23 No. 4, pp. 346-50.
- Anderson, J.C. what's more, Narus, J.A. (1990), "A model of merchant firm and producer firm working organizations", Journal of Marketing, Vol. 54, January, pp. 42-58.
- 7. Bejou, D., Ennew, C.T. what's more, Palmer, W. (1998), "Trust, morals and relationship fulfillment", The International Journal of Bank Marketing, Vol. 10 No. 3, p. 170.
- Christy, R., Oliver, G., and Penn, J. (1996). Relationship advertising in buyer markets. Diary of Marketing Management, 12, 175–187.
- Furrer, O., Ching Liu, B.S. what's more, Sudharshan, D. (2000), "The connections among culture and administration quality observations", Journal of Service Research, Vol. 2 No. 4, pp. 355-71.
- Ganesan, S. (1994, April). Determinants of long haul direction in purchaser vender connections. Diary of Marketing, 58, 1–19.
- 11. Judy A. Siguaw, Sheryl E. Kimes, Jule B. Gassenheimer (2003),B2B deals power efficiency: utilizations of income the board procedures to deals the board, Industrial Marketing Management 32,539–551
- 12. Lakisha L. Simmons, Chris B. Simmons, Anthony P. Ammeter&Kaushik Ghosh,Understanding the Benefits of Social Exchange in B2b Communities Issues in Information Systems, Volume XI, No. 1, 2010, 134-141..
- Luis Filipe Lages, Andrew Lancastre, Carmen Lages(2008), The B2B-RELPERF scale and scorecard: Bringing relationship showcasing hypothesis into business-to-business practice, Industrial Marketing Management 37, 686–697.

Research paper © 2012 IJFANS. All Rights Reserved, UGC CARE Listed (Group -I) Journal Volume 8, Issue 3, 2019

- Patricia M. Doney, James M. Barry and Russell Abratt (2007), Trust determinants and results in worldwide B2B administrations, European Journal of Marketing, Vol. 41 No. 9/10, pp. 1096-1116.
- Sheena Leek, George Christodoulides, A writing audit and future plan for B2B marking: Challenges of marking in a B2B setting (2011), Industrial Marketing Management 40, 830–837.