ISSN PRINT 2319 1775 Online 2320 7876

Research paper

© 2012 IJFANS. All Rights Reserved, UGC CARE Listed (Group -I) Journal Volume 11, Iss 12, 2022

Excess molar volumes & viscosity deviations of liquid mixtures of N, N, Dimethylaniline & N, N Diethylaniline in methanol and ethanol.

Dr. Ansari Farzana W

Assistant Professor

J.A.T. Arts, Science and Commerce College(For Women), Malegaon, India

Aim:

Excess molar volumes & viscosity deviations of liquid mixtures of N,N,Dimethylaniline & N, N Diethylaniline in methanol and ethanol.

Abstract:

The values of density & viscosity for the binary liquid mixtures of N, N dimethylaniline & N, N diethylaniline alkanols (methanol & ethanol) have been measured over entire range of composition at T = 298k to 313k.

Using these excess molar volumes (V^E) & deviations in viscosity have been correlated with Redlich - Kister type polynomial equation to derive the binary coefficients & standard deviation.

Introduction:

Experimental viscosities provide information on the structures of liquids & are required in the design processes which involve mass transfer, fluidflow etc. The thermodynamic properties of the solvents such as density (\mathfrak{R}) and viscosity (\mathfrak{n}) , which are two important physical

properties of solvent systems and are often used to explain the medium effects of solvent on transport phenomenon. These properties are functionally dependent on temp.andat least for binary mixtures, on the component of solvent systems. The change in these properties with mole fraction often provides more detailed evidence about the structural character of the system themselves.

Alcohols are strongly self-associated molecules through hydrogen bonding and for a binary solutions rich in alcohols, three dimensional network of hydrogen bond is believed to be present, substituted anilines also exist as associated structure in liquid state. Alcohol is proton donating & aniline is proton accepting molecules. The molecules N,N Dimethylaniline (DMA) & N, N Dimethylaniline (DEA) has many Industrial applications, of which, DMA is a key precursor to commercially important triarylmethane dyes have specific associations with alcohols & they have interesting solvent properties, thus upon mixing these anilines with alcohols of varying chain lengths 8 branching interesting properties due to specific interaction arising from the charge transfer. Dipole-dipole, donor-acceptor & hydrogen bond formation forces may be observed. In view of this we report here in the density and viscosity data for the Fourth binary systems formed by methanol & ethanol with DMA & DEA at atmospheric pressure over the entire composition range at temp.

T = 298K to 313k. These results have been used to calculate excessvolumes x deviations in viscosity.



© 2012 IJFANS. All Rights Reserved, UGC CARE Listed (Group -I) Journal Volume 11, Iss 12, 2022

Experimental:

N, N Dimethyl aniline (99.5% pure) and N, N Diethyl aniline (99.5% pure) procured from S.D. Fine chemical Ltd. India were used after single distillation of Methanol (99.5% pure) and Ethanol (99% pure) were purchased from S.D.Fine chemical Ltd. India. These samples were used after single distillation. The purities of solvents were further ascertained by GLC and comparing their densities and viscosities at T=298k, which agreed reasonably with corresponding to reported values (Table 1).

Table - 1:
Comparison of Experimental densities (9 /g cm⁻³) and viscosities (η/mpa.S) of pure liquids at different temperature with literature data.

Component	९ (g cm ⁻³)	९ (g cm ⁻³)		
	Expt.	Lit.	Expt.	Lit.
		298k		
N,N DMA	0.9523	0.9522	1.288	1.282
N,N DEA	0.9302	0.9307	1.935	1.933
Methanol	0.7866	0.7866	0.5510	0.5510
Ethanol	0.7849	0.7849	1.082	1.082

Binary mixtures were prepared by mass in air-tight glass bottles. The mass measurements were performed on a Dhona 160 D (India) singlepan analytical balance, with a precision of 0.01 mg. The required properties were measured within a day of preparing the mixture. The possible error in mple fraction is estimated to be less than $\pm 1 \times 10^{-4}$.

Densities of pure liquids & their mixtures were determined by using 15cm^3 bicapillary pycnometer as reported earlier. The pycnometer was calibrated using conductivity water with 0.99795cm^{-3} as its density at 298.15k. The uncertainty in density & excess molar volume values is found to be $\pm 0.00005\text{gcm}^{-3}$ & ± 0.001 cm³ mol⁻¹ respectively.

Ubbelonde viscometer having a capacity of about 15ml was used to measure the flow times of pure liquids & liquid mixtures. The dynamic viscosities were measured using this viscometer with an electronic stopwatch with readability of ± 0.015 s for flow time measurement was repeated number of times (usually 5-6 times).

The different readings did not deviate from the mean by more than 0.2s and the results were arranged since all flow times were greater than 200s and capillary radius (0.5mm) was far less than its length (50 to 60mm), the kinetic energy & end corrections, respectively, were found to be negligible. Viscosity value (η) of pure liquids and mixtures were calculated using the relation:



ISSN PRINT 2319 1775 Online 2320 7876

Research paper

© 2012 IJFANS. All Rights Reserved, UGC CARE Listed (Group -I) Journal Volume 11, Iss 12, 2022

$$\eta = (a \ t \qquad) \ \cdot \qquad \qquad \cdots$$

Where 'a' and 'b' represent the characteristics constants of the viscometer, 9 is the density and t the flow time. The uncertainty in

viscosity and viscosity deviation values was found to be \pm 0.001mpa.S and \pm 0.005 mpa.S respectively.

Table-2:

The values of excess molar volumes (V^E /cm³ mol¹¹) & deviations in viscosity ($\Delta\eta/g$ cm¹S¹¹) for the binary liquid mixtures of N, N Dimethylaniline (1) with alkanols (2) at different temperatures.

N, N Dimethylaniline (1)) + methanol (2)
------------------------	----	----------------	---	---

\mathbf{x}^1	V^{E} / cm^{3} 1	nol ⁻¹			$\Delta \eta / g \text{ cm}^{-1} \text{ S}^{-1}$				
	298k	303k	308k	313k	298k	303k	308k	313k	
0.0000	0.0000	0.0000	0.0000	0.0000	0.55100	0.52300	0.49900	0.44800	
0.1017	-0.1522	-0.1276	-0.0898	-0.0586	0.63250	0.59410	0.56360	0.50960	
0.2026	-0.2418	-0.1970	-0.1597	-0.1242	0.71210	0.66510	0.62840	0.57110	
0.3014	-0.2852	-0.2494	-0.2152	-0.1764	0.78910	0.73310	0.69170	0.63160	
0.4047	-0.3055	-0.2726	-0.2435	-0.2106	0.86690	0.80230	0.75590	0.69336	
0.5047	-0.3138	-0.2853	-0.2553	-0.2221	0.94110	0.86830	0.81710	0.75260	
0.6073	-0.3034	-0.2704	-0.2405	-0.2079	1.01600	0.93440	0.87760	0.81050	
0.7041	-0.2768	-0.2392	-0.2115	-0.1815	1.08500	0.99510	0.93350	0.86307	
0.8053	-0.2345	-0.1919	-0.1673	-0.1292	1.15600	1.05700	0.99020	0.91880	
0.9016	-0.1493	-0.1267	-0.0944	-0.0609	1.22100	1.11400	1.04300	0.97130	
1.0000	0.0000	0.0000	0.0000	0.0000	1.28800	1.17400	1.09900	1.02600	

N, N Dimethylaniline (1) + Ethanol (2)

0.0000	0.0000	0.0000	0.0000	0.0000	0.0000	0.0000	0.0000	0.0000
0.0511	-0.1098	-0.0764	-0.0600	-0.0358	0.0135	0.0091	0.0050	0.0026
0.1125	-0.2048	-0.1677	-0.1330	-0.0988	0.0078	0.0023	-0.0018	-0.0055
0.2329	-0.3135	-0.2738	-0.2234	-0.1747	0.0020	-0.0048	-0.0089	-0.0129
0.3536	-0.3796	-0.3441	-0.3039	-0.2576	-0.0038	-0.0099	-0.0131	-0.0164
0.4772	-0.3913	-0.3589	-0.3200	-0.2760	-0.0053	-0.0115	-0.0143	-0.0169
0.5973	-0.3676	-0.3265	-0.2787	-0.2378	-0.0041	-0.0095	-0.0131	-0.0151
0.7179	-0.2989	-0.2586	-0.2130	-0.1641	0.0021	-0.0056	-0.0089	-0.0125
0.8385	-0.2041	-0.1642	-0.3143	-0.0899	0.0083	0.0013	-0.0037	-0.0075
0.9590	-0.1096	-0.0698	-0.0454	-0.0337	0.0134	0.0092	0.0044	0.0022
1.0000	0.0000	0.0000	0.0000	0.0000	0.0000	0.0000	0.0000	0.0000

7649

ISSN PRINT 2319 1775 Online 2320 7876

Research paper © 2012 IJFANS. All Rights Reserved, UGC CARE Listed (Group -I) Journal Volume 11, Iss 12, 2022

Table: 3 — The Value of excess molar volumes (V^E/cm³ mol⁻¹)& deviations in viscosity ((Δη / g cm⁻¹S⁻¹) for the binary liquid mixtures of N, N Dimethyl aniline (1) with alkanols (2) at different temperatures.

\mathbf{x}^{1}	V^{E} / cm^{3} 1	nol ⁻¹			$\Delta \eta / g \text{ cm}^{-1} \text{ S}^{-1}$					
	298k	303k	308k	313k	298k	303k	308k	313k		
N, N Diethylaniline (1) + methanol (2)										
0.0000	0.0000	0.0000	0.0000	0.0000	0.0000	0.0000	0.0000	0.0000		
0.1004	-0.6016	-0.4852	-0.3622	-0.2880	0.0101	-0.0029	-0.0071	-0.0200		
0.2006	-0.7645	-0.6472	-0.5028	-0.3933	0.0499	0.0369	-0.0249	0.0061		
0.3007	-0.8280	-0.6823	-0.5428	-0.4090	0.0753	0.0600	0.0500	0.0320		
0.4008	-0.7682	-0.5920	-0.4250	-0.2747	0.0873	0.0789	0.0701	0.0550		
0.5002	-0.4811	-0.2937	-0.0736	-0.1515	0.0912	0.0857	0.0777	0.0683		
0.6004	0.0946	0.3299	0.4985	0.7352	0.0870	0.0787	0.0691	0.0546		
0.7007	0.6374	0.8116	0.9641	0.1485	0.0737	0.0596	0.0494	0.0299		
0.8005	0.8437	0.9646	1.0895	0.2637	0.0492	0.0360	0.0253	0.0046		
0.9004	0.6086	0.7571	0.9093	0.9980	0.0094	-0.0017	-0.0070	-0.0189		
1.0000	0.0000	0.0000	0.0000	0.0000	0.0000	0.0000	0.0000	0.0000		

N, N Die	thylaniline	(1) + Etha	nol (2)					
0.0000	0.0000	0.0000	0.0000	0.0000	0.0000	0.0000	0.0000	0.0000
0.1025	-0.1616	-0.1042	-0.0708	-0.0440	0.0032	-0.0081	-0.0150	-0.0199
0.2043	-0.2676	-0.2210	-0.1570	-0.0948	0.0302	0.0213	-0.0116	0.0020
0.3058	-0.2766	-0.2304	-0.1723	-0.1079	0.0547	0.0458	0.0317	0.0221
0.4073	-0.1732	-0.1260	-0.0761	-0.0314	0.0664	0.0615	0.0519	0.0397
0.5088	-0.0563	-0.0076	0.0555	0.1153	0.0720	0.0661	0.0601	0.0534
0.6097	0.0947	0.1725	0.2357	0.3273	0.0661	0.0601	0.0497	0.0403
0.7099	0.3011	0.3690	0.4601	0.5435	0.0538	0.0436	0.0308	0.0197
0.8098	0.5233	0.5951	0.6690	0.7421	0.0269	0.0204	0.0090	0.0003
0.9095	0.3922	0.4478	0.5137	0.6046	-0.0020	-0.0047	-0.0135	-0.0191
1.0000	0.0000	0.0000	0.0000	0.0000	0.0000	0.0000	0.0000	0.0000

In all of the property measurements, the temp. was controlled with in ±0.01k using a constant temp. bath (INSREF model IRI-0166, India).

Result & Discussion:

The values of density and viscosity of binary mixtures of DMA & DEA with Ethanol, and methanol at T = 298k to 313k along with the mole fraction are given in the Table 2 & 3. The excess molar volumes (V^E) have been evaluated from density using,

$$V^{E} = V_{m} - (X_{1}V_{2} + X_{2}V_{2}) - - - - 2$$

$$V_m = (X_1M_1 + X_2M_2) / 9_m - 3$$



ISSN PRINT 2319 1775 Online 2320 7876

Research paper

© 2012 IJFANS. All Rights Reserved, UGC CARE Listed (Group -I) Journal Volume 11, Iss 12, 2022

Where V_m and \mathfrak{q}_m are the molar volume and density of the mixture, X_1 , V_1 , M_1 , and X_2 , V_2 , M_2 are the mole fraction, molar volume and molecular weight of pure components 1 and 2 respectively. The deviation in viscosity is calculated using the relation;

$$\Delta \eta = \eta_m - (X_1 \eta_1 + X_2 \eta_2) - 4$$

Where η_m , η_1 and η_2 are the pure viscosities of the liquid mixtures & of the pure components 1 and 2 respectively; $X_1 \& X_2$ are the mole fractions of the pure components, 1 & 2 in the liquid state.

The excess properties y^E are filled by the method of non-linear least squares to a Redlich - Kister type polynomial;

$$y^{E} = X_{1}X_{2}\Sigma \text{ Ai } (X_{1} - X_{2})^{i}$$
 5

In each cases, the optimum number of coefficients Ai was determined from examination of the variation of standard deviation (ð) as calculatedby;

E
$$(y^E obs - y^E Cal)^2$$
 1
 $\delta(y) = [\Sigma] \frac{n-m}{n-m}$

Wheren represents the number of experimental points and m is the number of coefficients used in fitting the data. The estimated values of Ai &ð for V^E & $\Delta\eta$ are given in the Tables 4 and 5. In all cases, the best fit was found by using fine adjustable fitting coefficients in equation (5).

Excess Molar volume (V^E):

The data included in Table 2 shows that excess molar volumes V^E are negative in the mixture of DMA with ethanol over a whole range of temp. The V^E values for the binary mixtures of DMA + methanol shows negative peaks over a whole range of temp.

The & data included in Table 3 Shows that excess molar volumes V^E are negative in lower mole fraction values for bothDEA + methanol & DEA + Ethanol binary systems, which further decreased at higher temp. that is positive V^E versus molar fraction, (X_1) of the binary liquid mixtures of DEA with methanol & ethanol is depicted in the fig. 2 .

The observed values of excess molar explained in terms of several effects, which may arbitrarily be divided into physical, chemical and geometrical contributions. Treszcanowicz et al 15 & Aminabhavi et al 16 suggested that the V^E is the resultant contribution from several opposing effects. The observed negative V^E values is of DMA + Methanol and

ISSN PRINT 2319 1775 Online 2320 7876

Research paper

© 2012 IJFANS. All Rights Reserved, UGC CARE Listed (Group -I) Journal Volume 11, Iss 12, 2022

ethanol due to specific interactions between constituent molecules occurthrough hydrogen bonding of the type.

Table -4: The binary coefficient (Ai) and Standard deviation (\eth) of N,NDimethyl aniline with alkanols at different temp.

Property	Temp(k)	A_0	A_1	A_2	A_3	A_4	A_5	(ð)				
N,N, Dimethyl aniline (1) +												
	Methanol (2)											
V ^E (cm ³ mol ⁻¹)	298	-1.2457	0.0367	-0.6305	-0.0836	-0.1066	0.0763	0.0028				
	303	-1.1380	0.0474	0.0007	-0.1047	-0.6678	0.0116	0.0033				
	308	-1.0125	0.0650	-0.0503	-0.5536	0.0486	0.5805	0.0026				
	313	-0.8824	-0.0247	0.0822	-0.1989	0.4050	0.2947	0.0026				
oη (g cm ⁻¹)	298	0.0725	-0.0069	0.0160	0.0408	-0.0377	-0.0616	0.0003				
	303	0.0662	0.0016	0.0092	-0.0024	-0.0550	-0.0120	0.0002				
	308	0.0604	0.0007	-0.0173	0.0171	-0.0308	-0.0359	0.0002				
	313	0.0509	-0.0023	-0.0518	0.0004	0.0246	-0.0034	0.0002				

		N,	N Dimeth	yl aniline	(1) + Ehar	ol(2)		
VE(cm ³ . mol-	298	-	0.1164	0.6845	1.3478	-2.1171	-2.1479	0.0107
1)		1.6025						
	303	-	0.1553	0.3498	1.1143	0.7484	1.7053	0.0070
		1.4306						
	308	-	0.2998	0.4753	0.0215	-0.4947	-0.3755	0.0080
		1.2534						
	313	-	0.2144	0.8305	0.6032	-0.5792	-1.1204	0.0103
		1.0823						
oη (g cm-3)	298	0.0944	0.3041	-2.2072	-3.1376	5.0086	5.7344	0.00327
	303	-	-0.0154	-0.1803	0.1525	0.5692	-0.1416	0.0037
		0.0325						
	308	-	-0.0093	-0.1497	0.1239	0.3993	-0.1405	0.0028
		0.0477						
	313	-	-0.0042	-0.1178	0.1135	0.3770	-0.1385	0.0027
		0.0575						

Table-5:The binary coefficients (Ai) and Standard deviation (ð) of N,NDiethyl aniline with alkanols at different temp.

Property	Temp(k)	A_0	A_1	A_2	A_3	A_4	A_5	(ð)			
N,N Diethyl aniline (1) + methanol (2)											
V ^E (cm ³ .mol ⁻¹)	298	-1.8614	9.3233	10.9354	-5.6624	-	8.5582	0.0141			
						13.9764					

ISSN PRINT 2319 1775 Online 2320 7876

Research paper

© 2012 IJFANS. All Rights Reserved, UGC CARE Listed (Group -I) Journal Volume 11, Iss 12, 202

	303	-0.9469	9.7748	8.1194	-6.5685	-6.7180	7.4828	0.0450
	308	-0.1514	10.0193	6.8736	-8.5439	-2.9770	10.4638	0.0337
	313	0.6731	10.6430	6.7695	-9.6080	-2.5869	10.8720	0.0214
oη (g cm ⁻¹)	298	0.3585	-0.0092	0.1557	0.0299	-0.8515	-0.0305	0.0017
	303	0.3293	0.0035	-0.0295	-0.0482	-0.8116	0.0901	0.0042
	308	0.2996	-0.0113	-0.2176	-0.0714	-0.5761	-0.0802	0.0031
	313	0.2546	-0.0046	-0.5369	-0.0381	-0.3035	0.0906	0.0040

VE(cm ³ . mol-	298	0.3467	2.3024	2.8855	7.7503	-0.0342	-7.9495	0.0271
1)								
	303	-	2.5265	3.0135	7.4918	0.7713	-8.0676	0.0266
		0.1178						
	308	0.1101	2.8164	3.7270	6.2038	0.4528	-6.1590	0.0216
	313	0.3702	3.3145	4.1247	3.4047	0.7469	-1.8952	0.0164
oη (g cm ⁻¹)	298	0.2819	0.0207	-0.0207	-0.1019	-0.7065	0.1752	0.0012
	303	0.2611	0.0009	-0.1739	0.0217	-0.5216	0.0580	0.0011
	308	0.2265	0.0123	-0.3114	-0.0382	-0.4374	0.0777	0.0036
	313	0.1752	0.0982	-0.0788	-0.9244	-0.8286	1.2274	0.0095

N-H....O & O-H....N while at intermediate concentration of DMA the dispersion forces prevail due to different sizes of DMA & methanol and ethanol molecules.

The variation of V^E with X_1 , of DEA + methanol and ethanol systems at all temp. yield a sigmoidal nature of graph (fig 2) .The V^E for the mixture of DEA with alkanols have negative values at concentration of DEA <0.6 mole fraction. In this region the added DEA molecules rupture the hydrogen bonds of aggregates of alkanols and form new hydrogen bond proton of the alkanols and unpaired electron pair of Nitrogen of DEA. However in the binary mixture with DEA concentration >0.6 mole fraction, the excess DEA molecules ruptures the hydrogen bonds of very few alkanols molecules & exert Steric hindrance in positive V^E values.

Viscosity Deviation $(o\eta)$:

The data included in The Table 2 & 3 show that on values for mixture DMA + ethanol are positive in lower and higher concentration ranges & negative in the intermediate concentration region (X_1 = 0.1125 to 0.8385). The plots of on versus X_1 shows the variation with temp. In fig. 3 & 4.

The on values for the mixture DEA + ethanol& DEA + methanol are mostly positive. The positive on values are attributed to strong intermolecular interactions. However, there is general decrease in viscosity deviation with increasing temp.

The correlation between the sign of $on\&V^E$ has been observed for a number of binary solvent systems, on being negative whereas V^E is positive or vice versa. The observed data of V^E and on do not go by the general rule. For such systems, Rastogi et al 18, suggested



© 2012 IJFANS. All Rights Reserved, UGC CARE Listed (Group -I) Journal Volume 11, Iss 12, 202

that the observed excessproperty is a combination of an interaction & non interaction part. Thus we can safely say,

$$Y^{E}$$
 (observed) = Y^{E} (interaction) + Y^{E} (size effect)

Where Y^E refers to the excess of deviation in the property. The non- interaction part in the form of the size effect can be comparable to the interaction part. Based on this theory, the observed incongruity may be accredited to the size effect. The molecular interactions between the binary solvent systems appear to be dominating by physical forces.

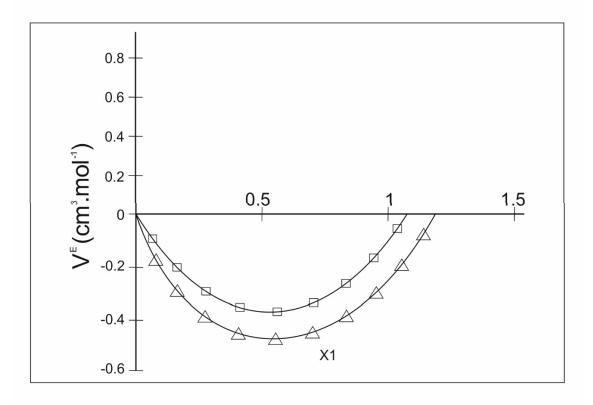


Fig 1: Variation of excess molar volume V^E versus mole function (X_1) of the binary mixtures of (Δ) DMA + methanol and (\Box) DMA + ethanol attemp 303k.

© 2012 IJFANS. All Rights Reserved, UGC CARE Listed (Group -I) Journal Volume 11, Iss 12, 202

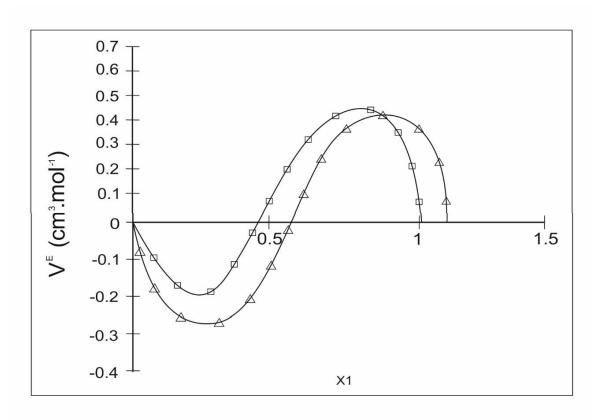


Fig 2: Variation of excess molar volume V^E versus mole fraction (X_1) of the binary mixtures of (Δ) DEA + methanol and (\Box) DEA + ethanol at temp 303k.

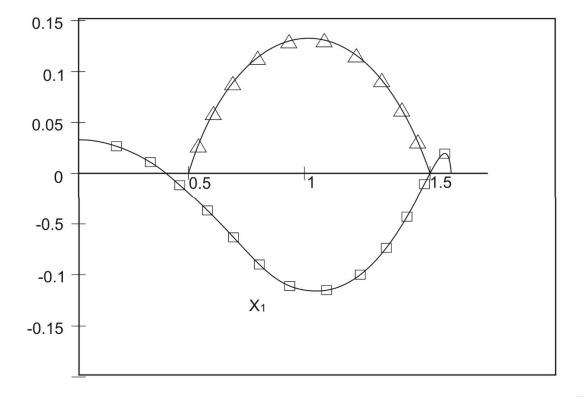


Fig 3: Variation of excess molar volume of $\Delta(DMA)$ + methanol & $\Box(DMA)$ + ethanol at temp 303k.



ISSN PRINT 2319 1775 Online 2320 7876

Research paper

© 2012 IJFANS. All Rights Reserved, UGC CARE Listed (Group -I) Journal Volume 11, Iss 12, 202.

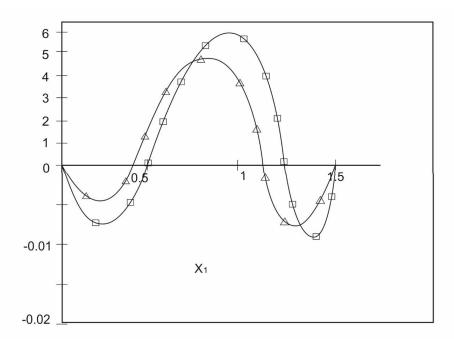


Fig 4: Variation of excess molar volume ?n versus mole fraction (x1) of the binary mixtures of $\Delta(DEA)$ + methanol and $\Box(DEA)$ + ethanol attemp 303k.

References:

- 1. Marcus Y. "Introductin to liquid state chemistry", Willey.New York,1977.
- 2. Rice S.A. and Gray P. "The Statistical Mechanics of Simple Liquids".Interscience, New York, 1965.
- **3.** Glasstone S., Lardler K J. and Eyring H, "The Theory of RateProcesses," McGraw Hill, New York, 1942 Chapter 9.
- 4. Rosevare W. E., Powell R. E. and Eyring H,J Appl. Phys, 12(1941)669.
- 5. Krishna M.R. Vand Laddha G.S., IndEngChem, Fundam,7 (1968)324.
- **6**. Doolittle A.K. J Appl. Phys., 22 (1951) 1471.
- 7. Williams M.L., Landel R.F. and Ferry J D., J. Am ChemSoc, 77(1955)3701.
- **8**. Cohen M.H. and Turnbull D., J. Chem, Phys, 31 (1959) 1164.
- 9. Macedo PB. and Litovitz TA., J. Chem, Phys, 42 (1965) 245.
- **10**. Flory PJ.,Orwall R.A. and Vrij A., J. Am. Chem., Soc, 86 (1964)3507, 3515.
- 11. Flory PJ, Orwall RA. and Vrij A. JAm. Chem, Soc. 87 (1965) 1833.
- 12. Abe A. and Flory P.J., J. Am. Chem, Soc. 87 (1965) 1838.
- **13**. Prigogine 1, "The Molecular Theory of Solutions," North HollanPublishing Company, Amsterdam, (1957).
- 14. Powell R., Eyring H, Industrial Eng Chem., 33 (1941) 432.
- 15. Katti P.K. and Choudhari M.M., J Chem. Eng Data, 9 (1964) 443.
- **16**. Moore W.R., Styan G.E., Trans Faraday Soc, 52 (1956) 1556.
- 17. Hind R.K., Massengil D.R. and Ubbelhode A.R., Trans FaradaySoc., 56 (1960)

ISSN PRINT 2319 1775 Online 2320 7876

Research paper

© 2012 IJFANS. All Rights Reserved, UGC CARE Listed (Group -I) Journal Volume 11, Iss 12, 2022

328.

- **18**. Kendall J and Monoroe K.P., J. Am Chem Soc., 39 (1917) 1787.
- 19. Dolezalek F., Z Phys. Chem, 83 (1987).
- 20. Powell R.E., Rosevare W.E. and Erying H., Industrial EngChem 33(1944) 430.
- 21. Kottler F., J. Phys. Chem, 47 (1943) 277,48. (1944) 76.
- 22. Tamura M. and Kurata M., Bull Chem., Soc., Japan, 25 (1952) 32.
- 23. Grunberg L. and Nissan A.H., Nature, 164 (1949) 799.
- **24**. Andrade E.N., Phil Mag, 17 (1934) 698.25. Frankel Y.I., Z Phys, 35 (1926) 662. 26. Friend,

Z Phys, 31 (1935) 542.

- Mcleed, Z Phys, 19 (1923) 6.28.Ward, Z Phys, 33 (1937) 92.
- 29. McAllister R.A., AICHEJ, 6 (1960) 427.
- **30**. Auslander G.B., Chem., Eng. Data, 9 (1964) 610.
- **31**. Heric E.L., J Chem., Eng. Data, 11 (1966) 66.
- 32. Heric E.L., Brewer J.G., J. Chem., Eng. Data, 12(1967) 514.
- **33**. Frank F., Desnoyers J.E., In Water Sci. Review, F. Franks Ed, Cambridge University, Cambridge, 1 (1985) 171.
- **34**. Garg S.K., Banipal T.S. and Ahluwalia J.C., J. Chem., Eng.Data,38 (1990) 2106.
- **35**. Aminabhavi V.A, Aminabhavi T.M. and Balundgi R.H, Ind, Eng.Chem., Res., 29 (1990) 2106.
- **36**. Aminabhavi T.M., J. Chem., Educ., 60 (1983) 117.
- 37. Joshi S. Aminabhavi TM. and Shukla S.S, Can.J.Chem,68(1990)251.
- **38**. Aralguppi M.I., Aminabhavi T.M., Balundgi R.H. and Joshi S.S.,J.Phys. Chem., 95 (1991) 5299.
- **39**. Aminabhavi T.M. Joshi S.S., Balundgi R.H. and Shukla S.S,CanJ.Chem, 69 (1991) 1028.
- **40**. Rao M.V.P. and Naidu P.R., Indian J. Chem., 15A (1977) 239.
- 41. Rao M.V.P. and Naidu P.R., Indian J. Tech., 11 (1973) 242.
- **42**. Papaloannou D., Evangelou T. and Panayiotou C.J.Chem., Eng.Data, 36 (1991) 43.
- **43**. Teja A.S. and Rice P., Indian Eng. Chem., Fundum, 20 (1981) 77.
- 44. Crabtree A.M. and Brien J.E.O. J. Chem., Eng. Data, 36 (1991)140.
- 45. Rao L.R., Satyanarayan N. and Sundaram E. V., Indian J.Chem, 29A(1990) 174.
- 46. Papanstasious G.E. and Ziogas I, J. Chem., Eng. Data, 36 (1991)46.
- **47**. Petrosa G.C., Solas J.A., Davollio F. and Kartz M., AnAsoc. QuimArgent, 72 (1984) 541.
- **48.** Mato F. and Coca J., An Quim, 68 (197) 17.
- **49**. Femeglia M. and Lapasin R., J. Chem., Eng. Data, 33 (1988) 415.

